



F@拿TPRINTS

APRIL 2014







- TWO MORE WORLD RECORDS TO LAVINIA
 PETRIE IN HOBART
- ALL THE RESULTS FROM NATIONAL AND VICTORIAN T & F CHAMPIONSHIPS
- NEWS FLASH HEATHER CARR AND MARK DONAHOO BOTH WIN THEIR 3 K WALKS AT WORLD INDOORS IN BUDAPEST



Editorial

It will probably be another 7 years before the AMA Championships are held in Tasmania again, so those of you who didn't go this year missed out big time. Hobart is a beautiful destination and the TMA puts on a brilliant event.

They are blessed to have a lovely Venue, so central and picturesque. But more than that, they do it so well. Events on time, prompt medal presentations, very attractive medals, good food, a coffee van, free engraving, friendly people...the list goes on. So congratulations to all those involved. Well done.

We have also just had the Victorian Championships and although it seemed a little anti-climactic to have them the week after the Nationals, it was also an excellent event. Thanks to AV and our own members for their efforts in staging these.

Back to Tassie, and the star of the show again was Lavinia Petrie with *two* World Records. Both were previously her own, but she tells me she feels there may be *more in the tank* and she could lower them even more. But not right now. A rest is needed. Although....she is running at the 3k. *Read on*.

The next important thing on the calender is the VMA 3k Championship held on 13 April and followed by the AGM. You really should be attending this. How about going in the 3k run - doesn't matter where you finish - and then have a nice lunch and attend the meeting. And how about a few new candidates for the Committee. What about a few Women? There's no glass ceiling in this club!

Now, listen to me!! If you attend the Nationals, you can have a say on whether they are held at Easter, as they have been traditionally, or on an alternate weekend as they were this year. This year was an trial to see if holding them at another time would work. Next year reverts back to Easter, (in Sydney) but the AMA needs feedback as to what you want, long term. There is a form on P.23 to be returned to George White and an explanatory page from Russell Oakley on P22. Me, I prefer Easter, but who cares what I think?

I'm preparing a 12 page suppliment to go with this edition describing how I beat Andrew Jamieson in Tassie but I'm having trouble getting the life size photo printed.

A big thank you to Anita Welsh for letting me use some of her wonderful photos from Hobart. You can order your shots from her website.(see P.21)

You will see on P.12 that Mentone is holding the the Peter Colthup 5 Mile Handicap on April 30. Why not fill a car or two with some mates from your

Venue and get down there and have a good night.

Now, someone doing something really wonderful. Elizabeth Grover is volunteering in Bhutan. No, it's not a suburb near Broadmeadows. As I say below, it's a must read. Thanks, so much Elizabeth.

see you at the 3k run & AGM, Russ Dickenson

INDEX

	1
P.3-4	Masterpieces
P.5	VMA 3k Championship - Notice & Entry Form
P.6	Notice of Annual General Meeting
P.7	Nomination Form for AGM
P.8	Andy Salter Results
P.9	Lindsay Thomas Results
P.10	Gwen Davidson Hcp; Note from Lavinia
P.11	VMA 10k Track Champ - Entry Form
P.12	Peter Colthup 5 Mile Hcp - Notice
P.13-21	Results - AMA T&F Championships
P.22-23	Evaluation - AMA Championships
P.24-25	Elizabeth Grover in Bhutan - Must Read
P.26-47	Results - VMA T&F Championships
P.48-49	Results - VMA Outdoor Pentathlon
P.49	Results - VMA 5000m Walk
P.50-51	Clyde's New Record Report
P.52	On-line Membership or Renewal

NAG FILE

P.53-55 Venues & Officials

Athletes Moving into a I	New Age Group
JIM DAVY	into M85
COLIN BURNETT	into M75
RAY HARBERT LM	into M75
ANNE NICHOLLS	into W75
RONALD STOBAUS	into M75
HEATHER JOHNSTONE	into W70
KEITH MOODY	into M70
CYNTHIA ELLERY	into W65
GRAHAM FORD	into M65
GARNET RODDA	into M65
GERALD SOFIANOS	into M65
ROBERT WATT	into M65
COLIN WILLIAMS	into M65
GERARD O'DONNELL	into M60
ANNETTE PELGRIM	into W60
CARMEL DRENNAN	into W55
PETER GAUNT	into M55
WOLF HEIDEN	into M55
JAY WRIGHT	into M55
PHILIP VAN DUEREN	into M55
STUART KOLLMORGEN	into M45
MARC VELLIN	into M40



Masterpieces

Collingwood Venue Managers Peter Gaunt and Carmel Pardy have stepped down from their roles as joint managers. They have done the job for two years and their efforts have been much appreciated

A Committee of Management has been elected which comprises of Rod Bayley, Helen Brown, Malcolm Brown, Heather Johnstone, Bernie Leddin, Keith Lodge and John Pocock.

The nominated VMA representatives are Helen Brown, Heather Johnstone and John Pocock.
The new Committee are slowly learning the ropes and gaining increasing admiration for all the past managers of Collingwood and our VMA committee for the amount of care, time and dedication they clearly have put in to maintain the smooth running of the club.

At Knox, Tracey Carpenter has been appointed Assistant Venue Manager to Lavinia Petrie.

Karen Archer has returned as Joint Manager at Croydon Venue with Pam Tindal while Ken Walters stands down temporarily.

VALE - RUTH FRITH

The oldest member of an AMA club and mother of Helen Searle passed away recently aged 104. In the twelve months to September 2009 Ruth set six W100 World Records as shown on page 54 of the 2009-2010 AMA Handbook. In the twelve months to July 2010 Ruth set five W100 World Records as shown on page 54 of the 2010 -11 AMA Handbook. Ruth holds 9 World Records, 17 Oceania Championship Records and 28 Australian Records.



What's On

any queries on VMA running races can be directed to Club Captain Lavinia Petrie - 9728 3929 or ljpetrie@alphalink.com.au

	en e
2014	
April 4-7	Naracoorte Masters Games - www.naracoortemastersgames2014.com.au
April 13	VMA 3k Championship 11.30 Followed by Lunch and AGM - Duncan McKinnon
April 30	Peter Colthup 5 Miles Self Handicap - Dolamore Reserve, Mentone (Melway 87 B6).
May 13	*VMA 10k Track Championship - George Knott Reserve - Melways Ref 30 F12 - 7.00 pm
May 18	Coburg King and Queen of the North 12km run or 6km run/walk,
	9am Harold Stevens Athletic Track, www.coburgharriers.org.au
June 15	Harold Stevens Bluestone Classic 15k 9am Harold Stevens Athletic Track
June 19	John Gosbell Memorial 5km Inter-venue Teams Race - East Burwood
June 29	*VMA 8k Cross Country Championship - Collingwood Venue meet at George Knott Res.
July 20	*VMA 10k Road Championship (Eric Greaves Memorial) Braeside Park
August 10	*VMA 10 Mile Championship - Princes Park - Note : Date to be confirmed
September 7	*VMA Half Marathon Championship - Burnley
001=	

2015

August WMA T&F World Championships - Lyon, France - www.lyon2015.com

* All Browne Shield Events

Renew your membership online. Go to VMA website and click on "On-line Registration" or use this link - https://www.registernow.com.au/secure/Register.aspx?ID=9810



Masterpieces

AMA WEBSITE

AMA is seeking a person to make adjustments to this site under the direction of an AMA Board member. The role does not require a large commitment of time, probably an hour or two a week most of the year.

The main requirement is the expertise to change a website. When Ernie Leseberg and I were handling the two roles the system worked well through his knowledge of websites and mine of AMA matters.

Who would like to take on this interesting role? Please let me know.

Bob Schickert - AMA Director rschicke@bigpond.net.au

Wanted AV Qualified Officials VMA MEMBERS AND Non Members

For

Easter 2014 - Australasian Police and Emergency Services Games

@ Lakeside Stadium Albert Park

Saturday 19th April and Sunday 20th April 2014

Rosters available for either or both days

Please contact Tony Bradford - 97492248

or anthonybradford@bigpond.com

Officials will be well catered for and Remunerated for their Services

There is also a Cross Country during the Games. It will be conducted on Tuesday, April 22nd in Yarra Bend Park commencing at 10:00am. The Collingwood Harriers Clubrooms are to be used as the event headquarters. Graeme Paul has been assisting the Games organisers with the layout of the course and will be marking the route prior to the event. The Games organisers have access to Athletics Victoria equipment and are in desperate need of volunteers to assist with the setup, marshalling and pack-up of the course. Volunteers will be supplied with a barbeque brunch after the event. Anyone interested in volunteering or seeking more information can contact Graeme on 9439 9667 or elthampauls@bigpond.com.au and he can then forward their details on.

Hopefully, VMA Members can support our Essential Services personnel in their athletic endeavours.

2013 AMA MARATHON - Held in conjunction with the Gold Coast Marathon Victorian Results:

M40-44

Darren Templeton 2:37:40
Shane Draper 3:10:18

M55-59

1 Peter Black 3:21:20

M60-64

3 John Zeleznikow 6:15:21



VMA 3 km Championship 2014

Duncan Mackinnon Athletic Track

Sunday 13th April

The VMA 3 km Championship for Men and Women will be held on Sunday 13th April prior to the VMA Annual General Meeting.



The number of divisions will depend on how many enter.

Please Advise by Monday 7th April if you intend to compete Entry fee: \$10

Entries and enquiries - Lavinia Petrie 12 Jeanette Maree Court Kilsyth 3137 - Ph. 9728 3929 lipetrie@alphalink.com.au.

Program

11.30 am 3 km Victorian Championship (M and W) – if numbers are large

separate divisions will be run.

12.30 pm Lunch (Packer Park) Packer Park Pavilion, 120 Leila Road, Carnegie.

1.00 pm AGM

Name:		
Gender: 🗆	female male	
DOB	Age on Day:	
	Are you registered for 2014? If not contact Astrid Rose	
Brii	ng this entry form with you or E-mail or post your entry to Lavinia Petrie	





VICTORIAN MASTERS ATHLETICS INC.

ANNUAL GENERAL MEETING

SUNDAY 13 APRIL 2014

Notice is hereby given that the 42nd Annual General Meeting of Victorian Masters Athletics Inc. will be held at the Packer Park Pavilion, 120 Leila Road, Carnegie, on Sunday 13 April 2014 commencing at 1:00 pm. (6.1)

Note: Venue is same as last year.

AGENDA

- 1 Confirm minutes of last preceding AGM and of any general meeting held since that meeting. (6.4(a))
- 2 Presentation and receipt of the Annual Report and audited financial statement. (6.4(b))
- 3 Ballot for the election of officers of the Association and the ordinary members of the Committee. (6.4c))
- 4 Receive and consider the statement by the Association in accordance with S30(3) of the act. (6.4(d))
- 5 Election of auditor(s) (6.4(e))
- 6 Declaration of the result of the election ballot of (named) Executive positions of the Committee.
- 7 Declaration of the result of the election ballot of members of the General Committee
- 8 Declaration of the result of the election of other Executive positions of the Committee.
- 9 Election of Life Members.
- 10 Presentations of special awards, trophies etc.
- 11 Other general business of which notice has been duly given.

Note: references in brackets above indicate the relevant clauses of the Constitution.



NOMINATION OF CANDIDATES

VICTORIAN MASTERS ATHLETICS INC.

Clause 21 of the Constitution states that nominations of candidates for election as officers of the Association or as ordinary members of the Committee shall be made in writing, signed by two members of the Association and accompanied by the written consent of the candidate and shall be delivered to the Secretary of the Association not less than 7 days before the date fixed for the holding of the annual general meeting.

To nominate a candidate please complete the details below and forward to the Secretary by post to: Phil Urquhart 21 Holywood Grove Carnegie 3163 or by email to runphil@bigpond.com before 6 April 2014.

Candidate Name		
Office (please indicate)	President Vice President Treasurer Secretary Assistant Secretary Club Captain Club Vice Captain Ordinary member of Committee Any of the above	
	•	
Proposer: Name		
Signature	Da	ate
Seconder: Name		
Signature	D	ate
Consent of Candidate :	I consent to the above nomination	
Name		
Signature	Ε	Date



RESULTS - ANDY SALTER 2014

Wednesday 5th February saw the 31st running of the Andy Salter relay at Springvale/Noble Park. A fairly warm evening greeted the runners and walkers, but it could have been a lot hotter given what had occurred in the middle of January. We had a total 14 run teams and 5 walk teams - 69 competitors. Unfortunately the number of competitors continues a slow decline each year but nevertheless those who turned up enjoyed the competition and comradeship.



It was clear from the outset that Know meant business and intended to retain the trophy. To say they did it easily is an understatement - they trounced the opposition. They now have the honour of joining Springvale in having won the trophy the most number of times - 10 each.

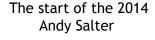
What will 2015 bring?

Results were:

1st	Knox	(Julie Norney, P	aul Wilson	, Paul Connor and M	ike Bieleny)	43.06
2nd	Croydon	(Andrew Eggingt	ton, Grant	Murfett, Pam Tinda	l, Colin Page)	49.28
3rd	Knox No.2	(Helen Stanley,	Graeme Le	eticq, Gary Stewart,	John Graham)	50.15
Fastest	female -	Julie Norney -	11.19	Fastest male -	Paul Wilson -	9.56

In the estimated time category a Knox team of Mick Carr, Chris Crennan, Jock Gravana and Evelyn Keys were only 8 seconds out. The walkers did even better with a Springvale/Knox team of Jemma Eastwood, Frank Allen and Tony Doran being only 2 seconds out.

After the event supper was enjoyed and the usual convivial conversation took place. Many thanks to the Springvale crew for organising the supper and the officials for recording etc.







The winning Knox team, Paul Wilson and Mike Bieleny, at the changeover.



RESULTS - LINDSAY THOMAS MEMORIAL 2014 Springvale/Noble Park venue

The 22nd running of the Lindsay Thomas memorial at Braeside Park was scheduled for Wednesday 15th January 2014. However, with the temperature forecast at 40 degrees plus on the day, it was decided to defer the event for 2 weeks to the 29th January. What a good decision as the temperature only reached the low twenties and it was a perfect evening for both competing and the post race



socialising. The event remains very popular and there were many familiar faces among the very good crowd of competitors, supporters and officials. I suspect the crowd would have been a lot smaller if we had stuck to the original date. As always it was great to see Pam Thomas, widow of Lindsay and his sons Andrew and Michael as well as a number of other members of the extended family.

There were a total of 98 entries with 34 in the two lap run, 39 in the one lap run and 25 in the one lap walk. Although the event is advertised as 10 km and 5 km, each lap is approx 5.2 km so clearly you are not short changed in relation to distance. We had representatives from Mentone, Southern Peninsula who make the trip a lot quicker now with Peninsula link, Glen Eira, Knox, Croydon, East Burwood and Frankston. In all there were 55 Masters plus 43 invitees being Thomas family and friends as well as friends and children/grandchildren of Masters. It makes a good mix with the young and the old running/walking together in a friendly environment.

In the main event (2 laps) Andrew Edwards repeated his performance of last year to record a narrow win over Andrew Eggington and Gary Stewart. However they were all well beaten home by a somewhat younger Peter Munyan (a mere 38 years old). I am pleased to report that Peter enjoyed the event so much he registered with VMA the following week.

Only a small number of females contested the event with Kuni Bowden posting an impressive time to win from Helen Stanley and Pam Tindal who is better known for her walking exploits but obviously is a capable runner.

In the 1 lap event Marc Vellin was first home but had to work hard to fight off young Declan Murphy. Helen Bryan was a comfortable winner in the female event. Among the walkers Heather Carr was, as usual, the standout showing a clean pair of heels to all walkers and quite a few runners. Des Middleton was the first male home.

Results on the night were:

	Male	Masters		F	emale M	asters		
10+km run (2 laps)	1. And	drew Edwards	43.45	1	. Kuni Bo	wden	45.32	
	2. And	drew Eggington	44.02	2	. Helen S	Stanley	48.30	
	3. Ga	ry Stewart	44.05	3	3. Pam Tir	ndal	50.05	
5+km run (1 lap)	1. Ma	rc Vellin	18.03	1	. Helen E	Bryan	21.50	
	2. Ch	ris Grafen	20.05	2	. Jay Wri	ight	26.46	
	3. Joh	nn Graham	20.51	3	3. Shelley	Vellin	28.17	
5+km walk (1 lap)	1. De:	s Middleton	33.21	1	. Heathe	r Carr	30.58	
	2. Tor	ny Doran	35.18	2	. Jenny F	Field	40.17	
	3. Pet	er Field	35.23	3	3. Penny I	Hall	41.51	
10+km run		1st 50+ male ((unplace	ed) -	Gerry O	'Donnell	44.32	
		1st 60+ male ((unplace	ed) -	Howard	Rees	48.37	
10+km run (non maste	er)	1. Peter Munya	an	38.0	0	1.Debbie Prow	/t	54.50
5+km run (non master)		1. Declan Mur	phy	18.1	5	1. Roslyn Cros	swell	24.08

Overall another very successful event made possible by the crowd turning up but particularly the officials from the Springvale venue who showed their usual efficient style. Thanks also to those who brought supper and to those who donated spot prizes. We also thank the Parks Victoria rangers, especially Glen Oliphant, for their assistance. As race manager it was gratifying to see a very good crowd turn up and have a number of the venue members pitch in and help run the event. See you all plus maybe some more same time (3rd Wednesday of January) next year. Hopefully we won't get another week of 40 degree temperatures.



The Gwen Davidson 100 metres handicap - 2014

Fiercely fought, the annual Gwen Davidson 100 metre series final at East Burwood on 20 March was won by Donna Clarke, 60. Donna, who won three golds at the Victorian Masters championships the previous weekend. attributes her form to her training and the great advice of Alan Sinclair.

Second again this year was Tracey Carpenter, 47, also a gold winner at the Vic Masters Championships, and leader on points after the fourth heat of this series. Sean Riordan, 46, and Paul Durrant, 52, last year's winner, were third and fourth respectively, both running from scratch. Paul is pictured presenting the trophy he cared for so carefully over the last year, to Donna.





The trophy honours one of the greats of Masters Athletics. At 91 and no longer competing Gwen still holds 26 Victorian and 12 Australian records: sprints, all types of throws and jumps. Just look at the clearance in her long jump at the age of 76 in the 1999 championships in Adelaide!

Some years back Gwen joined a few of us at training at the East Burwood track, saying she had just come from looking after her great grand children. Gwen continued to compete into her mideighties.

From Our Club Captain

I would like to sincerely thank the 60 VMA members who gave up some or all of their weekend to help officiate at the VMA Championships at the Bill Sewart Athletic Track, Nunawading on March 15th and 16th.

These sort of meetings cannot happen without a dedicated band of helpers from all the Venues. Athletics Victoria supplied the Chief Officials and we are also grateful to them. The meeting was a huge success and your presence was greatly appreciated.

Our 3k Track Championship will be held prior to the AGM on Sunday 13 April and I would welcome assistance from members who could come along at 10.30am. We need a Starter, Marshall, Recorders and Time keepers.

Contact - Lavinia Petrie ljpetrie@alphalink.com.au ph. 9728 3929

On a lesser note, I would like to urge competitors to read and digest information on rules and procedures provided at future Championships. Rules are there for a reason. it makes the programme run a lot smoother if everyone obeys the rules. Remember all officials are volunteers trying to do a job to the best of their ability. They don't need to be abused because competitors have not read their race instructions.

Unfortunately, officials were abused at both Championships.

It's a bit late after the event but we all have to respect each other and do the right thing.

Lavinia



2014

Victorian Masters 10km Track Championship

Tuesday 13th May 2014

George Knott Reserve - Heidelberg Road, Clifton Hill Melways Ref 30 F12

Start Time 7.00 pm



This is a Browne Shield Event



Complete & Return this entry form to Lavinia Petrie - Pay on the night

Post - 12 Jeanette Marie Court Kilsyth 3137 Email - Ijpetrie@alphalink.com.au

_			_		
Family Name		Give	en Name		
Email Address					
Contact Phone	е		Gender		
Date of Birth		Age at 13	3/5/14		
VMA Venue					
Anticipated Pe	erformance Time				

If sufficient entries are received divisions will be allocated

Start Time 7.00 pm

ENTRY FEE \$10 PAYABLE BY CASH OR CHEQUE

ALL ENTRIES CLOSE 7th May 2013

No late entries will be accepted



PETER COLTHUP 5 MILES SELF HANDICAP

An invitation is extended by the Mentone Venue to all Masters to take part in the 20th Annual PETER COLTHUP 5 Miles (8.045km) Road Self Handicap to be held on **Wednesday April 30th 2014** at Dolamore Reserve, Mentone (Melway 87 B6).

You will have the opportunity to add your name to the illustrious past winners of the most handsome trophy in Masters Athletics – a magnificently crafted perpetual trophy carved by Louis Waser.

Medals will also be awarded to placegetters and there will also be fastest time medals for M40+ and W35+.

You will also be helping to remember Peter Colthup and the tremendous contribution that he made to Victorian Masters.

The 5 Miles Self Handicap will be held as part of the regular Mentone Wednesday night competition. The program will be as follows:-

- 6.40 200m E.T.
- 6.45 800m Self Handicap
- 7.15 Road Peter Colthup 5 Miles Self Handicap
- 7.30 5 Lap Spiral E.T. Walk on track
- 1.30 Supper and Presentations

Entry fee of \$3.00 to be paid on the night.

To facilitate handicapping the event will be conducted on a <u>Self Handicap</u> basis whereby you provide the starter with your estimated time for 5 miles and you will be started on the basis of your estimate but to deter an athlete seeking an advantage by submitting a slow time placegetters must not run more than 40 seconds faster than their estimate otherwise they will not be eligible for prizes.

Marge Colthup, Luke (Peter's grandson) and the Mentone members look forward to your participation in this special Masters event.





2014 AUSTRALIAN MASTERS TRACK & FIELD CHAMPIONSHIPS - VICTORIAN RESULTS Hobart 8 - 10 March

60 Meter Dash				
W35-39 5 Gillick, Melissa W40-44	W39	10.76	NWI	65.89%
2 Lehmann, Narelle W45-49	W43	8.11	NWI	91.49%
2 Burns, Jacinta W50-54	W45	8.94	NWI	84.90%
8 Charles, Vicki W60-64	W51	10.13	NWI	79.76%
4 Clarke, Donna M40-44	W60	10.19	NWI	86.65%
1 Lehmann, Rob M45-49	M42	7.37	NWI	92.40%
2 Wilcox, Andrew6 Neofitou, Spiro	M45 M47	7.58 8.51	NWI NWI	91.95% 83.08%
M50-54		0.20	N IN A //	
6 De Biasi, Luke M60-64	M50	8.20	NWI	88.05%
4 Carr, William	M64	9.09	NWI	87.35%
5 McConnell, David M65-69	M61	9.18	NWI	84.75%
2 Howden, Keith	M68	9.02	NWI	90.24%
3 Vorchheimer, Myer	M69	9.79	NWI	83.66%
M75-79	M76	10.31	NWI	83.80%
3 Wood, Allan M85-89	M76	10.31	14441	03.00%
1 Sinclair, Jim	M89	12.05	NWI	89.96%
100 Meter Dash W35-39				
7 Gillick, Melissa W40-44	W39	17.01	-0.2	63.84%
1 Lehmann, Narelle W55-59	W43	12.88	0.5	88.28%
1 Monk, Leanne W60-64	W57	15.32	-0.2	85.90%
3 Clarke, Donna M40-44	W60	16.39	-0.6	82.67%
1 Lehmann, Rob M45-49	M42	11.51	-1.2	90.36%
1 Wilcox, Andrew	M45	11.91	-0.8	89.17%
6 Romeo, Fabrizio	M46	_		
9 O'Neill, Paul	M48	13.26	1.2	81.67%

M50-54				
13 Hennessy, Gary	M51	13.40	-0.4	82.46%
M55-59				
1 Mayston, Rob	M56	12.33	-1.5	92.54%
3 Sargent, Jeff	M55	13.15	-1.5	86.24%
M60-64				
1 McConnell, David	M61	13.12	1.5	89.71%
5 Carr, William	M64	14.30	1.5	83.85%
M65-69				
2 Howden, Keith	M68	14.17	-1.8	86.66%
3 Vorchheimer, Myer	M69	15.28	-1.8	80.82%
M70-74				
5 Oakley, Russell	M74	16.05	-1.5	81.25%
7 Jacotine, Julian	M73	16.28	-1.5	79.12%
M75-79				
2 Chambers, Don	M76	15.53	-1.7	86.22%
4 Wood, Allan	M76	17.88	-1.7	74.89%
M85-89				
1 Sinclair, Jim	M89	19.85	-1.7	84.03%





Men 100 Meter Dash Champion of Champions

1	Mayston, Rob	M56	10.73	-0.8	106.34%
4	Lehmann, Rob	M42	10.90	-0.8	95.41%
5	McConnell, David	M61	11.31	-0.8	104.07%



200 Meter Dash

W30-34				
5 Ryan, Lisa	W34	31.27	1.0	68.24%
W35-39				
9 Gillick, Melissa	W39	36.72	0.7	60.78%
W40-44				
1 Lehmann, Narelle	W43	26.95	0.9	87.01%
W45-49				
4 Burns, Jacinta	W45	29.67	-2.2	81.02%
W55-59				
1 Monk, Leanne	W57	31.69	NWI	86.56%
W60-64				
3 Clarke, Donna	W60	34.24	NWI	82.65%
M35-39		00.40		0- - -0/
1 Maurer, Brett	M38	23.42	NWI	87.57%
M40-44		00.40		24 440/
1 Lehmann, Rob	M42	23.19	0.2	91.16%
M45-49	AA 4 7	27.44	0.4	70 240/
7 Neofitou, Spiro	M47	27.64		79.34%
8 Romeo, Fabrizio	M46	30.25	-0.1	72.00%

M55-59				
1 Mayston, Rob	M56		NWI	91.90%
Sargent, Jeff	M55	DNF		
M60-64				
1 McConnell, David	M61	27.19	-0.9	
5 Carr, William	M64	29.82	-0.9	82.60%
M65-69		20.72		00 440/
2 Howden, Keith	M68		+0.0	
4 Vorchheimer, Myer	M69	34.14	+0.0	74.96%
M85-89	M89	43.14	NWI	91.28%
2 Sinclair, Jim M70-74	11109	43.14	IVVVI	91.20/0
3 Trembath, Richard	M72	33.21	-1.9	80.10%
4 Oakley, Russell	M74			
5 Newton, Robert	M71		-1.9	
M75-79	7447 1	J-1.57	1.7	70.23/0
3 Chambers, Don	M76	34.45	NWI	82.35%
4 Wood, Allan	M76	36.77	NWI	
400 Meter Run	1117 0	30.77	14441	77.10/0
W30-34				
3 Ryan, Lisa	W34	1:08.1	10	71.99%
W35-39	****	1.00.	,	11.77/0
6 Gillick, Melissa	W39	1:21.5	52	63.69%
W45-49	1137	1.21.0	-	03.07/0
1 Little, Rachel	W45	1:01.7	74	89.63%
W50-54				
4 Burgess, Donna	W51	1:06.8	34	87.84%
M35-39				
1 Maurer, Brett	M38	52.4	1 5	86.75%
M45-49				
1 Wilcox, Andrew	M45	51.9		92.18%
4 Hennig, Shawn	M46	57.5		83.79%
6 O'Neill, Paul	M48	59.4		82.13%
8 Neofitou, Spiro	M47			75.49 %
9 Romeo, Fabrizio	M46	1:04.8	30	74.35%
M50-54	MEA	E 4	10	04 (E)/
1 Cook, Allan M55-59	M51	54.4	ŧU	91.65%
1 Mayston, Rob	M56	57. 1	12	90.21%
M60-64	MJU	57.	1 2	70.Z 1/0
2 McConnell, David	M61	1:01.7	71	86.21%
M75-79	71101	1.01.7	•	00.21/0
3 Brook, Max	M77	1:21.2	24	82.80%
M70-74	14(7.7	1.21.2	-7	02.00%
3 Trembath, Richard	M72	1:15.3	20	81.26%
4 Oakley, Russell	M74			83.81%
6 Smith, Bob	M72			70.46%
•	141.7 Z	1.20.	/ -1	70.40%
800 Meter Run W30-34				
4 Ryan, Lisa	W34	2:48.2	7	67.32%
W35-39	vv 34	2.40.2	- /	U1.JL/0
4 Gillick, Melissa	W39	3:28.3	37	55.40%
J,			-	· · - / 3





				THE RESERVE TO SHARE THE PARTY OF THE PARTY
W	50-54			
2	Burgess, Donna	W51	2:41.98	79.42%
M	75-79			
	Brook, Max	M77	3:21.84	76.66%
M۷	40-44			
	Dawes, Kynan	M43	2:04.25	87.97%
M۷	45-49			
	Schwerkolt, Robert	M48	2:06.48	90.35%
6	O'Neill, Paul	M48	2:23.07	79.87%
8	Romeo, Fabrizio	M46	2:49.61	66.22%
W	50-54			
1	Cook, Allan	M51	2:02.75	95.54%
	Lawrence, Scott	M52	2:18.51	85.38%
W	55-59			
	Thomas, Paul	M56	2:23.12	85.42%
Me	55-69			
	Solomon, Kevin	M66	2:29.36	88.79%
	Jeffs, Barry	M65	2:53.50	75.64%
	70-74			
	Trembath, Richard	M72	2:58.03	80.19%
3	Oakley, Russell	M74	3:05.94	79.24%
1!	500 Meter Run			
W	35-39			
4	Gillick, Melissa	W39	6:52.35	59.05%
W	50-54			
3	Higham, Janine	W53	5:33.40	86.26%

W60-64			
2 Carr, Heather	W64	6:42.99	83.51%
M40-44			
1 Dawes, Kynan	M43	4:15.07	88.52%
M45-49			
1 Schwerkolt, Robert	M48	4:14.13	93.10%
11 Romeo, Fabrizio	M46	5:53.00	65.81%
M50-54			
1 Cook, Allan	M51	4:21.83	92.85%
3 Lawrence, Scott	M52	4:36.54	88.67%
M55-59			
5 Thomas, Paul	M56	5:03.91	83.54%
M60-64			
3 Chambers, Charles	M60	5:10.41	84.59%
M65-69			
1 Solomon, Kevin	M66	4:58.46	92.34%
8 Jeffs, Barry	M65	6:00.43	75.84%
M75-79			00 000/
3 Brook, Max	M77	6:35.71	80.02%
M80-84	11101	10 00 04	E 4 400/
3 Silcock-Delaney, Co	เพชา	10:22.04	54.42%



5000 Meter Run

W70-74

1 Petrie, Lavinia W70 21:34.08 104.09%



M45-49			
1 Schwerkolt, Robert	M48	16:18.87	87.01%
M50-54			
2 Quirk, Steven	M54	16:39.93	89.43%
M60-64			
2 Chambers, Charles	M60	18:18.70	85.66%
M65-69			
4 Jeffs, Barry	M65	22:15.45	73.70%
M75-79			
3 Brook, Max	M77	27:29.95	69.95%



10000 Meter Run				
W65-69 2 Trowbridge, Petrina	W67	53:52.65	5 8	1.75%
W70-74				
1 Petrie, Lavinia M60-64	W70	44:43.27	7 10	3.75%
1 Chambers, Charles	M60	38:02.10) 8	6.08%
110 Short Hurdles				
M45-49				
2 Hennig, Shawn	M46	19.98	1.7	71.02%
100 Short Hurdles				
M 50-54				
2 De Biasi, Luke	M50	16.43	1.7	80.65%
80 Short Hurdles				
M75-79				
1 Chambers, Don	M76	19.09	2.3	73.23%
2 Brook, Max	M77	22.74	2.3	62.84%



400 Long Hurdles			
M45-49			
1 Hennig, Shawn	M46	1:05.92	82.15%
W30-34			
2 Ryan, Lisa	W34	1:18.61	66.58%
300 Long Hurdles			
M60-64			
1 McConnell, David	M61	48.86	87.21%
M70-74	MOI	40.00	07.21/0
	1172	E0 2E	0.4.3.00/
2 Trembath, Richard	M/Z	58.35	84.28%
M75-79			
1 Chambers, Don	M76	1:03.57	84.08%
2 Brook, Max	M77	1:08.17	79.98%
3000 Meter Steep	lecha	se	
M40-44			
1 Simpson, Grant	M44	10:48.40	82.79%
M45-49			02.770
3 Romeo, Fabrizio	M46	15.54 16	57.28%
· ·			37.20/0
2000 Meter Steep	lecna	ise	
W30-34			
1 Ryan, Lisa	W34	9:08.68	70.55%
W35-39			
 Gillick, Melissa 	W39	11:31.58	58.30%



ZUI4 AUSTR	ALIA	CAM FIL			_
W60-64					
Carr, Heather M70-74	W64	DQ			
3 Egan, Elwyn M75-79	M71	11:50.78	68	.92%	
2 Brook, Max M80-84	M77	11:42.00	77.	.53%	
Silcock-Delaney, Co	olin	M81		DQ	
Long Jump W55-59					
1 Monk, Leanne M40-44	W57	4.03m	+0.0	74.63%	'n
1 Lehmann, Rob M45-49	M42	6.27m	-0.5	79.67%	,)
2 Hennig, Shawn	M46	4.95m	0.3	66.00%	ó
3 Romeo, Fabrizio M50-54	M46	3.98m	-0.1	53.07%)
1 De Biasi, Luke M55-59	M50	5.66m	1.3	79.38%)
3 White, Nicholas M65-69	M59	4.32m	-0.2	68.57%	,)
6 Vorchheimer, Myer M70-74	M69	3.55m	-0.3	65.99%	ó
2 Boyle, Peter M75-79	M74	3.09m	-1.8	62.80%	,)
2 Chambers, Don	M76	3.46m	-1 5	73.15%	′
Wood, Allan	M76	3.22m			
5 Boyle, Edward	M75	2.97m			
Triple Jump		_,,,		01117	•
W55-59					
1 Monk, Leanne	W57	8.38m	0.1	77.38%	,)
M40-44					
1 Lehmann, Rob M50-54		11.68m			
1 Hodgson, Nick	M50				
2 De Biasi, Luke M55-59	M50	11.81m	+0.0	78.42%)
1 Olsson, Paul M65-69	M57	10.03m	-0.4	73.43%	,)
4 Vorchheimer, Myer M75-79	M69	7.48m	+0.0	66.49%	ó
2 Chambers, Don	M76	7.66m	+0.0	77.77%	ó
High Jump W55-59					
1 Monk, Leanne M40-44	W57	1.14n	n	74.51%	
2 Simpson, Grant M45-49	M44	1.51n	n	70.89%	
1 Hennig, Shawn M50-54	M46	1.54n	n	73.68%	
1 De Biasi, Luke M75-79	M50	1.65n	n	82.50%	
1 Chambers, Don	M76	1.11n	n	77.08%	
3 Wood, Allan	M76	0.99n		68.75%	
•					

Weight Throw

W35-39			
3 Gillick, Melissa	W39	5.35m	31.16%
W60-64			
1 Schultz, Christine	W63	10.72m	61.93%
W65-69			
1 Dundas, Rhondda	W69	10.73m	72.16%
M45-49			
4 Romeo, Fabrizio	M46	8.51m	39.18%
M50-54			
2 Wrzuszczak, Peter	M53	12.29m	55.56%
M55-59			
1 Olsson, Paul	M57	13.35m	64.77%
5 Peska, Stan	M57	11.45m	55.56%
M75-79			
1 Chambers, Don	M76	11.14m	65.30%



Shot Put W35-39

**	33-37			
3	Gillick, Melissa	W39	6.41m	32.49%
4	Benbow, Kylie	W39	5.86m	29.70%
W	50-54			
4	Charles, Vicki	W51	6.49m	40.49%
W	55-59			
5	Monk, Leanne	W57	6.28m	43.82%




ZOIT AUSTIV	7 LI/71	1 11173 1 1		ch a l'illo chia	W 4 / I	101131111 3	
W60-64				Discus Throw			
 Schultz, Christine 	W63	9.86m	78.01%	W35-39			
W65-69				3 Benbow, Kylie	W39	17.02m	24.17%
1 Dundas, Rhondda	W69	7.92m	72.39%	W50-54			
M45-49				1 Charles, Vicki	W51	16.51m	28.59%
6 Romeo, Fabrizio	M46	8.21m	40.34%	W60-64	***	10.51111	20.37/0
M50-54	711.10	0.21	10.5 170		W63	26.81m	59.47%
3 Wrzuszczak, Peter	M53	10.12m	53.40%	1 Schultz, Christine	W03	20.01111	J9.47/0
M55-59	MJJ	10.12111	JJ.40%	W65-69		20.40	F2 00%
	ME 7	12 5/	72 20%	2 Dundas, Rhondda	W69	20.18m	52.09%
1 Peska, Stan	M57	12.56m	72.39%	M45-49			
M65-69				6 Hennig, Shawn	M46	26.73m	38.61%
4 Vorchheimer, Myer	M69	7.07m	51.57%	7 Romeo, Fabrizio	M46	18.49m	26.71%
M70-74				M50-54			
3 Tonelli, Didimo	M70	9.39m	52.87%	3 Wrzuszczak, Peter	M53	30.69m	43.78%
5 Amerasekera, Errol	M70	8.23m	46.34%	M55-59			
6 Jupp, Trevor	M73	7.49m	45.87%	4 Peska, Stan	M57	35.45m	55.27%
Javelin Throw				M70-74	.,,,		3312176
W35-39				3 Amerasekera, Errol	M70	26.86m	51.22%
	W/20	14 74m	24 50%	4 Tonelli, Didimo	M70	25.98m	49.54%
4 Gillick, Melissa	W39	14.74m	21.58%	•			
5 Benbow, Kylie	W39	9.71m	14.22%	5 Jupp, Trevor	M73	22.21m	45.90%
W60-64				Pole Vault			
2 Schultz, Christine	W63	19.73m	50.43%	W45-49			
W65-69				1 Burns, Jacinta	W45	2.30m	57.64%
2 Dundas, Rhondda	W69	14.81m	43.91%	M75-79			
M45-49					1177	4.00	EO 440/
2 Hennig, Shawn	M46	39.55m	50.22%	1 Chambers, Don	M76	1.80m	59.41%
4 Romeo, Fabrizio	M46	28.52m	36.22%	1500 Meter Race \	Nalk		
M55-59	711.10	20.32	30.22/0	W60-64			
5 Peska, Stan	M57	36.68m	54.53%	1 Carr, Heather	W64	7:47.82	92.72%
M70-74	14137	30.00111	J 7. J J / 0	W65-69			
	M70	26 16	46 300/	1 Feldman, Elizabeth	W65	9:14.88	79.06%
1 Tonelli, Didimo	M70	26.16m	46.38%	W75-79			
2 Amerasekera, Errol		21.54m	38.19%	Case, Val	W77	DQ	
4 Boyle, Peter	M74	20.36m	40.33%	M45-49	****	υQ	
5 Jupp, Trevor	M73	16.73m	32.20%		11.16	6:27.58	88.46%
M75-79				1 Christmass, James	M40	0.27.36	00.40%
2 Wood, Allan	M76	21.18m	44.57%	M50-54		7.04.75	05 (50/
3 Boyle, Edward	M75	19.55m	39.90%	2 Evans, Simon	M53	7:04.75	85.65%
2 23,13, 22.14.4		.,,,,,,,,,,,,,,,,,,,,,,,,,,,,,,,,,,,,,,	<i></i>	M60-64			
				2 Riddoch, Clyde	M60	8:20.22	77.60%
Hammer Throw				M65-69			
W35-39				 Dickenson, Russell 	M68	7:54.52	89.13%
 Benbow, Kylie 	W39	21.92m	36.01%	2 Jamieson, Andrew	M67	7:54.56	88.11%
M75-79				M75-79			
1 Chambers, Don	M76	23.41m	52.31%	1 Ilgoutz, Gunther	M75	8:53.43	86.55%
M65-69				M80-84			0010070
5 Vorchheimer, Myer	M69	18.58m	37.82%	1 Silcock-Delaney, Co	I M 2 1	10.55 25	76.82%
M45-49	71107	10.30	37.0270	- · · · · · · · · · · · · · · · · · · ·			70.02/0
	M46	19.65m	27.37%	5000 Meter Race \	walk		
5 Romeo, Fabrizio	MAO	17.03111	L1.31/0	W60-64			
M50-54	MED	24.24	40.049/	1 Carr, Heather	W64	28:34.51	90.79%
2 Wrzuszczak, Peter	M53	34.26m	49.06%	W65-69			
M55-59				Feldman, Elizabeth	W65	DQ	
3 Olsson, Paul	M57	34.19m	53.67%	W75-79			
4 Peska, Stan	M57	27.28m	42.83%	Case, Val	W77	DQ	
				,		•	



M45-49							
1 Christmass, James	M46	23:45.98	83.46%				
M50-54							
2 Evans, Simon	M53	25:44.75	81.70%				
M60-64							
2 Riddoch, Clyde	M60	30:53.56	72.62%				
M65-69	117	24.25.72	04 45%				
1 Jamieson, Andrew Dickenson, Russell			91.45%				
M75-79	MOO	DINF					
2 Ilgoutz, Gunther	м75	29.11 87	91 91.56%				
M80-84	1417 5	27.11.07	71 71.50%				
1 Silcock-Delaney, Co	lin	M81	39:24.47				
74.15%							
10000 Meter Race	Wal	k					
M50-54							
2 Evans, Simon	M53	55:07.00	78.45%				
M60-64							
1 Riddoch, Clyde	M6 1	:09:46.00	66.03%				
M65-69		F2 44 00	02 20%				
1 Jamieson, Andrew			92.38%				
2 Dickenson, Russell M75-79	Mb8	59:37.00	84.25%				
2 Ilgoutz, Gunther	M751	1.11.30 00	76.95%				
M80-84	14(7.5)	1.11.50.00	70.75%				
Silcock-Delaney, Co	lM81	DQ					
W60-64							
1 Carr, Heather	W64	1:00:23.00	90.37%				
W65-69							
1 Feldman, Elizabeth	W65	1:10:00.00	79.05%				
8k Run CC							
M60-64		24.27.00	00.000/				
2 Chambers, Charles	M60	31:37.00	83.39%				
W30-34 2 Ryan, Lisa	\\/2 <i>\</i>	39:00.00	62.18%				
W65-69	W 3 4	39.00.00	02.10/0				
1 Trowbridge, Petrina	ì	W67	50:42.00				
68.90%							
W70-74							
1 Petrie, Lavinia	W70	38:48.00	94.50%				
4x100 Meter Relay	y - M						
2 Victoria 'A'		46.66					

2	Victoria 'A'		46.66
	1) Maurer, Brett	38	2) Cook, Allan 51
	3) Mayston, Rob	56	4) Lehmann, Rob 42
8	Victoria 'B'		52.28
	1) Hennig, Shawn	46	2) Neofitou, Spiro 47
	3) Romeo, Fabrizio	46	4) McConnell, David 61
11	l Victoria 'C'		58.78
	1) Vorchheimer, Myer	69	2) Chambers, Don 76
	3) Carr, William	64	4) Howden, Keith 68



4x100 Meter Relay - WOMEN

, ,,,,,,,,,,,,,,,,,,,,,,,,,,,,,,,,,,,,,	• •	···-·	
2 Victoria 'B'		53.87	
1) Burns, Jacinta	45	2) Little, Rachel	45
3) Burgess, Donna	51	4) Lehmann, Narelle	43
11 Victoria 'C'	1:0	6.94	
1) Charles, Vicki	51	2) Clarke, Donna	60
3) Carr, Heather	64	4) Monk, Leanne	57

4x400 Meter Relay - MEN

	1 Victoria 'A'		3:38.00		
	1) Dawes, Kynan	43	2) Lehmann, Rob	42	
	3) Schwerkolt, Robe	rt 48	4) Cook, Allan	51	
	3 Victoria 'B'		3:50.54		
	1) Mayston, Rob	56	2) Lawrence, Scott	52	
	3) O'Neill, Paul	48	4) Wilcox, Andrew	45	
	10 Victoria 'C'		4:41.10		
	1) Howden, Keith	68	2) Neofitou, Spiro	47	
	3) Trembath, Richard	d 72	4) Carr, William	64	
4x400 Meter Relay - WOMEN					

	3) Irembath, Richard	12	4) Carr, William	64
4	x400 Meter Relay	- W	OMEN	
1	Victoria 'B'		4:19.13	
	1) Little, Rachel	45	2) Burns, Jacinta	45
	3) Burgess, Donna	51	4) Lehmann, Narelle	43



The AMA Pentathlon Championships - Held in Launceston 7/03/2014

Men Outdoor Pentathlo	n
M40-44	

M4U-44	Points	LJ	JT	200	DT	1500
2 Scholes, Matthew Age-Graded Mark: Age-Graded Percent:	1940	4.38m 4.77m 53.35% (339)	28.00m 30.41m 30.88% (305)	28.95 27.61 69.98% (404)	17.02m 18.74m 25.3% (249)	5:00.49 4:46.04 72.02% (643)
M50-54 3 Egginton, Andrew Age-Graded Mark: Age-Graded Percent:	Points 2502	LJ 3.93m 4.82m 53.98% (348)	JT 30.97m 38.02m 38.61% (414)	200 28.95 25.87 74.72% (535)	DT 23.95m 24.47m 33.03% (357)	1500 4:51.80 4:14.78 80.86% (848)
M45-49 1 Hennig, Shawn Age-Graded Mark: Age-Graded Percent:	Points	LJ 5.12m 5.91m 66.06% (567)	JT 37.36m 43.77m 44.44% (497)	200 26.50 24.48 78.94% (651)	DT 27.57m 33.21m 44.84% (528)	1500 5:14.19 4:46.70 71.85% (639)
M75-79 1 Brook, Max Age-Graded Mark: Age-Graded Percent:	Points	LJ 3.15m 5.67m 63.38% (516)	JT 13.90m 26.31m 26.72% (248)	200 34.93 25.21 76.67% (588)	DT 17.32m 24.82m 33.51% (364)	1500 6:46.96 4:26.81 77.21% (766)
2 Wood, Allan Age-Graded Mark: Age-Graded Percent:	2099	2.85m 5.13m 57.34% (407)	20.38m 38.58m 39.18% (422)	34.99 25.25 76.54% (585)	15.89m 22.77m 30.74% (324)	8:35.61 5:38.04 60.94% (361)
Men Weight Penta M50-54	athlon					
2 Wrzuszcak, Peter Age-Graded Mark: Age-Graded Percent:	Points 2346	HT 33.36m 39.57m 45.63% (505)	SP 9.47m 11.09m 48.00% (551)	DT 29.57m 30.21m 40.79% (469)	JT 24.80m 30.44m 30.92% (305)	WT 10.64m 11.15m 43.15% (516)
M55-59 3 Peska, Stan Age-Graded Mark: Age-Graded Percent:	Points	HT 28.00m 36.80m 42.43% (460)	SP 12.00m 15.24m 65.93% (804)	DT 32.24m 35.79m 48.32% (580)	JT 27.00m 36.12m 36.68% (386)	WT 11.93m 13.39m 51.78% (643)



Women	Weight	Pentathlon
W35-39		

2 Benbow, Kylie Age-Graded Mark: Age-Graded Percent:	Points	HT 20.19m 22.09m 28.69% (324)	SP 5.91m 6.12m 27.07% (279)	DT 15.75m 16.32m 21.26% (212)	JT 9.83m 10.44m 14.3% (114)	WT 5.68m 6.20m 26.28% (264)
W65-69 2 Dundas, Rhondda Age-Graded Mark: Age-Graded Percent:	Points	HT 29.16m 49.68m 64.53% (925)	SP 8.18m 13.57m 60.01% (765)	DT 19.43m 34.83m 45.35% (554)	JT 14.25m 24.61m 33.72% (375)	WT 9.10m 12.06m 51.12% (619)





View and purchase online at: www.anitawelshphotography.com



AN IMPORTANT REQUEST

The AMA Board wishes to establish the views of its membership in regard to the timing of the Championship and the contents of the program from 2016 onwards.

Please fill in and return the Survey in Footprints to the given address, and most importantly giving the reasons for your choices.

It is important that the AMA Board receives as many responses as possible so that they are not making recommendations based on a small number of returns and opinions.

Remember these are your Championships and should be held when you want them held.

Russell Oakley

President VMA & AMA Council Delegate

WHY IS IT SO?

At the recent AMA Championships in Hobart, our total number of competitors were down by approximately 25% compared to Brisbane and Canberra- 77 compared to 100.

In both the Track and Field and Throws pentathlons there was an alarming lack of competitors. The Womens Track and Field pentathlon had no entries while the Throws only attracted three competitors. The Mens Throws had two competitors while the Track and Field had five!!

Five possibilities come to mind:

- 1. The change of date from Easter to the long week-end.
- 2. The shortened program from three days to two and half.
- 3. The Pentathlons were not held a part of the Championship program, but as separate standalone events.
- 4. Both Pentathlons were held on the same day.
- 5. The Pentathlons were held in Launceston on the day before the Track and Field Championships in Hobart.

To give your Committee feedback on the decrease in numbers or other reasons not outlined above, could you please send me your thoughts by either writing to me at 12 Danielle Crescent Heathmont 3135 or email on oakanru@bigpond.com



AMA CHAMPIONSHIPS EVALUATION

The Championships this year in Hobart are a trial in response to the AMA survey which indicated a majority preference for a non-Easter and a shorter Championships. There has been renewed interest in the subject since that survey and the concept is to be evaluated again. Obviously the major measure of success has to be member satisfaction largely indicated by attendance at these Championships. However we are taking the opportunity to canvass all members on the subject once more.

AMA intends to make a full analysis of numbers attending, State/Territory numbers, age grouping and event type. While a direct comparison with Canberra or Melbourne cannot be made there will be some analysis. The main comparison will be with the numbers from the last Championships in Hobart. Results of the analysis will be circulated to all States/Territories and a decision made by AMA Council (not the Board) on the future timing and format of our Championships. As lead time is important any decision will only affect the Championships from 2016 (Adelaide) onwards with Sydney in 2015 being the normal 4 day program at Easter.

As part of the AMA analysis we would welcome comments from me	mbers:
Name	Age Group
State/Territory	
Predominantly:	
SprinterHurdlerMid DistanceDistanceWalkerThrower	.JumperMulti-eventer
Did you attend the Hobart Championships? Yes No	
Please nominate your preference (from the list of 10 below) for future	ure Championships. If you wish you can

4 day program similar to the past

- 1. Easter
- 2. March/April away from Easter
- 3. Some other time Nominate when

4 day program with Throws and T&F Pentathlons only on the last (or first) day.

- 4. Easter
- 5. March/April away from Easter
- 6. Some other time Nominate when.

3 day program without either pentathlons

- 7. Easter
- 8. March/April away from Easter
- 9. Some other time Nominate when

3 day program with Pentathlons held some other time

- 10. Nominate when for main T&F
- 11. Nominate when for pentathlons

We would welcome any other comments.

Please email by Easter 2014 (April 18th) to gwhite@adam.com.au







Kuzuzangpo la!

(Greetings! in Dzongkha)

Bhutan is certainly a long way away from the running tracks in Melbourne and my wonderful Doncaster Masters Athletics group.

I am currently 8 months into a 12 month assignment as an international volunteer with Australian Volunteers for International Development (AVID) where I work at the Deaf Education Unit at Drukgyel Lower Secondary School in Paro, Bhutan.

Bhutan has fewer cars than cattle, no traffic lights and no fast food restaurants. Social progress is measured not in terms of economic development or GDP, but in terms of Gross National Happiness.

It is one of the most recent nations to accept TV and Internet (1999), and to install a democratic government. It is also home to the highest unclimbed mountain on the planet, Gangkhar Puensum (24,840 ft.).

On my arrival in Bhutan at the end of June 2013, I wondered what was in store for me. I surveyed the streets and rarely saw a

Running the Inaugural International Bhutan Half Marathon

runner, so I wasn't sure if it was a culturally appropriate sport. I did however spot an athletics track in the capital city so figured that some running must take place. I asked around and was told that running is fine, but not many people do it. My first run in the capital city Thimphu was only 2 weeks after landing. At an elevation of 2350metres, I felt like an elephant and wondered how I would ever run.



Figure 1: Early in the race. I'm in black. Photo from BOC website

Just as I was starting to jog more than a few hundred metres without puffing like a steam train, my running was put on hold for the next 2 ½ months. Just 19 days after arriving, and the day before I was to start work, I was attacked by two vicious dogs that came at me from behind. I sustained 3 leg wounds, one serious. My initial thought was, "I'm going to die of rabies!" and then it was, "Will I be able to run?" I was unsure what damage the dogs had done and whether any muscles were affected. After spending 10 days with my leg up at one of the other volunteer's homes, I was medevacked back to Australia for surgery.



Four weeks later I returned to Bhutan, ready to start over again. I got back into venturing around my village and then slowly started jogging again. Armed with a handful of stones, my first run was only about 1 km,

but it felt like 10. Gradually I got accustomed to the 2700metre altitude in the Himalayan Range where I live.



I then heard about the Inaugural Bhutan International Marathon organized by the Bhutan Olympic Committee (BOC) and decided to enter the Half Marathon event.



Figure 3: Local village children. Photo from BOC website

The event was held on Sunday 23rd February starting outside the village of Punakha and finishing at the beautiful Punakha Dzong, A formal Buddhist ceremony was held prior to the race start, along with traditional suja (butter tea) and sweet rice. 136 people competed in the Half Marathon and 78 in the full, with participants from about 20 different countries.

The route was spectacular and took us along dusty uneven roads, through villages and across Bhutan's longest suspension bridge. Thankfully the final 5 km was on the bitumen, although there was a gradual incline the entire way.

As I had been training at over 2500 metres altitude and the race was at about

1350metres, I'm sure that helped me. It would certainly have been an advantage over fellow participants who travelled from other countries.

Although the course was tough and I ran my slowest Half Marathon, none of



Figure 2: Punakha Dzong, the Finish

that mattered. As it turned out I came second, but that was just a bonus.

It was the experience that counted, including being spurred on at the end by Bhutan's, Prince Jigyel on his bicycle shouting out, "Great run!" It was such a unique place to run and a wonderful atmosphere. How lucky I am to be in Bhutan!

I'm looking forward to returning to the athletics track at Doncaster and just maybe, with 'altitude training', I'll stay in front of all those men!

Elizabeth Grover (Doncaster Masters Athletics) AVID Volunteer, Bhutan



Figure 4: receiving my second place trophy

Half Marathon Results: Taken from the BOC website Men

IVICII			
Place	Name		Time
1st	Tshewang Dorji	Royal Bhutan Guard	1:18:47
2nd	Sonam Wangdi	Royal Bhutan Army	1:18:53
3rd	Tshering Wangchuk	Royal Bhutan Guard	1:20:58
4th	Dechen Dorji	Royal Bhutan Army	1:21:23
5th	Phurpa Wangdi	Royal Bhutan Army	1:21:49

Women

Place	Name		Time
1st	Nima Lhazin	Royal Bhutan Police	1:41:26
2nd	Elizabeth Grover	Australia	1:51:26
3rd	Phub Dem	Bhutan	1:56:02
4th	Yeshi Lhamo	Royal Bhutan Police	1:59:23
5th	Sarah Paulin	Germany	2:02:14







Wal Shephard Trophy for winning M60-64 800m - Colin Page Michael O'Neil Trophy - Best A/G 1500m Alan Cook 91.4% M50-54

WOMENS RESULTS

	Meter Dash					
1	Sophie Todorov	W39	YRA	9.20	0.2	77.07%
2	Nicole Gunn	W35	KSB	9.70	0.2	71.34%
3	Melissa Gillick	W39	VMA	10.54	0.2	67.27%
W	45-49					
1	Sonya Pollard	W47	VMA	8.71	0.4	88.98%
2	Karen Carah	W45	BOH	8.88	0.4	85.47%
3	Tracey Carpenter	W47	VMA	9.40	0.4	82.45%
4	Linda Buttigieg	W49	WAV	9.42	0.4	84.08%
5	Tracey Howse	W48	VMA	10.96	0.4	71.44%
W	50-54					
1	Vicki Charles	W51	GHY	10.18	NWI	79.37%
W!	55-59					
1	Leanne Monk	W57	VMA	9.53	NWI	90.03%
2	Christine Bridle	W56	WAV	9.60	NWI	88.54%
We	60-64					
1	Donna Clarke	W60	VMA	10.21	NWI	86.48%
2	Kay Burnie	W61	VMA	10.58	NWI	84.22%
W	70-74					
1	Jan Morrey	W74	VMA	10.72	NWI	94.87%
W	75-79					
	Anna Hunt	W75	VMA	DNF		
	00 Meter Dash 35-39					
1	Sophie Todorov	W39	YRA	14.51	2.2	74.84%
2	Melissa Gillick	W39	VMA	16.79	2.2	64.68%
W	10-44					
1	Sherry Gathercole	W43	CORIO	13.88	2.2	81.92%
W	15-49					
1	Linda Buttigieg	W49	WAV	14.97	2.2	81.03%
2	Tracey Carpenter	W47	VMA	15.03	2.2	79.04%
3	Tracey Howse	W48	VMA	17.33	2.2	69.24%
W	50-54					
1	Cathy Orelli	W52	CHIL	15.87	2.4	78.89%
2	Vicki Charles	W51	GHY	16.06	2.4	77.15 %
	55-59					
1	Leanne Monk	W57	VMA	14.71	2.4	89.46%
2	Christine Bridle	W56	WAV	15.21	2.4	85.67%
3	Gillian Hayden	W57	VMA	19.33	2.4	68.08%



W60-64					
1 Donna Clarke	W60	VMA	16.11	1.8	84.11%
2 Kay Burnie W65-69	W61	VMA	17.17	1.8	79.62%
1 Beverley Learmont W70-74	W65	VMA	17.90	1.8	79.27%
1 Jan Morrey W75-79	W74	VMA	16.89	1.8	92.66%
1 Shirley Coppock	W77	VMA	25.88	1.8	62.71%
200 Meter Dash W35-39					
1 Sophie Todorov	W39	YRA	32.19	2.3	69.34%
2 Nicole Gunn	W35	KSB	34.33	2.3	62.16%
3 Melissa Gillick <i>W45-49</i>	W39	VMA	37.05	2.3	60.24%
1 Karen Carah	W45	ВОН	29.92	2.3	80.35%
2 Tracey Carpenter	W47	VMA	32.52	2.3	75.62%
3 Tracey Howse W55-59	W48	VMA	40.30	2.3	61.71%
1 Leanne Monk	W57	VMA	31.81	-0.2	86.23%
2 Christine Bridle W60-64	W56	WAV	32.94	-0.2	82.42%
 Donna Clarke 	W60	VMA	33.84	-0.2	83.63%
2 Kay Burnie	W61	VMA	38.64	-0.2	73.96%
400 Meter Run <i>W</i> 35-39					
1 Melissa Gillick <i>W40-44</i>	W39	VMA	1:27.79	59.14%	
1 Talitha Crawford	W42	BOH	62.81	85.34%	
2 Sharon Pedersen	W41	CHIL	65.47	81.03%	
3 Sue Rebesco <i>W45-49</i>	W42	WEST	76.72	69.86%	
1 Tracey Carpenter	W47	VMA	70.04	80.57%	
2 Jodi Chandler	W45	VMA	71.11	77.82%	
3 Michelle King	W49	DIV	72.24	79.69%	
4 Carolyn Huell W50-54	W47	WEST	73.59	76.68%	
1 Jay Wright	W54	MAL	77.05	78.39%	
2 Cathy Orelli W55-59	W52	CHIL	77.70	76.27%	
1 Christine Bridle W60-64	W56	WAV	76.05	80.91%	
1 Janet Holmes W65-69	W60	VMA	1:26.75	73.56%	
1 Rhonda Trengrove	W66	VMA	2:03.96	54.57%	
2 Vicki Thompson	W68	VMA	2:25.36	47.98%	
800 Meter Run	.,				
<i>W35-39</i> 1 Anna Kasapis	W36	APS	2:19.39	81.27%	
W45-49					
1 Carolyn Huell	W47	WEST	2:45.21	74.95%	
2 Jodi Chandler	W45	VMA	2:47.82	72.56 %	



W	50-54				
1	Janine Higham	W53	ESS	2:45.98	79.53%
2	Heather Kennedy	W51	WEST	2:54.95	73.53%
3	Pam Tindal	W54	VMA	3:01.15	73.84%
4	Jay Wright	W54	MAL	3:13.09	69.28%
W	60-64				
1	Janet Holmes	W60	VMA	3:20.59	72.69 %
W	70-74				
1	Jeanne Bryan	W71	VMA	3:42.81	81.94%
W	75-79				
1	Pam Mews	W79	VMA	6:36.64	56.34%
15	500 Meter Run				
W.	35-39				
1	Anna Kasapis	W36	APS	4:49.12	82.34%
2	Melissa Gillick	W39	VMA	6:44.70	60.17%
W	40-44				
1	Talitha Crawford	W42	ВОН	5:08.74	81.33%
2	Helen Bryan	W43	MEN	5:30.28	76.92%
3	Carolyn Tonelli	W41	KSB	5:31.37	74.93%
4	Sharon Rankin	W42	WEST	5:42.04	73.41%
5	Francesca Reid	W44	GHY	6:13.78	68.77%
	45-49				
1	Carolyn Huell	W47	WEST	5:25.52	81.86%
2	Pia Hunter	W47	ВОН	5:34.85	79.58%
3	Jodi Chandler	W45	VMA	5:54.67	73.34%
	50-54	\//F2	Ecc	F 47 00	02 (50)
1	Janine Higham	W53	ESS	5:47.98	82.65%
2	Heather Kennedy	W51	WEST	6:05.36	76.69%
	Lesley Grimes	W53	VMA OSC	6:09.64	77.81%
4	Tamami Holmes 55-59	W53	USC	6:32.36	73.30%
1	Helen Stanley	W58	VMA	5:56.07	86.49%
2	Julie Hertz	W56	VMA	7:41.87	64.84%
	50-64	W 30	¥747A	7.41.07	04.04/0
1	Marlene Gourlay	W62	VMA	6:31.44	83.39%
2	Heather Carr	W64	EAG	7:09.02	78.44%
_	65-69	,,,,,,	_,	7.07.02	70.1.70
1	Rhonda Trengrove	W66	VMA	8:48.52	65.70%
2	Vicki Thompson	W68	VMA	10:27.87	57.13%
W	70-74				
1	Jeanne Bryan	W71	VMA	7:13.87	86.97%
W	75-79				
1	Pam Mews	W79	VMA	14:02.25	52.02%
50	000 Meter Run				
	40-44				
1	Kirsten Jackson	W44	WAV	19:07.24	81.30%
2	Carolyn Tonelli	W41	KSB	20:38.05	73.26%
3	Sharon Rankin	W42	WEST	20:57.26	72.76%
_	45-49				, -
1	Carolyn Huell	W47	WEST A	19:59.58	80.51%
2	Kuniko Bowden	W48	MEN	20:34.46	79.21%
3	Pia Hunter	W47	вон	20:55.28	76.94%



RESULTS - VICTORIAN MASTERS TRACK & FIELD CHAMPIONSHIPS						
W50-54						
1 Pam Tindal	W54	VMA	22:32.48	78.14%		
2 Carolyn Rosenbrock W55-59	W52	ANW	23:18.36	73.60%		
1 Helen Stanley	W58	VMA	21:58.28	84.73%		
2 Helen Van Der Nagel	W57	VMA	25:55.33	70.81%		
3 Julie Hertz W60-64	W56	VMA	27:15.66	66.40%		
1 Connie Davy W65-69	W61	VMA	26:35.37	73.14%		
1 Rhonda Trengrove	W66	VMA	32:39.05	64.35%		
2 Vicki Thompson W70-74	W68	VMA	36:59.53	58.68%		
1 Lavinia Petrie	W70	RING	21:48.17	102.97%		
2 Jeanne Bryan W75-79	W71	VMA	26:19.28	86.80%		
1 Judy Wines	W76	VMA	34:19.78	72.92%		
80 Short Hurdles 76.2 W40-44	?cm					
1 Miachelle Deverell	W43	COL	17.10	4.3	67.31%	
300 Long Hurdles 76. W55-59	2cm					
1 Christine Bridle	W56	WAV	67.40	77.66%		
2000 Meter Steeplech W35-39	ase 76.	2cm				
1 Melissa Gillick W40-44	W39	VMA	11:05.94	60.55%		
1 Sharon Pedersen	W41	CHIL	7:24.87	92.08%		
2 Sue Rebesco W45-49	W42	WEST	9:48.79	70.13%		
1 Carolyn Huell	W47	WEST	8:56.72	79.93%		
2 Jodi Ćhandler W50-54	W45	VMA	9:44.40	72.31%		
Vicki Charles W60-64	W51	GHY	DNF			
1 Heather Carr	W64	EAG	10:54.44	80.53%		
High Jump W40-44						
1 Helen Bryan W45-49	W43	MEN	1.25m	68.31%		
1 Linda Buttigieg W55-59	W49	WAV	1.15m	67.65%		
1 Christine Bridle	W56	WAV	1.30m	83.87%		
2 Leanne Monk	W57	VMA	1.15m	75.16%		
Pole Vault W45-49						
1 Linda Buttigieg	W49	WAV	2.60m	70.08%		
Long Jump W35-39						
1 Sophie Todorov	W39	YRA	3.66m	NWI	52.97%	
2 Melissa Gillick W40-44	W39	VMA	2.71m	NWI	39.22%	
1 Sherry Gathercole	W43	CORIO	4.01m	NWI	61.04%	



RESULTS - VICTOR	AN MAST	ERS TRA	CK & FIELD	СНАМРІО	NSHIPS
W45-49					
1 Linda Buttigieg	W49	WAV	3.71m	NWI	61.12%
2 Tracey Howse	W48	VMA	3.20m	NWI	52.03%
W50-54					
1 Jay Wright W55-59	W54	MAL	3.65m	NWI	64.60%
1 Christine Bridle	W56	WAV	3.92m	NWI	71.40%
2 Leanne Monk	W57	VMA	3.86m	NWI	71.48%
W60-64 1 Kay Burnie	W61	VMA	3.15m	NWI	62.13%
W65-69 1 Beverley Learmont	W65	VMA	2.76m	NWI	58.35%
Triple Jump	******	¥141/-1	2.70111	14441	30.33/0
W35-39					
1 Sophie Todorov	W39	YRA	8.19m	NWI	59.35%
W45-49					
1 Linda Buttigieg	W49	WAV	7.50m	NWI	61.73%
W50-54					
1 Jay Wright W55-59	W54	MAL	6.36m	NWI	56.13%
1 Leanne Monk	W57	VMA	8.25m	NWI	76.18%
2 Christine Bridle	W56	WAV	8.05m	NWI	73.18%
Shot Put 4kg					
W35-39					
1 Sophie Todorov	W39	YRA	8.74m	44.30%	
2 Laura McLennan	W37	VMA	7.34m	35.67%	
3 Melissa Gillick	W39	VMA	6.25m	31.68%	
4 Kylie Benbow	W39	VMA	5.61m	28.43%	
W40-44	W/42	CHY	(04:	27 420/	
1 Helen Rainey W45-49	W42	GHY	6.91m	37.43%	
1 Judy Pfanner	W48	VMA	9.79m	61.57%	
2 Linda Buttigieg	W49	WAV	7.66m	49.48%	
3 Tracey Howse	W48	VMA	5.93m	37.30%	
Shot Put 3kg	*****	¥/4//C	3.75111	37.30/0	
W50-54					
1 Michele Knight	W51		7.56m	47.16%	
2 Jay Wright	W54	MAL	7.42m	48.88%	
3 Vicki Charles	W51	GHY	5.93m	36.99%	
W55-59					
1 Christine Bridle	W56	WAV	7.57m	51.81%	
W60-64				- 4 0 40/	
1 Christine Schultz	W63	VMA	9.09m	71.91%	
W65-69 1 Rhonda Dundas	W69	EAG	8.25m	75.4 1%	
W70-74	VV U 7	LAG	0.23111	73.41/0	
1 Beverly Hugo	W74	VMA	5.19m	54.46%	
2 Jane Kinsey	W73	VMA	5.07m	51.68%	
Discus Throw 1kg	1175	V 1 7 W T	3.07111	555/0	
W35-39					
1 Laura McLennan	W37	VMA	19.13m	26.38%	
2 Kylie Benbow	W39	VMA	16.04m	22.77%	
3 Melissa Gillick	W39	VMA	13.38m	19.00%	



W	40-44				
1 W₄	Helen Rainey 45-49	W42	GHY	14.97m	22.26%
1	Judy Pfanner	W48	VMA	33.44m	54.89%
2	Linda Buttigieg	W49	WAV	23.30m	38.92%
W	50-54				
1	Michele Knight	W51		17.20m	29.78%
2	Jay Wright	W54	MAL	16.66m	30.52%
3	Vicki Charles	W51	GHY	15.86m	27.46%
4 W	Christine Dell 55-59	W51	RICH	15.07m	26.10%
1	Dorn Jenkins	W58	MEN	25.59m	50.81%
2	Christine Bridle	W56	WAV	18.08m	34.46%
	60-64				
1 W6	Christine Schultz 65-69	W63	VMA	25.93m	57.52%
1	Rhonda Dundas	W69	EAG	20.18m	52.09%
2 W7	Beverley Learmont 70-74	W65	VMA	15.90m	37.00%
1	Beverly Hugo	W74	VMA	14.15m	42.29%
2	Jane Kinsey	W73	VMA	12.02m	34.82%
_	ammer Throw 4kg	1173	******	12.02	31.02/0
	35-39				
1	Kylie Benbow	W39	VMA	16.22m	26.64%
-	40-44	1137	******	10.22	20.0 1/0
1	Helen Rainey 45-49	W42	GHY	12.64m	22.64%
1	Linda Buttigieg	W49	WAV	34.21m	77.70%
2	Judy Pfanner	W48	VMA	26.98m	59.01%
	•	VV 4 0	VIVIA	20.70111	J7.U1/0
	ammer Throw 3kg 50-54				
1	Vicki Charles	W51	GHY	21.40m	35.40%
2	Christine Dell	W51	RICH	19.06m	31.52%
3	Donna-Marie Elms	W52	PRESTON	15.85m	26.71%
4	Jay Wright 55-59	W54	MAL	14.05m	24.59%
vv:	Dorn Jenkins	W58	MEN	32.22m	61.15%
2	Christine Bridle	W56	WAV	25.83m	47.04%
_	60-64	VV 30	VVAV	23.03111	47.04 /0
1	Christine Schultz	W63	VMA	26.36m	55.92%
-	65-69	1103	VIVIC	20.30111	33.72/0
1	Rhonda Dundas	W69	EAG	28.01m	69.19%
-	70-74	,,,,,	_,		C 7 7 7 7 7 7 7 7 7 7 7 7 7 7 7 7 7 7 7
1	Astrid Rose	W70	VMA	20.16m	51.21%
2	Beverly Hugo	W74	VMA	14.88m	42.60%
3	Jane Kinsey	W73	VMA	13.78m	38.24%
	velin Throw 600gm	•	• • • •		
	35-39				
1	Melissa Gillick	W39	VMA	14.04m	20.56%
-	45-49		• • • •	🗸	
1	Judy Pfanner	W48	VMA	28.94m	53.68%
2	Linda Buttigieg	W49	WAV	22.06m	42.16%
3	Tracey Howse	W48	VMA	16.63m	30.85%



Javelin Throw 500gm W50-54				
1 Michele Knight	W51		20.38m	39.00%
2 Pam Tindal	W54	VMA	17.35m	35.77%
3 Jay Wright	W54	MAL	14.14m	29.15%
W55-59	.,			_,,,,,,,,,,,,,,,,,,,,,,,,,,,,,,,,,,,,,,
1 Christine Bridle	W56	WAV	20.29m	44.11%
Javelin Throw 400gm				
W60-64				
1 Christine Schultz	W63	VMA	18.55m	47.42%
W65-69				
1 Rhonda Dundas	W69	EAG	13.96m	41.39%
W70-74				
1 Jennifer Deravin	W74	VMA	17.01m	58.15%
2 Astrid Rose	W70	VMA	15.65m	47.66%
3 Beverly Hugo	W74	VMA	11.90m	40.68%
4 Jane Kinsey	W73	VMA	11.24m	37.28%
Weight Throw 9.08kg W35-39				
1 Melissa Gillick	W39	VMA	5.97m	34.77%
2 Kylie Benbow	W39	VMA	5.23m	30.46%
W45-49				
1 Linda Buttigieg	W49	WAV	10.20m	73.70%
2 Judy Pfanner	W48	VMA	9.19m	64.86%
Weight Throw 7.26kg W55-59				
1 Dorn Jenkins	W58	MEN	12.16m	74.37%
2 Christine Bridle	W56	WAV	9.50m	55.82%
Weight Throw 5.45kg W60-64				
1 Christine Schultz	W63	VMA	10.57m	61.06%
W65-69				
1 Rhonda Dundas	W69	EAG	11.55m	77.67%
W70-74				
1 Jane Kinsey	W73	VMA	6.89m	52.00%
2 Beverly Hugo	W74	VMA	6.59m	51.32%
1500 Meter Race Walk				
W35-39	W26	DINC	7.07.27	90 439/
1 Sandra Geisler2 Laura McLennan	W36 W37	RING VMA	7:06.37 9:53.19	80.12% 57.88%
3 Nicole Gunn	W37 W35	KSB	10:33.47	53.70%
W40-44	**55	עטט	10.55.47	33.70%
1 Michelle Laufer	W44	COL	7:20.66	82.01%
2 Clare Garganis	W43	COL	10:05.72	59.19%
W45-49				
1 Pia Hunter	W47	ВОН	9:26.97	65.32%
W50-54				
1 Pam Tindal	W54	VMA	7:31.60	87.02%
2 Donna-Marie Elms	W52	PRES	8:26.63	76.24%
3 Robyn Shaw	W52	WEST A	8:38.68	74.47%
W55-59	\\/ \ /\/	\/A4.4	0.52.05	/7 400/
1 Julie Challen	W56	VMA	9:52.85	67.48%



14/4	50-64					
1	Alison Thompson	W61	VMA	8:27.44	82.77%	
	55-69	WO 1	V /V\/-\	0.27.44	02.77/0	
1	Liz Feldman	W65	VMA	8:37.29	84.81%	
2	Celia Johnson	W66	VMA	10:03.77	73.51%	
W7	70-74					
1	Gwen Steed	W71	VMA	9:27.78	83.23%	
2	Beverly Hugo	W74	VMA	11:31.52	71.26%	
W7	75-79					
1	Pam Mews	W79	VMA	14:32.68	61.02%	
2	Valerie Case	W77	VMA	14:45.27	58.24%	
30	000 Meter Race Walk	(
W3	35-39					
1	Sandra Geisler	W36	RING	15:21.88	76.42%	
2	Nicole Gunn	W35	KSB	23:07.67	50.56%	
W۷	10-44					
1	Kylie Irshad	W42	SCA	15:31.86	78.71%	
W5	50-54					
1	Pam Tindal	W54	VMA	15:39.48	86.39%	
2	Donna-Marie Elms	W52	PRES	18:13.44	72.87%	
3	Robyn Shaw	W52	WEST A	18:34.24	71.51%	
	55-59	\\/ \ /\/	\/\\\	20.20.25	// 0 40/	
1	Julie Challen	W56	VMA	20:38.35	66.81%	
	60-64 Heather Carr	W64	EAG	16:41.76	90.14%	
1 2		W62	VMA	18:01.09	90.14% 81.57%	
3	Marlene Gourlay Alison Thompson	W62 W61	VMA VMA	18:17.41	79.46%	
	5-69	VV 0 1	VIVIA	10.17.41	77.40%	
1	Liz Feldman	W65	VMA	18:38.18	81.74%	
2	Celia Johnson	W66	VMA	21:05.31	73.15%	
	70-74	,,,,,	*****	21100101	73.1370	
1	Gwen Steed	W71	VMA	19:50.94	83.15%	
2	Beverly Hugo	W74	VMA	23:30.56	73.45%	
W7	7 5-79					
1	Pam Mews	W79	VMA	31:44.56	59.18%	
2	Valerie Case	W77	VMA	32:24.41	55.97%	
A A I	THE DECLIETE					
	ENS RESULTS					
	Meter Dash					
	5-39					
1	Jacques Butcher	M37	KNOX	7.77	-0.2	84.43%
2	Mark Benbow	M37	VMA	8.34	-0.2	78.66%
	0-44	11.42	\/AAA	7.05	0.2	07 520/
1 2	Stewart Dobrzynski Kurt Golonka	M43	VMA GHY	7.85 7.05	-0.2 -0.2	87.52%
3	Richard Shortt	M44 M42	VMA	7.95 8.08	-0.2 -0.2	87.04%
		M42 M44	GHY	8.80	-0.2	84.28% 78.64%
4 м⊿	Angelo Portelli 5-49	/V\ *1*1	GIII	0.00	-0.2	70.04/0
1	Colin Ritchie	M49	ESS	8.09	-0.6	88.63%
2	Rob Italia	M48	VMA	8.40	-0.6	84.76%
3	Fabrizio Romeo	M46	VMA	10.39	-0.6	67.56%
9	. 35.12.0 1011100		,,,,,,	10.57	0.0	37.30/0



M5	50-54					
1	John Schuijers	M53	COL	8.25	0.3	89.33%
2	Luke De Biasi	M50	VMA	8.26	0.3	87.41%
3	Michael Howse	M53	WOD	8.50	0.3	86.71%
4	Ken Taylor	M51	YRA	8.61	0.3	84.44%
5	Paul Durrant	M52	VMA	8.69	0.3	84.23%
M5	55-59					
1	Wayne Bingham	M59	WEST	8.30	0.4	92.53%
2	Graham Shaw	M56	WEST	8.69	0.4	86.65%
M6	0-64					
1	Paul Turner	M60	CORIO	8.14	-0.1	94.96%
2	Stephen Baird	M63	VMA	8.88	-0.1	88.74%
M6	55-69					
1	Dennis Aspinall	M66	VMA	8.65	-0.1	92.95%
2	Keith Howden	M68	VMA	8.85	-0.1	91.98%
3	Myer Vorchheimer	M69	MAC	10.01	-0.1	81.82%
M7	70-74					
1	Robert Wishart	M72	VMA	8.79	-0.8	95.11%
2	Russell Oakley	M74	VMA	9.75	-0.8	87.08%
3	Ross Kent	M71	VMA	9.79	-0.8	84.78%
4	Anthony Bradford	M74	BEL	10.82	-0.8	78.47%
M7	' 5-79					
1	Graeme Noden	M76	VMA	9.81	-1.4	88.07%
2	Allan Wood	M76	VMA	10.27	-1.4	84.13%
3	Stanley Hunt	M77	VMA	15.33	-1.4	56.88%
M8	30-84					
1	Leo Coffey	M84	VMA	10.22	-1.4	90 92.66%
M8	35-89					
1	James Sinclair	M89	VMA	12.21	-1.4	88.78%
10	00 Meter Dash					
M3	35-39					
1	Brett Maurer	M38	ESS	11.55	2.9	87.53%
2	Jacques Butcher	M37	KNOX	11.93	2.9	84.16%
3	Mark Benbow	M37	VMA	13.69	2.9	73.34%
M4	10-44					
1	Geoffrey Pittman	M40	GHY	11.74	2.9	87.39%
2	Stewart Dobrzynski	M43	VMA	12.09	2.9	86.60%
3	Richard Shortt	M42	VMA	12.89	2.9	80.68%
4	Philip Meilak	M43	WTN	13.15	2.9	79.62 %
5	Angelo Portelli	M44	GHY	13.47	2.9	78.25 %
M4	15-49					
1	Colin Ritchie	M49	ESS	12.26	3.5	88.91%
2	Rob Italia	M48	VMA	12.69	3.5	85.34%
3	Fabrizio Romeo	M46	VMA	17.47	3.5	61.19%
M5	60-54					
1	John Schuijers	M53	COL	12.83	3.4	87.22%
2	Gary Hennessy	M51	COB	13.03	3.4	84.80%
3	Michael Howse	M53	WOD	13.19	3.4	84.84%
4	Paul Durrant	M52	VMA	13.33	3.4	83.42%
5	Ken Taylor	M51	YRA	14.12	3.4	78.26%
M5	55-59					
1	Wayne Bingham	M59	WEST	13.10	2.6	88.78%
2	Graham Shaw	M56	WEST	13.44	2.6	84.90%



Mé	60-64					
1	Paul Turner	M60	CORIO	12.57	4.4	93.08%
2	Philip Rosevear	M64	VMA	13.19	4.4	90.90%
3	Stephen Baird	M63	VMA	13.51	4.4	88.16%
4	Richard Wearmouth	M61	VMA	13.53	4.4	86.99%
5	Graham Ford	M64	DIV	14.50	4.4	82.69%
	55-69					
1	Dennis Aspinall	M66	VMA	13.44	5.5	90.25%
2	Keith Howden	M68	VMA	13.67	5.5	89.83%
3	Myer Vorchheimer	M69	MAC	15.11	5.5	81.73%
4	Alan Bryant	M67	BEL	16.38	5.5	74.48%
	70-74					
1	Robert Wishart	M72	VMA	14.26	2.7	89.20%
2	Ross Kent	M71	VMA	15.28	2.7	82.26%
3	Russell Oakley	M74	VMA	15.41	2.7	84.62%
4	Richard Trembath	M72	VMA	15.61	2.7	81.49%
5	Julian Jacotine	M74	VMA	16.33	2.7	79.85 %
6	Anthony Bradford	M74	BEL	16.75	2.7	77.85%
	' 5-79					
1	Michael Hall	M75	VMA	15.39	3.2	85.77%
2	Graeme Noden	M76	VMA	15.81	3.2	84.69%
3	John Howes	M78	VMA	16.47	3.2	83.67%
4	Allan Wood	M76	VMA	16.58	3.2	80.76%
M8	30-84					
1	Leo Coffey	M84	VMA	16.64	3.2	91.47%
2	Don McLean	M80	VMA	18.62	3.2	76.26%
	35-89					
1	James Sinclair	M89	VMA	19.23	3.2	86.74%
20	00 Meter Dash					
	35-39					
1	Brett Maurer	M38	ESS	23.47	-0.3	87.39%
2	Jacques Butcher	M37	KNOX	25.36	-0.3	80.24%
	10-44	11137	Tarto.	25.50	0.5	00.2 1/0
1	Geoffrey Pittman	M40	GHY	23.91	-0.3	87.12%
2	Kurt Golonka	M44	GHY	25.25	-0.3	84.99%
3	Stewart Dobrzynski	M43	VMA	25.53	-0.3	83.43%
4	Richard Shortt	M42	VMA	26.61	-0.3	79.44%
5	Angelo Portelli	M44	GHY	29.27	-0.3	73.32%
	15-49		.			7010_70
1	Colin Ritchie	M49	ESS	25.59	+0.0	86.95%
2	Darren Arthur	M48	VMA	26.59	+0.0	83.08%
3	Rob Italia	M48	VMA	26.81	+0.0	82.39%
4	Fabrizio Romeo	M46	VMA	39.60	+0.0	55.00%
	50-54					
1	John Schuijers	M53	COL	26.78	-0.1	85.44%
2	Norman Maguire	M53	ESS	27.63	-0.1	82.81%
3	Michael Howse	M53	WOD	27.74	-0.1	82.48%
4	Paul Durrant	M52	VMA	28.27	-0.1	80.40%
5	Ken Taylor	M51	YRA	33.38	-0.1	67.62%
	55-59	. = •		- · - -		 , .
1	Robert Mayston	M57	SAN	25.75	+0.0	91.34%
2	Andrew Watts	M58	WAV	26.62	+0.0	88.96%



Mé	50-64					
1	Paul Turner	M60	CORIO	26.99	NWI	88.92%
2	Kenneth Carter	M61	COB	55.15	NWI	43.79%
	Stephen Baird	M63	VMA	DNF		
Mé	55-69					
1	Keith Howden	M68	VMA	28.42	0.3	89.34%
2	Dennis Aspinall	M66	VMA	28.55	0.3	87.53%
3	Myer Vorchheimer	M69	MAC	34.53	0.3	74.11%
4	Michael Orelli	M69	CHIL	45.09	0.3	56.75%
M7	70-74					
1	Robert Wishart	M72	VMA	28.96	0.3	91.85%
2	Russell Oakley	M74	VMA	33.10	0.3	82.93%
3	Ross Kent	M71	VMA	34.11	0.3	76.81%
4	Anthony Bradford	M74	BEL	36.61	0.3	74.98%
M7	75-79					
1	Michael Hall	M75	VMA	33.88	0.7	82.35%
1	John Howes	M78	VMA	33.88	0.7	86.63%
3	Graeme Noden	M76	VMA	35.00	0.7	81.06%
4	John Aughey	M76	VMA	36.84	0.7	77.01%
5	Allan Wood	M76	VMA	60.35	0.7	47.01%
	30-84					
1	Leo Coffey	M84	VMA	37.09	0.7	89.54%
2	Don McLean	M80	VMA	41.11	0.7	73.95%
M8	35-89					
1	James Sinclair	M89	VMA	43.23	0.7	91.09%
40	00 Meter Run					
	35-39					
1	Brett Maurer	M38	ESS	53.50	85.05%	
2	Aaron Little	M38	STK	56.66	80.30%	
	Joseph Lynch	M38	STK	DNF		
MΔ	10-44					
1	Kurt Golonka	M44	GHY	56.73	83.75%	
2	Richard Shortt	M42	VMA	59.69	78.47%	
3	Angelo Portelli	M44	GHY	70.89	67.02%	
M	15-49					
1	Paul Skipper	M45	COL	56.73	84.36%	
2	Peter McDonald	M48	VMA	58.53	83.46%	
3	Rob Italia	M48	VMA	58.90	82.94%	
4	David Lenehan	M46	EUREKA	61.95	77.77%	
M5	50-54					
1	Allan Cook	M51	WEST	55.22	90.29%	
2	John Schuijers	M53	COL	60.62	83.34%	
M5	55-59					
1	Robert Mayston	M57	SAN	57.16	90.73%	
ME	0-64					
1	Peter Lamb	M64	BEL	63.38	85.53%	
2	Gregory Moore	M61	VMA	74.18	71.72%	
3	Philip Rosevear	M64	VMA	78.36	69.18%	
Me	55-69					
1	Dennis Aspinall	M66	VMA	64.89	85.34%	
2	Michael Orelli	M69	CHIL	1:52.67	51.52%	
M7	70-74					
1	Richard Trembath	M72	VMA	75.05	81.63%	
2	Russell Oakley	M74	VMA	77.03	82.71%	



3 Anthony Bradford	M74	BEL	1:29.77	70.97%
M75-79				
1 Maxwell Brook	M77	VMA	1:23.26	80.80%
2 Michael Hall	M75	VMA	1:24.53	76.90%
3 John Aughey	M76	VMA	1:25.52	77.32%
M80-84				
1 Don McLean	M80	VMA	1:37.97	72.47%
800 Meter Run				
M35-39		c=1.4	0 00 50	0.4.4=0/
1 Aaron Little	M38	STK	2:08.53	81.17%
M40-44				
1 Campbell Mclennan	M41	DAC	2:06.43	84.90%
2 Andrew Preston	M42	BALL H	2:16.32	79.45%
3 Kurt Golonka	M44	GHY	2:31.30	72.91%
	M41			
		VMA	2:37.85	68.00%
5 Angelo Portelli	M44	GHY	2:58.33	61.86%
M45-49				
1 John Gilbert	M48	WTN	2:15.42	84.38%
2 Peter McDonald	M48	VMA	2:20.05	81.59%
3 Rob Italia	M48	VMA	2:35.15	73.65%
4 Fabrizio Romeo	M46	VMA	2:52.36	65.16%
M50-54				
1 Allan Cook	M51	WEST	2:01.39	96.61%
2 David Ayers	M50	BOH	2:19.01	83.67%
3 Colm Rothery	M54	VMA	2:21.77	84.83%
4 Tony Dell	M51	RICH	2:36.17	75.09%
,	141.2 1	RICH	2.30.17	73.07/0
M55-59				
1 Rob Wendel	M56	DIV	2:27.29	83.01%
M60-64				
1 Colin Page	M60	VMA	2:29.25	84.60%
2 Alan Hammond	M60	WEST	2:37.10	80.37%
3 Kenneth Carter	M61	COB	5:15.88	40.28%
				40.20/0
Peter Lamb	M64	BEL	DNF	
M65-69				
 Michael Orelli 	M69	CHIL	4:06.97	55.47%
M70-74				
1 Richard Trembath	M72	VMA	3:03.27	77.90%
2 Russell Oakley	M74	VMA	3:08.54	78.14%
3 John Hertz	M74	VMA	3:54.41	62.85%
	/V\/ 4	VIVIA	3.34.41	02.03%
M75-79				
 Maxwell Brook 	M77	VMA	3:24.25	75.76 %
2 John Aughey	M76	VMA	3:46.32	67.24%
M80-84				
1 Don McLean	M80	VMA	4:09.79	65.25%
2 Colin Silcock-Delaney	M81	VMA	5:39.67	00.2070
_	MOT	VIVIA	3.37.07	
1500 Meter Run				
M35-39				
1 Adam Knowles	M36	WEST	4:31.0h	77.76%
2 Darren Hartland	M39	VMA	5:03.0h	71.69%
M40-44			2.33.311	
	AA 44	DAC	4.20.25	OE 440/
1 Campbell Mclennan	M41	DAC	4:20.3h	85.11%
2 Andrew Thomas	M41	STK	4:23.0h	84.23%
3 Antonio Russo	M42	GHY	4:25.9h	84.11%
4 Angelo Portelli	M44	GHY	5:57.3h	63.81%



M45-49				
1 Paul Wilson	M46	OSC	4:30.12	86.01%
2 Timothy Thomas	M49	MUU	4:49.39	82.51%
3 Fabrizio Romeo	M46	VMA	5:56.77	65.12%
M50-54				
1 Allan Cook	M51	WEST	4:25.70	91.49%
2 Peter Cowell	M50	BGO	4:55.98	81.43%
3 Ross Carter	M54	GHY	5:22.31	77.43%
4 Stephen Murphy	M53	ESS	6:50.32	60.29%
M55-59			. 50.40	4.4.000/
1 Mark Beavis	M57	YRA	6:58.19	61.22%
M60-64	1160	WECT	F-24 / 2	04 (40/
1 Alan Hammond	M60	WEST	5:21.63	81.64%
2 Gregory Moore3 Ron Scholes	M61 M60	VMA COL	5:29.47	80.34%
4 David Jones	M63	ESS	5:41.01	77.00% 75.09%
M65-69	MOS	E33	5:58.12	75.09%
1 Michael Orelli	M69	CHIL	8:04.76	58.28%
M70-74	14107	CITIL	0.04.70	J0.20%
1 Norman Franzi	M70	VMA	6:13.22	76.34%
2 Ralph Bennett	M72	VMA	6:22.92	76.72%
3 John Hertz	M74	VMA	8:08.76	62.03%
M75-79		*****	0.00.70	02.0070
1 Maxwell Brook	M77	VMA	6:58.12	75.73%
2 Brian Mee	M76	VMA	7:07.80	73.00%
M80-84				
1 Peter Le Get	M80	VMA	7:32.13	73.06%
5000 Meter Run				
M30-34				
1 Roland Burke	M33	ESS	17:41.60	72.14%
M35-39				
 Darren Hartland 	M39	VMA	17:58.34	73.73%
2 Dino Imbriano	M39	STK	18:27.06	71.82%
M40-44			4 - 40 00	-0.0 40/
1 David Velten	M42	MEN	17:19.29	78.24%
2 Anthony Whitby	M40	BOH	18:01.58	74.06%
3 Angelo Portelli	M44	GHY	22:13.64	61.91%
M45-49 1 James Atkinson	M48	WAV	17:24.96	01 51%
2 Paul Beauvais	M47	RICH	18:04.52	81.51% 77.92%
3 Mark Clarence	M47 M45	KNOX	18:32.19	74.80%
4 Mal Grimmett	M48	VMA	20:24.21	69.57%
M50-54	МНО	¥ / Y V	20.24.21	07.5770
1 Peter Cowell	M50	BGO	17:35.19	82.02%
2 Philip Van Dueren	M54	MUU	17:45.18	83.95%
3 Scott Lawrence	M52	OSC	18:07.46	80.89%
4 Barry Whittle	M54	VMA	20:47.17	71.70%
5 Stephen Murphy	M53	ESS	24:24.65	60.55%
M55-59				
1 Andrew Tunne	M55	вон	22:05.62	68.02%
Joseph Campisi	M56	STK	DNF	
M60-64				
1 Charles Chambers	M60	BGO	18:36.91	84.27%
2 Alan Hammond	M60	WEST	19:37.97	79.90%



RESULTS - VICTORIAN MASTERS TRACK & FIELD CHAMPIONSHIP	RESULTS -	- VICTORIAN	MASTERS	TRACK &	FIELD	CHAMPIONSHIPS
--	-----------	-------------	----------------	---------	-------	---------------

2	Dan Cahalas	M60	COL	20.42 42	77 450/	
3 4	Ron Scholes Ernie Stewart	M60 M63	OAK	20:12.13	77.65%	
5	David Jones	M63	ESS	21:33.62 21:57.99	74.72% 73.34%	
	5-69	14/02	ESS	21.37.99	73.34/0	
1	Gary Stewart	M68	VMA	20:39.65	81.65%	
2	Robin Broberg	M65	DIV	21:34.77	76.02%	
3	Ron Cracknell	M67		22:06.63		
_			VMA		75.58%	
4	Michael Orelli	M69	CHIL	28:18.13	60.23%	
 **7	Peter Moore	M65	RICH	DNF		
	5-79 Prian Mag	1176	\/A A A	24.20.74	71 610/	
1	Brian Mee	M76	VMA	26:20.76	71.61%	
2	A.J Cravana	M75	VMA	26:23.49	70.22%	
	0-84			27 50 45	72 450/	
1	Peter Le Get	M80	VMA	27:59.15	73.45%	
2	Colin Silcock-Delaney	M81	VMA	36:22.11	57.96%	
11	O Short Hurdles 99.	1cm				
M3	0-34					
1	David Ancrum	M30	ESS	15.69	0.7	81.07%
M3	5-39					
1	Brad Krawczyk	M38	KNOX	15.88	0.7	83.50%
2	Jacques Butcher	M37	KNOX	20.08	0.7	65.44%
M4	5-49					
1	Keith McGuffie	M48	VMA	20.61	0.7	69.97%
10	00 Short Hurdles 91.	4cm				
	0-54					
1		M50	VMA	15.62	1.6	84.83%
-	5-59	71130	7776-1	13.02	1.0	0 1.03/0
1	Gregory Champion	M59	DIV	20.31	1.6	73.71%
	• ,		DIV	20.51	1.0	73.71/0
	0 Short Hurdles 84c	m				
	0-64	117.4	DIV	20.72	4.7	72.070/
1		M64	DIV	20.62	1.6	73.96%
	Short Hurdles 76.20	cm				
Μ7	5-79					
1	Maxwell Brook	M77	VMA	21.25	4.3	67.25%
40	00 Long Hurdles 91.4	łcm				
	5-49					
1	Paul Skipper	M45	COL	68.11	78.74%	
	en 400 Long Hurdles					
	0-54	O ICIII				
1	John Schuijers	M53	COL	68.56	85.34%	
	_		COL	00.50	03.34/0	
	en 300 Long Hurdles	/6.ZCIII				
	0-64	117.4	DIV/	F2 0/	02.420/	
	Graham Ford	M64	DIV	52.96	83.12%	
	en 300 Long Hurdles	68.6cm				
Μ7	0-74					
1	Richard Trembath	M72	VMA	59.96	82.02%	
M7	75-79					
1	Maxwell Brook	M77	VMA	74.17	73.51%	
30	000 Meter Steeplech	ase 91.4c	m			
	0-44					
1	Andrew Scott	M40	HAIL	10:36.72	81.26%	
2	Grant Simpson	M44	BEL	10:39.56	83.93%	
	F = -			· · - -		



3	Angelo Portelli	M44	GHY	14:39.26	61.05%	
4	Christopher Crennan	M41	VMA	15:16.05	57.01%	
	15-49					
1	Fabrizio Romeo	M46	VMA	15:17.97	59.54%	
2	Keith McGuffie	M48	VMA	15:24.5h	60.17%	
M5	0-54					
1	Tony Dell	M51	RICH	13:56.45	68.24%	
Me	en 2000 Meter Steep	olechase	76.2cm			
	0-64					
1	Alan Hammond	M60	WEST	8:42.95	74.61%	
2	Gregory Moore	M61	VMA	9:21.28	71.14%	
M6	5-69					
1	Peter Moore	M65	RICH	8:52.63	81.77%	
M7	' 5-79					
1	Maxwell Brook	M77	VMA	11:05.84	81.74%	
2	Barry Murley	M75	DAC	11:53.53	73.74%	
M8	80-84					
1	Colin Silcock-Delaney	M81	VMA	16:23.00	59.73	
Lc	ong Jump					
	15-39					
1	Brad Krawczyk	M38	KNOX	6.35m	NWI	77.06%
2	Jacques Butcher	M37	KNOX	5.57m	NWI	66.87%
3	Shane Benbow	M38	VMA	4.14m	NWI	50.24%
M4	10-44					
1	Justin Hanrahan	M44	MEN	6.02m	NWI	78.28%
2	Stewart Dobrzynski	M43	VMA	5.46m	NWI	70.18%
3	Philip Meilak	M43	WTN	4.42m	NWI	56.81%
M4	5-49					
1	Rob Italia	M48	VMA	4.87m	NWI	66.53%
2	Keith McGuffie	M48	VMA	4.16m	NWI	56.83%
3	Fabrizio Romeo	M46	VMA	3.73m	NWI	49.73%
M5	0-54					
1	Luke De Biasi	M50	VMA	5.70m	1.6	79.94%
2	Ken Taylor	M51	YRA	4.16m	4.5	59.09%
	55-59					
1	Wayne Bingham	M59	WEST	4.15m	1.4	65.87%
2	Gregory Champion	M59	DIV	3.58m	4.1	56.83%
	0-64					
1	Peter Lamb	M64	BEL	4.28m	NWI	73.29%
2	Graham Ford	M64	DIV	4.09m	NWI	70.03%
3	John Neale	M63	PRES	2.88m	NWI	48.57%
	5-69 	11/0	3744.4	4.22	NIVA/I	77 220/
1	Keith Howden	M68	VMA	4.23m	NWI	77.33%
2	Myer Vorchheimer	M69	MAC	3.36m	NWI	62.45%
3	Alan Bryant	M67	BEL	3.23m	NWI	58.09%
M/ 1	'5-79 Graeme Noden	M76	VMA	3.96m	NWI	83.72%
2	Maxwell Brook	M76 M77	VMA VMA	3.96III 3.05m	NWI	65.73%
3	Allan Wood	M77 M76	VMA VMA	2.99m	NWI	63.21%
J	Allan WUUU	/V\/ U	V /VIA	۲.۶۶۱۱۱	14441	U3.Z1/0



High Jump M35-39					
1 Brad Krawczyk	M38	KNOX	1.70m	75.22 %	
2 Mark Benbow M40-44	M37	VMA	1.45m	63.60%	
1 Paul Schofield	M40	DIV	1.75m	78.83%	
2 Stewart Dobrzynski	M43	VMA	1.65m	76.74%	
3 Grant Simpson	M44	BEL	1.45m	68.08%	
M45-49					
1 Keith McGuffie	M48	VMA	1.30m	63.73%	
2 Fabrizio Romeo	M46	VMA	1.15m	55.02%	
M50-54					
1 Luke De Biasi	M50	VMA	1.60m	80.00%	
2 Ken Taylor	M51	YRA	1.30m	65.66%	
M55-59					
1 Mark Cauchi	M56	OAK	1.25m	66.84%	
2 Gregory Champion	M59	DIV	1.20m	66.30%	
M60-64 1 Graham Ford	M64	DIV	1.25m	73.53%	
2 John Neale	M64 M63	PRES	1.25III 1.15m	73.33% 66.86%	
M70-74	MOS	FKL3	1.13111	00.00%	
1 Anthony Bradford	M74	BEL	1.00m	67.57%	
M75-79	7117 -	DLL	1.00111	07.57/0	
1 Allan Wood	M76	VMA	1.05m	72.92%	
M85-89				,,	
1 Sydney Elks		VMA	0.90m	36.73%	
Triple Jump					
M35-39					
1 Shane Benbow	M38	VMA	6.12m	NWI	35.05%
M40-44					
1 Stewart Dobrzynski	M43	VMA	10.81m	NWI	65.67%
M45-49					
1 Rob Italia	M48	VMA	9.47m	NWI	61.25%
M50-54		37444	44.04	\ D.471	
1 Luke De Biasi	M50	VMA	11.04m	NWI	
M55-59	ME7	CACEV	9.11m	NIVAZI	(((00/
1 Paul Olsson M60-64	M57	CASEY	9.11111	NWI	66.69%
1 John Neale	M63	PRES	5.89m	NWI	47.31%
M65-69	71103	TILLS	3.07111	14441	77.31/0
1 Myer Vorchheimer	M69	MAC	7.75m	NWI	68.89%
2 Alan Bryant	M67	BEL	7.53m	NWI	64.64%
M70-74					
1 Julian Jacotine	M74	VMA	8.35m	NWI	81.46%
M80-84					
1 Leo Coffey	M84	VMA	8.80m	NWI	106.67%
Men Pole Vault					
M50-54					
1 Christopher Boylen	M50	COL	3.45m	70.99%	
2 Tony Dell	M51	RICH	1.70m	35.49%	73.31%
M60-64					
1 John Neale	M63	PRES	1.70m	43.15%	
M65-69					



DECLIITS.	- VICTODIAN	MACTEDS	TDACK &	FIEL D	CHAMPIONSHIPS
KEOULIO.	- VICTORIAN	WASIERS	IKACKŒ	LIELD	CHAMPIONSHIPS

 George Schillinger 	M68	ВОН	2.90m	80.78%
M70-74				
1 Jim Poulter	M72	DAC	2.45m	74.02%
Shot Put 7.26kg				
M30-34				
1 Warren Benbow	M32	VMA	11.27m	48.75%
M35-39				
1 Shane Benbow	M38	VMA	12.12m	53.27%
M40-44	11.44	LCD	12.04	E0 040/
1 Marco Tonelli	M41	KSB	12.91m	58.26%
2 Matthew Hall	M42	IVAN	10.56m	48.42%
3 David de Vries	M44	KSB	8.84m	41.86%
M45-49	MAE	DINC	12.04	EZ 07%
1 Patrick Carroll2 Fabrizio Romeo	M45 M46	RING	12.04m 8.61m	57.97%
		VMA		42.31%
3 Stephen Wright	M47	СОВ	7.96m	39.94%
Men Shot Put 6kg				
M50-54		654	40.07	F7 3/0/
1 Caryl Ginders	M53	GPA	10.87m	57.36%
2 Peter Wrzuszczak	M53	BEL	9.70m	51.19%
M55-59	1157	WEST	42.20	70.040/
1 Stan Peska	M57	WEST	12.29m	70.84%
2 Mark Cauchi	M56	OAK	7.99m	45.01%
Men Shot Put 5kg				
M60-64				
1 Roger Glass	M63	VMA	9.07m	54.31%
2 John Neale	M63	PRES	8.20m	49.10%
3 Kenneth Carter	M61	СОВ	7.44m	42.03%
M65-69				
1 Peter Young	M67	VMA	11.09m	75.39%
2 Geoffrey Chambers	M67	VMA	8.62m	58.60%
3 Myer Vorchheimer	M69	MAC	7.76m	56.60%
Men Shot Put 4kg				
M70-74				
1 Didimo Tonelli	M70	KSB	9.47m	53.32%
2 David Wookey	M70	VMA	8.11m	45.66%
3 Errol Amerasekera	M70	WAV	7.81m	43.98%
4 Anthony Bradford	M74	BEL	6.86m	43.28%
5 Tom Leong	M72	VMA	6.79m	40.42%
6 Geo. Christotodoulou	M74	VMA	6.73m	42.46%
M75-79				
1 George Knight	M77	VMA	6.51m	45.18%
2 George Simons	M78	VMA	6.15m	44.12%
Men Shot Put 3kg				
M80-84				
1 Robert Soulsby	M80	VMA	5.12m	34.29%
M85-89				
1 Russell Clark		VMA	5.92m	25.61%
Discus Throw 2kg				
M30-34				
1 Warren Benbow	M32	VMA	32.32m	43.63%
M35-39				
1 Shane Benbow	M38	VMA	35.26m	47.60%



1 Marco Tonelli M41 KSB 38.83m 52.92% 2 Matthew Hall M42 IVAN 34.85m 47.96% 3 David de Vries M44 KSB 27.39m 38.44% M45-49 1 Shawn Hennig M46 MEN 33.37m 48.20% 2 Stephen Wright M47 COB 21.78m 32.08% 3 Fabrizio Romeo M46 VMA 18.70m 27.01% Men Discus Throw 1.5kg M50-54 1 Peter Wrzuszczak M53 BEL 30.43m 43.41% 2 Philip Robinson M54 KSB 28.96m 42.11% 3 Caryl Ginders M53 GPA 28.69m 40.93% M55-59 1 Stan Peska M57 WEST 33.93m 52.90% 2 Mark Cauchi M56 OAK 26.40m 40.13% Men Discus Throw 1kg M60-64 1 John Neale M63 PRES 29.33m 47.38% 2 Graham Ford M64 DIV 27.43m 45.30% 3 Kenneth Carter M61 COB 26.34m 40.77% 4 Roger Glass M63 VMA 23.84m 38.51% M65-69 1 Peter Young M67 VMA 28.37m 50.21% M70-74 1 Didimo Tonelli M70 KSB 27.44m 52.33% 2 Errol Amerasekera M70 WAV 25.05m 47.77% 3 David Wookey M70 VMA 21.79m 41.55% M75-79 1 George Knight M77 VMA 19.16m 44.58% 2 George Simons M78 VMA 13.02m 17.58% M85-89 1 Russell Clark M70 VMA 19.16m 44.58% 1 Jim Davy OAK 13.27m 17.91% 2 Robert Soulsby M80 VMA 13.02m 17.58% M30-34 1 Warren Benbow M32 VMA 29.03m 33.47% M35-39 1 Shane Benbow M32 VMA 29.03m 33.47% M35-39 1 Shane Benbow M38 VMA 20.65m 44.95% M45-49 1 Stan Grant M46 WOD 23.98m 33.40% 2 Keith McGuffie M48 WMA 22.72m 32.95% M45 Stephen Wright M47 COB 20.98m 29.81% 49.85% M45 Stephen Wright M47 COB 20.98m 29.81% 49.85% M46 Stephen Wright M46 VMA 18.45m 25.70%	2 Donald Elgin M40-44	M38	SAN	33.76m	45.57%
2 Matthew Hall M42 KSB 27.39m 38.44% M45-49 3 David de Vries M44 KSB 27.39m 38.44% M45-49 1 Shawn Hennig M46 MEN 33.37m 48.20% 2 Stephen Wright M47 COB 21.78m 32.08% 3 Fabrizio Romeo M46 VMA 18.70m 27.01% Men Discus Throw 1.5kg M50-54 1 Peter Wrzuszczak M53 BEL 30.43m 43.41% 2 Philip Robinson M54 KSB 28.96m 42.11% 3 Caryl Ginders M53 GPA 28.69m 40.93% M55-59 1 Stan Peska M57 WEST 33.93m 52.90% 2 Mark Cauchi M56 OAK 26.40m 40.13% Men Discus Throw 1kg M60-64 1 John Neale M63 PRES 29.33m 47.38% 2 Graham Ford M64 DIV 27.43m 45.30% 3 Kenneth Carter M61 COB 26.34m 40.77% M65-69 1 Peter Young M67 VMA 38.71m 64.97% M70-74 1 Didimo Tonelli M70 KSB 27.44m 52.33% 3 David Wookey M70 VMA 28.37m 50.21% M70-74 1 Didimo Tonelli M70 KSB 27.44m 52.33% 3 David Wookey M70 VMA 21.79m 41.55% 4 George Christotodoulou M74 VMA 20.63m 43.86% 3 David Wookey M70 VMA 21.79m 41.55% M75-79 1 George Knight M77 VMA 19.74m 39.69% M75-79 1 George Knight M77 VMA 19.74m 39.69% M85-89 1 Russell Clark M77 VMA 13.02m 17.58% M80-84 1 Jim Davy OAK 13.27m 17.91% 2 George Simons M78 VMA 13.02m 17.58% M80-84 1 Jim Davy OAK 13.27m 17.91% 2 Robert Soulsby M80 VMA 13.02m 17.58% M80-84 1 Jim Davy OAK 13.27m 17.91% 2 Robert Soulsby M80 VMA 29.03m 33.47% M35-39 1 Russell Clark VMA 29.03m 33.47% M35-39 1 Shane Benbow M38 VMA 26.05m 31.43% M40-44 1 Ben Hodgens M42 GHY 34.86m 44.99% 2 David de Vries M44 KSB 33.55m 44.99% 2 David de Vries M44 KSB 33.55m 44.99% 2 Solephen Wright M46 WOD 23.98m 33.40% 29.98m 35.40% 29.88m 29.88% 35.50% 29.88m 29.88% 35.50% 29.88m 29.88% 29.		M41	KSB	38.83m	52.92%
3 David de Vries M45-49 1 Shawn Hennig M46 MEN 33.37m 48.20% 2 Stephen Wright M47 COB 21.78m 32.08% 3 Fabrizio Romeo M46 VMA 18.70m 27.01% Men Discus Throw 1.5kg M50-54 1 Peter Wrzuszczak M53 BEL 30.43m 43.41% 2 Philip Robinson M54 KSB 28.96m 42.11% 3 Caryl Ginders M53 GPA 28.69m 40.93% M55-59 1 Stan Peska M57 WEST 33.93m 52.90% 2 Mark Cauchi M56 OAK 26.40m 40.13% Men Discus Throw 1kg M60-64 1 John Neale M63 PRES 29.33m 47.38% M60-64 1 John Neale M64 DIV 27.43m 45.30% 3 Renneth Carter M61 COB 26.34m 40.77% 4 Roger Glass M63 VMA 23.84m 38.51% M65-69 1 Peter Young M67 VMA 36.71m 64.97% 2 Geoffrey Chambers M67 VMA 28.37m 50.21% M70-74 1 Didimo Tonelli M70 KSB 27.44m 52.33% 2 Errol Amerasekera M70 WAV 25.05m 47.77% 3 David Wookey M70 VMA 21.79m 41.55% 4 George Christotodoulou M74 VMA 20.63m 43.86% 5 Anthony Bradford M74 BEL 19.75m 41.99% 6 Tom Leong M72 VMA 19.74m 39.69% M75-79 1 George Simons M78 VMA 13.02m 17.58% Hammer Throw 7.26kg M30-34 1 Jim Davy OAK 13.27m 17.91% 2 Robert Soulsby M80 VMA 13.02m 17.58% Hammer Throw 7.26kg M30-34 1 Warren Benbow M32 VMA 29.03m 33.47% M45-49 1 Stan Grant M46 WOD 23.98m 33.50% M45-49 1 Stan Grant M46 WOD 23.98m 33.50% M45-49 1 Stan Grant M46 WOD 23.98m 33.50%					
M45-49		M44			
2 Stephen Wright 3 Fabrizio Romeo M46 VMA 18.70m 27.01% Men Discus Throw 1.5kg M50-54 1 Peter Wrzuszczak M53 BEL 30.43m 43.41% 2 Philip Robinson M54 KSB 28.96m 42.11% 3 Caryl Ginders M53 GPA 28.69m 40.93% M55-59 1 Stan Peska M57 WEST 33.93m 52.90% 2 Mark Cauchi M56 OAK 26.40m 40.13% Men Discus Throw 1kg M60-64 1 John Neale M63 PRES 29.33m 47.38% 2 Graham Ford M64 DIV 27.43m 45.30% 3 Kenneth Carter M61 COB 26.34m 40.77% 4 Roger Glass M63 VMA 23.84m 38.51% M65-69 1 Peter Young M67 VMA 36.71m 64.97% 2 Geoffrey Chambers M67 VMA 36.71m 64.97% 2 Geoffrey Chambers M67 VMA 28.37m 50.21% M70-74 1 Didimo Tonelli M70 KSB 27.44m 52.33% 2 Errol Amerasekera M70 WAV 25.05m 47.77% 3 David Wookey M70 VMA 21.79m 41.55% 4 George Christotodoulou M74 VMA 20.63m 43.86% 5 Anthony Bradford M74 BEL 19.75m 41.99% 4 George Simons M78 VMA 19.16m 44.58% 2 George Simons M78 VMA 13.27m 17.91% 2 Robert Soulsby M80 VMA 13.27m 17.91% 2 Robert Soulsby M80 VMA 13.02m 17.58% Hammer Throw 7.26kg M30-34 1 Warren Benbow M32 VMA 29.03m 33.47% M35-39 1 Shane Benbow M38 VMA 26.05m 31.43% M40-44 1 Ben Hodgens M42 GHY 34.86m 44.99% M55-49 1 Stan Grant M46 WOD 23.98m 33.40% 2 Keith McGuffie M48 VMA 22.72m 32.95% M45-49 1 Stan Grant M46 WOD 23.98m 33.40% 2 Keith McGuffie M48 VMA 22.72m 32.95%	M45-49				
3 Fabrizio Romeo	1 Shawn Hennig	M46	MEN	33.37m	48.20%
Men Discus Throw 1.5kg M50-54 BEL 30.43m 43.41% 1 Peter Wrzuszczak M53 BEL 30.43m 43.41% 2 Philip Robinson M54 KSB 28.96m 42.11% 3 Caryl Ginders M53 GPA 28.69m 40.93% M55-59 WEST 33.93m 52.90% 1 Stan Peska M57 WEST 33.93m 52.90% 2 Mark Cauchi M56 OAK 26.40m 40.13% Men Discus Throw 1kg M660-64 AM60-64 AM60-64 </td <td>2 Stephen Wright</td> <td>M47</td> <td>COB</td> <td>21.78m</td> <td>32.08%</td>	2 Stephen Wright	M47	COB	21.78m	32.08%
M50-54 1 Peter Wrzuszczak M53 BEL 30.43m 43.41% 2 Philip Robinson M54 KSB 28.96m 42.11% 3 Caryl Ginders M53 GPA 28.69m 40.93% M55-59 1 Stan Peska M57 WEST 33.93m 52.90% 2 Mark Cauchi M56 OAK 26.40m 40.13% M60-64 1 John Neale M63 PRES 29.33m 47.38% 2 Graham Ford M64 DIV 27.43m 45.30% 3 Kenneth Carter M61 COB 26.34m 40.77% 4 Roger Glass M63 VMA 23.84m 38.51% M65-69 1 Peter Young M67 VMA 36.71m 64.97% 2 Geoffrey Chambers M67 VMA 28.37m 50.21% M70-74 1 Didimo Tonelli M70 KSB 27.44m 52.33% 2 Errol Amerasekera M70 WAV 25.05m 47.77% 3 David Wookey M70 VMA 21.79m 41.55% 4 George Christotodoulou M74 VMA 20.63m 43.86% 5 Anthony Bradford M74 BEL 19.75m 41.99% M75-79 1 George Knight M77 VMA 19.16m 44.58% 2 George Simons M78 VMA 17.25m 41.44% M80-84 1 Jim Davy OAK 13.27m 17.91% 2 Robert Soulsby M80 VMA 13.02m 17.58% Hammer Throw 7.26kg M30-34 1 Warren Benbow M32 VMA 26.05m 31.43% M40-44 1 Ben Hodgens M42 GHY 34.86m 44.99% 2 David de Vries M44 KSB 33.55m 44.95% M45-49 1 Stan Grant M46 WOD 23.98m 33.40% 2 Keith McGuffle M48 VMA 22.72m 32.95% 3 Stephen Wright M47 COB 20.98m 29.81%	3 Fabrizio Romeo	M46	VMA	18.70m	27.01%
2 Philip Robinson		κg			
3 Caryl Ginders M53 GPA 28.69m 40.93% M55-59 1 Stan Peska M57 WEST 33.93m 52.90% 2 Mark Cauchi M56 OAK 26.40m 40.13% Men Discus Throw 1kg M60-64 1 John Neale M63 PRES 29.33m 47.38% 2 Graham Ford M64 DIV 27.43m 45.30% 3 Kenneth Carter M61 COB 26.34m 40.77% 4 Roger Glass M63 VMA 23.84m 38.51% M65-69 1 Peter Young M67 VMA 36.71m 64.97% 2 Geoffrey Chambers M67 VMA 28.37m 50.21% M70-74 1 Didimo Tonelli M70 KSB 27.44m 52.33% 2 Errol Amerasekera M70 WAV 25.05m 47.77% 4 George Christotodoulou M74 VMA 20.63m 43.86% 5 Anthony Bradford M74 BEL 19.75m 41.99% 6 Tom Leong M72 VMA 19.74m 39.69% M75-79 1 George Knight M77 VMA 19.16m 44.58% 2 George Simons M78 VMA 17.25m 41.44% M80-84 1 Jim Davy OAK 13.27m 17.91% 2 Robert Soulsby M80 VMA 11.56m 29.70% M85-89 1 Russell Clark VMA 13.02m 17.58% Hammer Throw 7.26kg M30-34 1 Warren Benbow M32 VMA 29.03m 33.47% M35-39 1 Shane Benbow M38 VMA 26.05m 31.43% M40-44 1 Ben Hodgens M42 GHY 34.86m 44.99% 2 David de Vries M44 KSB 33.55m 44.95% M45-49 1 Stan Grant M46 WOD 23.98m 33.40% 2 Keith McGuffie M48 VMA 22.72m 32.95% 3 Stephen Wright M47 COB 20.98m 29.81%	1 Peter Wrzuszczak	M53	BEL	30.43m	43.41%
Stan Peska	2 Philip Robinson	M54	KSB	28.96m	42.11%
1 Stan Peska	3 Caryl Ginders	M53	GPA	28.69m	40.93%
Mark Cauchi M56 OAK 26.40m 40.13% Men Discus Throw 1kg M60-64 1 John Neale M63 PRES 29.33m 47.38% 2 Graham Ford M64 DIV 27.43m 45.30% 3 Kenneth Carter M61 COB 26.34m 40.77% 4 Roger Glass M63 VMA 23.84m 38.51% M65-69 1 Peter Young M67 VMA 36.71m 64.97% 2 Geoffrey Chambers M67 VMA 36.71m 64.97% 2 Geoffrey Chambers M67 VMA 28.37m 50.21% M70-74 1 Didimo Tonelli M70 KSB 27.44m 52.33% 2 Errol Amerasekera M70 WAV 25.05m 47.77% 3 David Wookey M70 VMA 21.79m 41.55% 4 George Christotodoulou M74 WA 20.63m 43.86% 5 Anthony Bradford M74 BEL 19.75m 41.	M55-59				
Men Discus Throw 1kg M60-64 1 John Neale M63 PRES 29.33m 47.38% 2 Graham Ford M64 DIV 27.43m 45.30% 3 Kenneth Carter M61 COB 26.34m 40.77% 4 Roger Glass M63 VMA 23.84m 38.51% M65-69 Theter Young M67 VMA 36.71m 64.97% 2 Geoffrey Chambers M67 VMA 28.37m 50.21% M70-74 Thidimo Tonelli M70 KSB 27.44m 52.33% 2 Errol Amerasekera M70 WAV 25.05m 47.77% 3 David Wookey M70 VMA 21.79m 41.55% 4 George Christotodoulou M74 VMA 20.63m 43.86% 5 Anthony Bradford M74 BEL 19.75m 41.99% 6 Tom Leong M72 VMA 19.74m 39.69% M75-79 1 George Knight M77 VMA 19.16m 44.58% 2 Geo	1 Stan Peska	M57	WEST	33.93m	52.90%
M60-64 1 John Neale	2 Mark Cauchi	M56	OAK	26.40m	40.13%
1 John Neale	Men Discus Throw 1kg				
2 Graham Ford M64 DIV 27.43m 45.30% 3 Kenneth Carter M61 COB 26.34m 40.77% 4 Roger Glass M63 VMA 23.84m 38.51% M65-69	M60-64				
3 Kenneth Carter M61 COB 26.34m 40.77% 4 Roger Glass M63 VMA 23.84m 38.51% M65-69 1 Peter Young M67 VMA 36.71m 64.97% 2 Geoffrey Chambers M67 VMA 28.37m 50.21% M70-74 1 Didimo Tonelli M70 KSB 27.44m 52.33% 2 Errol Amerasekera M70 WAV 25.05m 47.77% 3 David Wookey M70 VMA 21.79m 41.55% 4 George Christotodoulou M74 VMA 20.63m 43.86% 5 Anthony Bradford M74 BEL 19.75m 41.99% 6 Tom Leong M72 VMA 19.74m 39.69% M75-79 1 George Knight M77 VMA 19.16m 44.58% 2 George Simons M78 VMA 17.25m 41.44% M80-84 1		M63	PRES	29.33m	47.38%
4 Roger Glass M63 VMA 23.84m 38.51% M65-69 1 Peter Young M67 VMA 36.71m 64.97% 2 Geoffrey Chambers M67 VMA 28.37m 50.21% M70-74 TDidimo Tonelli M70 KSB 27.44m 52.33% 2 Errol Amerasekera M70 WAV 25.05m 47.77% 3 David Wookey M70 VMA 21.79m 41.55% 4 George Christotodoulou M74 VMA 20.63m 43.86% 5 Anthony Bradford M74 BEL 19.75m 41.99% 6 Tom Leong M72 VMA 19.74m 39.69% M75-79 1 George Knight M77 VMA 19.16m 44.58% 2 George Simons M78 VMA 17.25m 41.44% M80-84 1 Jim Davy OAK 13.27m 17.91% 2 Robert Soulsby M80 VMA 11.56m 29.70% M85-89 1 Russell Clark VMA 13.02m 17.58% Hammer Throw 7.26kg VMA 13.02m 17.58%		M64	DIV		45.30%
Neter Young					
1 Peter Young M67 VMA 36.71m 64.97% 2 Geoffrey Chambers M67 VMA 28.37m 50.21% M70-74 1 Didimo Tonelli M70 KSB 27.44m 52.33% 2 Errol Amerasekera M70 WAV 25.05m 47.77% 3 David Wookey M70 VMA 21.79m 41.55% 4 George Christotodoulou M74 VMA 20.63m 43.86% 5 Anthony Bradford M74 BEL 19.75m 41.99% 6 Tom Leong M72 VMA 19.74m 39.69% M75-79 1 George Knight M77 VMA 19.16m 44.58% 2 George Simons M78 VMA 17.25m 41.44% M80-84 1 Jim Davy OAK 13.27m 17.91% 2 Robert Soulsby M80 VMA 11.56m 29.70% M85-89 1 Russell Clark VMA 13.02m 17.58% Hammer Throw 7.26kg M30-34 1 Warren Benbow M32 VMA 29.03m 33.47% M35-39 1 Shane Benbow M38 VMA 26.05m 31.43% M40-44 1 Ben Hodgens M42 GHY 34.86m 44.99% 2 David de Vries M44 KSB 33.55m 44.95% M45-49 1 Stan Grant M46 WOD 23.98m 33.40% 2 Keith McGuffie M48 VMA 22.72m 32.95% 3 Stephen Wright M47 COB 20.98m 29.81%	<u> </u>	M63	VMA	23.84m	38.51%
2 Geoffrey Chambers M67 VMA 28.37m 50.21% M70-74 1 Didimo Tonelli M70 KSB 27.44m 52.33% 2 Errol Amerasekera M70 WAV 25.05m 47.77% 3 David Wookey M70 VMA 21.79m 41.55% 4 George Christotodoulou M74 VMA 20.63m 43.86% 5 Anthony Bradford M74 BEL 19.75m 41.99% 6 Tom Leong M72 VMA 19.74m 39.69% M75-79 1 George Knight M77 VMA 19.16m 44.58% 2 George Simons M78 VMA 17.25m 41.44% M80-84 1 Jim Davy OAK 13.27m 17.91% 2 Robert Soulsby M80 VMA 11.56m 29.70% M85-89 1 Russell Clark VMA 13.02m 17.58% Hammer Throw 7.26kg M30-34 1 VMA 29.03m 33.47% M35-39 1 Shane Benbow M38 VMA 26.05m 31.43% M40-44 1 Ben Hodgens M42					
M70-74 1 Didimo Tonelli M70 KSB 27.44m 52.33% 2 Errol Amerasekera M70 WAV 25.05m 47.77% 3 David Wookey M70 VMA 21.79m 41.55% 4 George Christotodoulou M74 VMA 20.63m 43.86% 5 Anthony Bradford M74 BEL 19.75m 41.99% 6 Tom Leong M72 VMA 19.74m 39.69% M75-79 Tom Leong M77 VMA 19.16m 44.58% 2 George Knight M77 VMA 19.16m 44.58% 2 George Simons M78 VMA 17.25m 41.44% M80-84 Time Davy OAK 13.27m 17.91% 2 2 Robert Soulsby M80 VMA 11.56m 29.70% M85-89 Time David VMA 13.02m 17.58% Hammer Throw 7.26kg M30-34 VMA 29.03m 33.47% M35-39 Time Shape Benbow M38 VMA 2	· · · · · · · · · · · · · · · · · · ·				
2 Errol Amerasekera M70 WAV 25.05m 47.77% 3 David Wookey M70 VMA 21.79m 41.55% 4 George Christotodoulou M74 VMA 20.63m 43.86% 5 Anthony Bradford M74 BEL 19.75m 41.99% 6 Tom Leong M72 VMA 19.74m 39.69% M75-79 1 George Knight M77 VMA 19.16m 44.58% 2 George Simons M78 VMA 17.25m 41.44% M80-84 1 Jim Davy OAK 13.27m 17.91% 2 Robert Soulsby M80 VMA 11.56m 29.70% M85-89 1 Russell Clark VMA 13.02m 17.58% Hammer Throw 7.26kg M30-34 1 Warren Benbow M32 VMA 29.03m 33.47% M35-39 1 Shane Benbow M38 VMA 26.05m 31.43% M40-44 1 Ben Hodgens M42 GHY 34.86m 44.99% 2 David de Vries M44 KSB 33.55m 44.95% M45-49 1 Stan Grant M46 WOD 23.98m 33.40% 2 Keith McGuffie M48 VMA 22.72m 32.95% 3 Stephen Wright M47 COB 20.98m 29.81%	,	M67	VMA	28.37m	50.21%
3 David Wookey M70 VMA 21.79m 41.55% 4 George Christotodoulou M74 VMA 20.63m 43.86% 5 Anthony Bradford M74 BEL 19.75m 41.99% 6 Tom Leong M72 VMA 19.74m 39.69% M75-79 1 George Knight M77 VMA 19.16m 44.58% 2 George Simons M78 VMA 17.25m 41.44% M80-84 1 Jim Davy OAK 13.27m 17.91% 2 Robert Soulsby M80 VMA 11.56m 29.70% M85-89 1 Russell Clark VMA 13.02m 17.58% Hammer Throw 7.26kg M30-34 1 Warren Benbow M32 VMA 29.03m 33.47% M35-39 1 Shane Benbow M38 VMA 26.05m 31.43% M40-44 1 Ben Hodgens M42 GHY 34.86m 44.99% 2 David de Vries M44 KSB 33.55m 44.95% M45-49 1 Stan Grant M46 WOD 23.98m 33.40% 2 Keith McGuffie M48 VMA 22.72m 32.95% 3 Stephen Wright M47 COB 20.98m 29.81%	1 Didimo Tonelli	M70	KSB	27.44m	52.33%
4 George Christotodoulou M74 VMA 20.63m 43.86% 5 Anthony Bradford M74 BEL 19.75m 41.99% 6 Tom Leong M72 VMA 19.74m 39.69% M75-79 1 George Knight M77 VMA 19.16m 44.58% 2 George Simons M78 VMA 17.25m 41.44% M80-84 1 Jim Davy OAK 13.27m 17.91% 2 Robert Soulsby M80 VMA 11.56m 29.70% M85-89 1 Russell Clark VMA 13.02m 17.58% Hammer Throw 7.26kg M30-34 1 Warren Benbow M32 VMA 29.03m 33.47% M35-39 1 Shane Benbow M38 VMA 26.05m 31.43% M40-44 1 Ben Hodgens M42 GHY 34.86m 44.99% 2 David de Vries M44 KSB 33.55m 44.95% M45-49 1 Stan Grant M46 WOD 23.98m 33.40% 2 Keith McGuffie M48 VMA 22.72m 32.95% 3 Stephen Wright M47 COB 20.98m 29.81%		M70			
5 Anthony Bradford M74 BEL 19.75m 41.99% 6 Tom Leong M72 VMA 19.74m 39.69% M75-79 1 George Knight M77 VMA 19.16m 44.58% 2 George Simons M78 VMA 17.25m 41.44% M80-84 OAK 13.27m 17.91% 2 Robert Soulsby M80 VMA 11.56m 29.70% M85-89 1 Russell Clark VMA 13.02m 17.58% Hammer Throw 7.26kg M30-34 VMA 29.03m 33.47% M35-39 1 Shane Benbow M32 VMA 29.03m 33.47% M35-39 1 Shane Benbow M38 VMA 26.05m 31.43% M40-44 1 Ben Hodgens M42 GHY 34.86m 44.99% 2 David de Vries M44 KSB 33.55m 44.95% M45-49 1 Stan Grant M46 WOD 23.98m 33.40% 2 Keith McGuffie M48 VMA 22.72m 3	,				
6 Tom Leong M72 VMA 19.74m 39.69% M75-79 1 George Knight M77 VMA 19.16m 44.58% 2 George Simons M78 VMA 17.25m 41.44% M80-84 OAK 13.27m 17.91% 2 Robert Soulsby M80 VMA 11.56m 29.70% M85-89 VMA 13.02m 17.58% Hammer Throw 7.26kg VMA 13.02m 17.58% Hammer Benbow M32 VMA 29.03m 33.47% M35-39 1 Shane Benbow M38 VMA 26.05m 31.43% M40-44 1 Ben Hodgens M42 GHY 34.86m 44.99% 2 David de Vries M44 KSB 33.55m 44.95% M45-49 1 Stan Grant M46 WOD 23.98m 33.40% 2 Keith McGuffie M48 VMA 22.72m 32.95% 3 Stephen Wright M47 COB 20.98m 29.81%	3				
M75-79 1 George Knight M77 VMA 19.16m 44.58% 2 George Simons M78 VMA 17.25m 41.44% M80-84 OAK 13.27m 17.91% 2 Robert Soulsby M80 VMA 11.56m 29.70% M85-89 VMA 13.02m 17.58% Hammer Throw 7.26kg VMA 13.02m 17.58% Hammer Benbow M32 VMA 29.03m 33.47% M35-39 VMA 29.03m 33.47% M35-39 VMA 26.05m 31.43% M40-44 Ben Hodgens M42 GHY 34.86m 44.99% 2 David de Vries M44 KSB 33.55m 44.95% M45-49 Stan Grant M46 WOD 23.98m 33.40% 2 Keith McGuffie M48 VMA 22.72m 32.95% 3 Stephen Wright M47 COB 20.98m 29.81%	•				
2 George Simons M78 VMA 17.25m 41.44% M80-84 OAK 13.27m 17.91% 1 Jim Davy OAK 13.27m 17.91% 2 Robert Soulsby M80 VMA 11.56m 29.70% M85-89 VMA 13.02m 17.58% Hammer Throw 7.26kg VMA 13.02m 17.58% Hammer Throw 7.26kg VMA 29.03m 33.47% M35-39 VMA 29.03m 33.47% M35-39 VMA 26.05m 31.43% M40-44 Ben Hodgens M42 GHY 34.86m 44.99% 2 David de Vries M44 KSB 33.55m 44.95% M45-49 Stan Grant M46 WOD 23.98m 33.40% 2 Keith McGuffie M48 VMA 22.72m 32.95% 3 Stephen Wright M47 COB 20.98m 29.81%	5	M72	VMA	19.74m	39.69%
M80-84 1 Jim Davy OAK 13.27m 17.91% 2 Robert Soulsby M80 VMA 11.56m 29.70% M85-89 VMA 13.02m 17.58% Hammer Throw 7.26kg VMA 13.02m 17.58% Hammer Benbow M32 VMA 29.03m 33.47% M35-39 VMA 26.05m 31.43% M40-44 Shane Benbow M38 VMA 26.05m 31.43% M40-44 GHY 34.86m 44.99% 2 David de Vries M44 KSB 33.55m 44.95% M45-49 Stan Grant M46 WOD 23.98m 33.40% 2 Keith McGuffie M48 VMA 22.72m 32.95% 3 Stephen Wright M47 COB 20.98m 29.81%	1 George Knight	M77	VMA	19.16m	44.58%
2 Robert Soulsby M80 VMA 11.56m 29.70% M85-89 1 Russell Clark VMA 13.02m 17.58% Hammer Throw 7.26kg M30-34 1 Warren Benbow M32 VMA 29.03m 33.47% M35-39 1 Shane Benbow M38 VMA 26.05m 31.43% M40-44 1 Ben Hodgens M42 GHY 34.86m 44.99% 2 David de Vries M44 KSB 33.55m 44.95% M45-49 1 Stan Grant M46 WOD 23.98m 33.40% 2 Keith McGuffie M48 VMA 22.72m 32.95% 3 Stephen Wright M47 COB 20.98m 29.81%	3	M78	VMA	17.25m	41.44%
M85-89 1 Russell Clark VMA 13.02m 17.58% Hammer Throw 7.26kg M30-34 VMA 29.03m 33.47% M35-39 VMA 26.05m 31.43% M40-44 GHY 34.86m 44.99% 2 David de Vries M44 KSB 33.55m 44.95% M45-49 Stan Grant M46 WOD 23.98m 33.40% 2 Keith McGuffie M48 VMA 22.72m 32.95% 3 Stephen Wright M47 COB 20.98m 29.81%			OAK	13.27m	17.91%
1 Russell Clark VMA 13.02m 17.58% Hammer Throw 7.26kg M30-34 VMA 29.03m 33.47% M35-39 VMA 26.05m 31.43% M40-44 VMA 26.05m 31.43% M40-44 Sen Hodgens M42 GHY 34.86m 44.99% 2 David de Vries M44 KSB 33.55m 44.95% M45-49 Stan Grant M46 WOD 23.98m 33.40% 2 Keith McGuffie M48 VMA 22.72m 32.95% 3 Stephen Wright M47 COB 20.98m 29.81%		M80	VMA	11.56m	29.70%
Hammer Throw 7.26kg M30-34 1 Warren Benbow M32 VMA 29.03m 33.47% M35-39 1 Shane Benbow M38 VMA 26.05m 31.43% M40-44 1 Ben Hodgens M42 GHY 34.86m 44.99% 2 David de Vries M44 KSB 33.55m 44.95% M45-49 1 Stan Grant M46 WOD 23.98m 33.40% 2 Keith McGuffie M48 VMA 22.72m 32.95% 3 Stephen Wright M47 COB 20.98m 29.81%					
M30-34 1 Warren Benbow M32 VMA 29.03m 33.47% M35-39 1 Shane Benbow M38 VMA 26.05m 31.43% M40-44 1 Ben Hodgens M42 GHY 34.86m 44.99% 2 David de Vries M44 KSB 33.55m 44.95% M45-49 1 Stan Grant M46 WOD 23.98m 33.40% 2 Keith McGuffie M48 VMA 22.72m 32.95% 3 Stephen Wright M47 COB 20.98m 29.81%	1 Russell Clark		VMA	13.02m	17.58%
M35-39 1 Shane Benbow M38 VMA 26.05m 31.43% M40-44 Ben Hodgens M42 GHY 34.86m 44.99% 2 David de Vries M44 KSB 33.55m 44.95% M45-49 1 Stan Grant M46 WOD 23.98m 33.40% 2 Keith McGuffie M48 VMA 22.72m 32.95% 3 Stephen Wright M47 COB 20.98m 29.81%		}			
M40-44 1 Ben Hodgens M42 GHY 34.86m 44.99% 2 David de Vries M44 KSB 33.55m 44.95% M45-49 WOD 23.98m 33.40% 2 Keith McGuffie M48 VMA 22.72m 32.95% 3 Stephen Wright M47 COB 20.98m 29.81%		M32	VMA	29.03m	33.47%
2 David de Vries M44 KSB 33.55m 44.95% M45-49 WOD 23.98m 33.40% 2 Keith McGuffie M48 VMA 22.72m 32.95% 3 Stephen Wright M47 COB 20.98m 29.81%		M38	VMA	26.05m	31.43%
2 David de Vries M44 KSB 33.55m 44.95% M45-49 WOD 23.98m 33.40% 2 Keith McGuffie M48 VMA 22.72m 32.95% 3 Stephen Wright M47 COB 20.98m 29.81%	1 Ben Hodgens	M42	GHY	34.86m	44.99%
M45-49 1 Stan Grant M46 WOD 23.98m 33.40% 2 Keith McGuffie M48 VMA 22.72m 32.95% 3 Stephen Wright M47 COB 20.98m 29.81%	3				
2 Keith McGuffie M48 VMA 22.72m 32.95% 3 Stephen Wright M47 COB 20.98m 29.81%	M45-49				
3 Stephen Wright M47 COB 20.98m 29.81%	1 Stan Grant	M46	WOD	23.98m	33.40%
· · · · · · · · · · · · · · · · · · ·		M48	VMA	22.72m	32.95%
4 Fabrizio Romeo M46 VMA 18.45m 25.70%	. 5	M47	COB		
	4 Fabrizio Romeo	M46	VMA	18.45m	25.70%



Hammer Throw 6kg				
1 Peter Wrzuszczak	M53	BEL	36.18m	51.81%
2 Philip Robinson	M54	KSB	30.37m	44.47%
3 Caryl Ginders	M53	GPA	27.81m	39.83%
4 Tony Dell	M51	RICH	15.09m	20.70%
M55-59				
1 Paul Olsson	M57	CASEY	36.06m	56.61%
2 Stan Peska	M57	WEST	26.33m	41.33%
3 Mark Cauchi	M56	OAK	23.70m	36.33%
Hammer Throw 5kg M60-64				
1 Roger Glass	M63	VMA	30.54m	53.10%
2 John Neale	M63	PRES	23.65m	41.12%
3 Kenneth Carter	M61	COB	18.74m	31.08%
M65-69				
1 Robert Holzer	M65	GLG	38.98m	71.24%
2 Peter Young	M67	VMA	27.07m	52.14%
3 Myer Vorchheimer	M69	MAC	17.96m	36.56%
Hammer Throw 4kg M70-74				
1 David Wookey	M70	VMA	27.75m	51.54%
2 Geo. Christotodoulou	M74	VMA	22.67m	47.45%
3 Errol Amerasekera	M70	WAV	16.57m	30.78%
M75-79	11 7 E	\	25.74	77 2/0/
1 Ken Priestley	M75	VMA	35.74m	77.26%
2 George Knight	M77	VMA	22.26m	51.49%
Hammer Throw 3kg M80-84				
1 Harry Staecker	M83	VMA	23.45m	60.38%
2 Jim Davy		OAK	18.79m	21.66%
M85-89				
1 Russell Clark		VMA	16.44m	18.95%
Javelin Throw 800gm M30-34				
1 Warren Benbow M35-39	M32	VMA	47.20m	48.74%
1 Mark Benbow	M37	VMA	43.96m	48.02%
2 Shane Benbow	M38	VMA	36.09m	40.05%
M40-44				
1 Justin Mariani	M40	OLX	41.07m	47.06%
2 Nick Carah	M44	вон	32.93m	40.36%
M45-49				
1 Stan Grant	M46	WOD	34.73m	44.10%
2 Stephen Wright	M47	СОВ	28.57m	36.95%
3 Fabrizio Romeo	M46	VMA	22.32m	28.34%
Javelin Throw 700gm M50-54				
1 Peter Wrzuszczak	M53	BEL	26.88m	36.91%
2 Philip Robinson	M54	KSB	25.08m	35.11%
3 Tony Dell	M51	RICH	22.58m	29.86%



MJ	5-59				
1	Mark Cauchi	M56	OAK	36.36m	52.96%
2	Stan Peska	M57	WEST	34.74m	51.64%
Ja	velin Throw 600gm A	۸60-64			
1	Andrew Farr	M64	MEN	39.20m	64.20%
2	John Neale	M63	PRES	25.99m	41.63%
3	Graham Ford	M64	DIV	25.67m	42.04%
4	Roger Glass	M63	VMA	21.71m	34.77%
	5-69			00.04	5.4.05 0/
1	Peter Young	M67	VMA	29.21m	51.27%
	velin Throw 500gm				
	0-74	70	3/44.4	20.77	F2 F00/
1	David Wookey	M70	VMA	29.66m	52.59%
2	Didimo Tonelli	M70	KSB	26.61m	47.18%
3 4	Errol Amerasekera	M70 M74	WAV VMA	23.74m 18.28m	42.09%
5	George Christotodoulou Anthony Bradford	M74 M74	V/MA BEL	17.39m	36.21% 34.45%
_	75-79	/N// 4	DEL	17.37111	34.43%
1	Graeme Noden	M76	VMA	21.66m	45.58%
2	Allan Wood	M76	VMA	20.77m	43.71%
3	George Knight	M77	VMA	14.09m	30.60%
Ja	velin Throw 400gm				
M8	0-84				
1	Robert Soulsby	M80	VMA	10.69m	22.37%
	5-89		\/A4 A	10.70	10.06%
1	Russell Clark		VMA	10.79m	10.96%
	eight Throw 15.88kg 0-34				
		M32	VMA	10.11m	39.48%
M3 1	0-34		VMA	10.11m	39.48%
M3 1	0-34 Warren Benbow		VMA VMA	10.11m 9.41m	39.48% 38.77%
M3 1 M3 1	0-34 Warren Benbow 5-39 Shane Benbow 0-44	M32 M38	VMA	9.41m	38.77%
M3 1 M3 1 M4 1	0-34 Warren Benbow 5-39 Shane Benbow 0-44 David de Vries	M32 M38 M44	VMA KSB	9.41m 12.77m	38.77% 57.11%
M3 1 M3 1 M4 1 2	0-34 Warren Benbow 5-39 Shane Benbow 0-44 David de Vries Marco Tonelli	M32 M38 M44 M41	VMA KSB KSB	9.41m 12.77m 9.62m	38.77% 57.11% 41.27%
M3 1 M3 1 M4 1 2	0-34 Warren Benbow 5-39 Shane Benbow 0-44 David de Vries Marco Tonelli Matthew Hall	M32 M38 M44	VMA KSB	9.41m 12.77m	38.77% 57.11%
M3 1 M3 1 M4 1 2 3 M4	0-34 Warren Benbow 5-39 Shane Benbow 0-44 David de Vries Marco Tonelli Matthew Hall 5-49	M32 M38 M44 M41 M42	VMA KSB KSB IVAN	9.41m 12.77m 9.62m 9.22m	38.77% 57.11% 41.27% 40.10%
M3 1 M3 1 M4 1 2 3 M4 1	0-34 Warren Benbow 5-39 Shane Benbow 0-44 David de Vries Marco Tonelli Matthew Hall 5-49 Fabrizio Romeo	M32 M38 M44 M41 M42 M46	VMA KSB KSB IVAN VMA	9.41m 12.77m 9.62m 9.22m 7.73m	38.77% 57.11% 41.27% 40.10% 35.59%
M3 1 M3 1 M4 1 2 3 M4 1 2	0-34 Warren Benbow 5-39 Shane Benbow 0-44 David de Vries Marco Tonelli Matthew Hall 5-49 Fabrizio Romeo Stephen Wright	M32 M38 M44 M41 M42 M46 M47	VMA KSB KSB IVAN	9.41m 12.77m 9.62m 9.22m	38.77% 57.11% 41.27% 40.10%
M3 1 M3 1 M4 1 2 3 M4 1 2 W	0-34 Warren Benbow 5-39 Shane Benbow 0-44 David de Vries Marco Tonelli Matthew Hall 5-49 Fabrizio Romeo Stephen Wright eight Throw 11.34kg	M32 M38 M44 M41 M42 M46 M47	VMA KSB KSB IVAN VMA	9.41m 12.77m 9.62m 9.22m 7.73m	38.77% 57.11% 41.27% 40.10% 35.59%
M3 1 M3 1 M4 1 2 3 M4 1 2 W	0-34 Warren Benbow 5-39 Shane Benbow 0-44 David de Vries Marco Tonelli Matthew Hall 5-49 Fabrizio Romeo Stephen Wright eight Throw 11.34kg 0-54	M32 M38 M44 M41 M42 M46 M47	VMA KSB KSB IVAN VMA	9.41m 12.77m 9.62m 9.22m 7.73m	38.77% 57.11% 41.27% 40.10% 35.59% 33.60%
M3 1 M3 1 M4 1 2 3 M4 1 2 W6	0-34 Warren Benbow 5-39 Shane Benbow 0-44 David de Vries Marco Tonelli Matthew Hall 5-49 Fabrizio Romeo Stephen Wright eight Throw 11.34kg	M32 M38 M44 M41 M42 M46 M47	VMA KSB KSB IVAN VMA COB	9.41m 12.77m 9.62m 9.22m 7.73m 7.19m	38.77% 57.11% 41.27% 40.10% 35.59%
M3 1 M3 1 M4 1 2 3 M4 1 2 W6 1 1 2	0-34 Warren Benbow 5-39 Shane Benbow 0-44 David de Vries Marco Tonelli Matthew Hall 5-49 Fabrizio Romeo Stephen Wright eight Throw 11.34kg 0-54 Caryl Ginders	M32 M38 M44 M41 M42 M46 M47	VMA KSB KSB IVAN VMA COB	9.41m 12.77m 9.62m 9.22m 7.73m 7.19m	38.77% 57.11% 41.27% 40.10% 35.59% 33.60%
M3 1 M3 1 M4 1 2 3 M4 1 2 W6 1 1 2	0-34 Warren Benbow 5-39 Shane Benbow 0-44 David de Vries Marco Tonelli Matthew Hall 5-49 Fabrizio Romeo Stephen Wright eight Throw 11.34kg 0-54 Caryl Ginders Peter Wrzuszczak	M32 M38 M44 M41 M42 M46 M47	VMA KSB KSB IVAN VMA COB	9.41m 12.77m 9.62m 9.22m 7.73m 7.19m	38.77% 57.11% 41.27% 40.10% 35.59% 33.60%
M3 1 M3 1 M4 1 2 3 M4 1 2 W M5 1 2 M5	0-34 Warren Benbow 5-39 Shane Benbow 0-44 David de Vries Marco Tonelli Matthew Hall 5-49 Fabrizio Romeo Stephen Wright eight Throw 11.34kg 0-54 Caryl Ginders Peter Wrzuszczak 5-59	M32 M38 M44 M41 M42 M46 M47	VMA KSB KSB IVAN VMA COB	9.41m 12.77m 9.62m 9.22m 7.73m 7.19m 12.09m 12.04m	38.77% 57.11% 41.27% 40.10% 35.59% 33.60% 54.66% 54.43%
M3 1 M3 1 M4 1 2 3 M4 1 2 W M5 1 2 M5 1 2	0-34 Warren Benbow 5-39 Shane Benbow 0-44 David de Vries Marco Tonelli Matthew Hall 5-49 Fabrizio Romeo Stephen Wright eight Throw 11.34kg 0-54 Caryl Ginders Peter Wrzuszczak 5-59 Paul Olsson	M32 M38 M44 M41 M42 M46 M47 M53 M53	VMA KSB KSB IVAN VMA COB GPA BEL CASEY	9.41m 12.77m 9.62m 9.22m 7.73m 7.19m 12.09m 12.04m 13.28m	38.77% 57.11% 41.27% 40.10% 35.59% 33.60% 54.66% 54.43% 64.43%
M3 1 M3 1 M4 1 2 3 M4 1 2 W M5 1 2 M5 1 2 M5	0-34 Warren Benbow 5-39 Shane Benbow 0-44 David de Vries Marco Tonelli Matthew Hall 5-49 Fabrizio Romeo Stephen Wright eight Throw 11.34kg 0-54 Caryl Ginders Peter Wrzuszczak 5-59 Paul Olsson Stan Peska Mark Cauchi eight Throw 9.08kg	M32 M38 M44 M41 M42 M46 M47 M53 M57 M57	VMA KSB KSB IVAN VMA COB GPA BEL CASEY WEST	9.41m 12.77m 9.62m 9.22m 7.73m 7.19m 12.09m 12.04m 13.28m 11.74m	38.77% 57.11% 41.27% 40.10% 35.59% 33.60% 54.66% 54.43% 64.43% 56.96%
M3 1 M3 1 M4 1 2 3 M4 1 2 W M5 1 2 M5 1 2 M6	0-34 Warren Benbow 5-39 Shane Benbow 0-44 David de Vries Marco Tonelli Matthew Hall 5-49 Fabrizio Romeo Stephen Wright eight Throw 11.34kg 0-54 Caryl Ginders Peter Wrzuszczak 5-59 Paul Olsson Stan Peska Mark Cauchi eight Throw 9.08kg 0-64	M32 M38 M44 M41 M42 M46 M47 M53 M53 M57 M57 M56	VMA KSB KSB IVAN VMA COB GPA BEL CASEY WEST OAK	9.41m 12.77m 9.62m 9.22m 7.73m 7.19m 12.09m 12.04m 13.28m 11.74m 9.61m	38.77% 57.11% 41.27% 40.10% 35.59% 33.60% 54.66% 54.43% 64.43% 66.96% 45.81%
M3 1 M3 1 M4 1 2 3 M4 1 2 W6 1 2 M5 1 2 3 W6 1 1	0-34 Warren Benbow 5-39 Shane Benbow 0-44 David de Vries Marco Tonelli Matthew Hall 5-49 Fabrizio Romeo Stephen Wright eight Throw 11.34kg 0-54 Caryl Ginders Peter Wrzuszczak 5-59 Paul Olsson Stan Peska Mark Cauchi eight Throw 9.08kg 0-64 Roger Glass	M32 M38 M44 M41 M42 M46 M47 M53 M53 M57 M57 M57 M56	VMA KSB KSB IVAN VMA COB GPA BEL CASEY WEST OAK VMA	9.41m 12.77m 9.62m 9.22m 7.73m 7.19m 12.09m 12.04m 13.28m 11.74m 9.61m	38.77% 57.11% 41.27% 40.10% 35.59% 33.60% 54.66% 54.43% 64.43% 56.96% 45.81%
M3 1 M3 1 M4 1 2 3 M4 1 2 W6 1 2 M5 1 2 3 W6 1 2 3 W6	0-34 Warren Benbow 5-39 Shane Benbow 0-44 David de Vries Marco Tonelli Matthew Hall 5-49 Fabrizio Romeo Stephen Wright eight Throw 11.34kg 0-54 Caryl Ginders Peter Wrzuszczak 5-59 Paul Olsson Stan Peska Mark Cauchi eight Throw 9.08kg 0-64	M32 M38 M44 M41 M42 M46 M47 M53 M53 M57 M57 M56	VMA KSB KSB IVAN VMA COB GPA BEL CASEY WEST OAK	9.41m 12.77m 9.62m 9.22m 7.73m 7.19m 12.09m 12.04m 13.28m 11.74m 9.61m	38.77% 57.11% 41.27% 40.10% 35.59% 33.60% 54.66% 54.43% 64.43% 66.96% 45.81%



Weight Throw 7.26kg				
1 David Wookey	M70	VMA	11.63m	58.21%
2 Didimo Tonelli	M70	KSB	9.66m	48.35%
3 GeO. Christotodoulou	M74	VMA	7.73m	42.85%
M75-79				
1 Ken Priestley	M75	VMA	14.04m	80.00%
2 George Knight	M77	VMA	9.25m	55.79 %
Weight Throw 5.45kg				
M85-89				
1 Russell Clark		VMA	8.12m	31.40%
1500 Meter Race Walk				
M40-44				
1 David Smyth	M44	COL	7:12.72	77.95%
M45-49	11.46	CODIO	(.24 (/	on 020/
1 James Christmass2 Mal Grimmett	M46 M48	CORIO VMA	6:21.66 10:49.92	89.83% 53.63%
3 Stephen Wright	M40 M47	COB	12:17.99	46.84%
M50-54	/V\ -1 /	СОБ	12.17.77	40.04/0
1 Simon Evans	M53	ВОН	7:08.65	84.87%
2 Stephen Murphy	M53	ESS	10:45.80	56.33%
M55-59				
1 Mark Donahoo	M55	ESS	6:57.14	88.77%
2 Christopher Worsnop M5	6	OLX	10:56.60	56.91%
M60-64				
1 Clyde Riddoch	M60	WAV	10:02.04	64.48%
2 Gerald Sofianos	M64	STK	10:43.44	62.87%
M65-69 1 Russell Dickenson	117.0	CC A	7.50 54	00 200/
1 Russell Dickenson2 Geoff Barrow	M68 M65	SCA MEN	7:58.54 9:18.90	88.38% 73.16%
M70-74	MOJ	MILIN	7.10.70	73.10%
1 Ralph Bennett	M72	VMA	8:16.07	89.50%
2 John Morrison	M74	SAN	10:01.71	75.71%
3 Barrie Wicks	M73	VMA	11:33.39	64.85%
M75-79				
1 Robert Gardiner	M77	COL	8:47.63	89.93%
M80-84				
1 Colin Silcock-Delaney	M81	VMA	12:15.38	68.45%
3000 Meter Race Walk				
M40-44		601	440454	04.040/
1 Stuart Kollmorgen	M44	COL	14:06.56	81.26%
2 David Smyth M45-49	M44	COL	15:15.70	75.12%
1 James Christmass	M46	CORIO	14:02.81	82.96%
M50-54	MHO	CORIO	14.02.01	02.70%
1 Simon Evans	M53	ВОН	14:56.56	82.73%
2 Stephen Murphy	M53	ESS	23:55.39	51.67%
M55-59				
1 Mark Donahoo	M55	ESS	14:54.62	84.39%
2 Christopher Worsnop	M56	OLX	22:49.21	55.64%
M60-64				
1 Timothy Erickson	M63	COB	16:38.05	81.75%
2 Clyde Riddoch	M60	WAV	19:12.72	68.64%



3	Gerald Sofianos	M64	STK	22:17.26	61.66%
M6	5-69				
1	Russell Dickenson	M68	SCA	16:54.97	84.96%
2	Geoff Barrow	M65	MEN	19:44.93	70.35%
Μ7	0-74				
1	Ralph Bennett	M72	VMA	17:10.13	87.89%
2	John Morrison	M74	SAN	21:14.52	72.91 %
	Barrie Wicks	M73	VMA	DQ	
Μ7	5-79				
1	Robert Gardiner	M77	COL	18:59.91	84.96%
M8	0-84				
1	Colin Silcock-Delaney	M81	VMA	27:16.58	62.82%
M8	5-89				
	Sydney Elks	VMA	DQ		



RESULTS -VMA Outdoor Pentathlon Championships - 2014 Duncan Mackinnon Athletic Track Sunday 23 March 2014

		<u>Points</u>	100	SP	LJ	JT	800
W35	1	Gillick, Melissa 1114	15.47 414	6.23m 300	2.70m 80	11.78m 151	3:25.78 169
W40	1	Carah, Karen 2675	13.86 813	7.49m 460	4.09m 508	19.35m 366	02:59.72 528
	2	Carpenter, Tracey 2087	14.9 650	6.35m 372	3.83m 431	11.41m 183	03:07.71 451
W60	1	Learmont, Bev 2009	17.61 649	5.71m 495	2.74m 369	11.50m 286	04:30.83 210
W70	1	Petrie, Lavinia 2712	17.33 801	4.22m 388	2.50m 362	7.41m 189	03:11.75 972
		<u>Points</u>	LJ	JT	200	DT	<u> 1500</u>
M40	1	Scholes, Matthew 2002	4.43m 348	25.45m 266	27.66 495	18.47m 278	05:05.37 615
M45	1	Hennig, Shawn 2775	5.03m 546	36.21m 477	26.84 624	24.09m 445	05:06.33 683
	2	Fabrizio, Romeo 1659	3.35m 184	25.85m 303	29.95 400	19.30m 334	05:53.30 438
M50	1	Durrant, Paul 2106	4.43m 469	25.84m 323	28.15 593	22.10m 321	06:17.91 400
	2	Egginton, Andrew 2025	3.93m 348	29.93m 395	36.04 140	25.88m 395	05:08.76 747
	3	Dell, Tony 1980	3.86m 333	22.74m 270	30.53 427	18.82m 258	05:18.60 692
M55	1	Walters, Graham 2375	4.09m 453	26.30m 373	29.48 568	20.54m 325	05:40.44 656
M60	1	Ford, Graham 2410	4.10m 537	24.13m 357	29.67 629	27.40m 447	06:45.54 440
M65	1	Aspinall, Dennis	4.00m 602	32.20m 593	28.49 802	28.42m 525	06:05.47 711
	2	Orelli, Michael 810	2.27m 122	12.29m 150	45.91 8	12.56m 173	07:30.00 357



RESULTS - VMA Outdoor Pentathlon Championships - 2014 (continued)

			<u>Points</u>	LJ	JT	200	DT	<u> 1500</u>
M70	1	Philpott, Graham	2090	3.41m 506	20.94m 373	37.01 357	17.80m 324	07:11.21 530
	2	Bradford, Tony VMA	1643	2.25m 159	18.95m 325	35.58 433	18.65m 345	07:51.47 381
M75	1	Brook, Max VMA	2306	3.12m 506	11.96m 197	36.12 519	16.09m 330	06:49.61 754
	2	Dunn, Terry VMA	2178	2.24m 211	26.62m 594	37.01 469	19.75m 431	08:01.55 473


RESULTS - VMA 5000m Racewalk Championships - 2014 **Duncan Mackinnon Athletic Track** Sunday 23 March 2014

W35	1	Geisler, Sandra	26:04
W40	1	Laufer, Michelle	25:49
W50	1	Tindal, Pam	26:19
	DQ	Elms, Donna	
W60	1	Carr, Heather	28:09
	2	Thompson, Alison	30:14
W65	1	McPherson, Glennis	33:57
	2	Johnson, Celia	35:15
W70	1	Steed, Gwen	33:30
	2	Morrey, Jan	36:06
	3	Hugo, Beverley	38:56
W75	1	Beaumont, Margaret	42:39
M35	1	Van Dongon Bunort	32:54
	1	Van Dongen, Rupert	
M40	•	Kollmorgen, Stuart	24:05
	2	Smyth, David	27:20
M50	1	Evans, Simon	25:28
	2	Keirl, Bernie	28:09
M60	1	Sofianos, Gerard	36:55
M65	1	Barrow, Geoff	32:52
M70	1	Morrison, John	36:44
	2	Perez, Juan	38:05
	3	Wicks, Barrie	40:07
M75	DQ	Beaumont, lan	



Please Note: In accordance with WMA's recent change in world record requirements, AMA now requires photo finish data for track events from 60m to 800m if seeking an Australian record.

NEW RECORDS REPORT



Pending World Records:

W70 M50 W70	3000m 10,000m Shot Put 10,000m 5,000m	Lavinia Petrie Lavinia Petrie Stuart Gyngell Lavinia Petrie Lavinia Petrie	Vic Vic NSW Vic Vic	13:07.79 45:28.73 18.63m 44:43.27 21:34.08	100.2% 102.0% 92.4% 103.8% 104.1%	24-1-14 24-1-14 25-1-14 8-3-14 9-3-14	Ballarat Ballarat Wollongong Hobart Hobart
Aust	ralian Records:						
W40	Weight Throw 56lb Weight High Jump Shot Put Discus 4x100m Relay	George Mencik Althea Mackie Alex Lloyd Stuart Gyngell Stuart Gyngell Adam Farlow Jesse Matthews Derek Collinge Ryan Reid	ACT Qld ACT NSW NSW ACT ACT ACT ACT	16.92m 5.00m 1.35m 18.40m 50.65m 44.22s	102.9% - 86.0% 91.3% 68.4%	5-10-14 7-10-14 10-10-13 15-1-14 15-1-14 16-1-14	Turner ACT Turner ACT AIS ACT Wollongong Wollongong AIS Canberra
W50	200m	Gianna Mogentale	NSW	26.48s	96.2%	26-1-14	Wollongong
W75	4x400m Relay	Consie Larmour Jo Klemke Terri Jones Cory Collins	ACT ACT ACT ACT	8:44.09	-	13-2-14	AIS ACT
W35	4x800m Relay	Petrina Brown Katie Menzies Lee-Anne Grosvenor Jeanette Flynn	Qld Qld Qld Qld	10:10.71-		15-2-14	SAF Nathan
M45	High Jump	Chris Anderson	WA	1.90m	90.2%	16-2-14	Perth
M30	Mile	Scott Tamblin	WA	4:11.94	89.8%	22-2-14	Perth
W35	4x1500m Relay	Petrina Brown Katie Menzies Lee-Anne Grosvenor Anne Ryan	Qld Qld Qld Qld	22:25.56	-	22-2-14	SAF Nathan
W50	60m	Gianna Mogentale	NSW	8.18s	97.9 %	23-2-14	Glendale
M75	Pentathlon	Don Fraser	ACT	3360pts	-	27-2-14	AIS ACT
M85	100m	Gwen Gleeson	ACT	25.19s	77.4 %	8-3-14	Hobart
	Weight Throw	Ricard Meiring	NSW	19.08m	79.7 %	8-3-14	Hobart
	200m	Gwen Gleeson	ACT	58.33s	72.0%	9-3-14	Hobart
	Javelin	Miriam Cudmore	SA	22.63m	82.4%	9-3-14	Hobart
	Discus	Stuart Gyngell	NSW	50.78m	68.6%	9-3-14	Hobart
	60m	Gianna Mogentale	NSW	8.17s	97.9%	10-3-14	Hobart
W85	60m	Gwen Gleeson	ACT	14.78s	79.8%	10-3-14	Hobart







W55	1500m	Robyn Basman	NSW	5:13.43	94.3%	8-3-14
M80	1500m	David Carr	WA	6:31.59	86.5%	8-3-14
W65	Long Jump	Kerry Johnstone	Tas	3.76m	80.9%	8-3-14
M65	Long Jump	John Searle	NSW	5.04m	89.1%	8-3-14
M90	Weight Throw	Max McKay	NSW	6.70m	59.3%	8-3-14
M40	1500m Walk	Dean Nipperness	Qld	6:06.67	90.5%	8-3-14
M45	1500m Walk	James Christmass	Vic	6:27.58	88.5%	8-3-14
M80	2k Steeple	David Carr	WA	9:52.23	99.2%	9-3-14
M35	Hammer	Ricard Meiring	NSW	60.34m	73.9%	9-3-14
M90	Hammer	Max McKay	NSW	16.40m	60.6%	9-3-14
M50	Triple Jump	Nick Hodgson	Vic	12.40m	82.3%	9-3-14
M65	High Jump	John Searle	NSW	1.46m	88.0%	9-3-14
M45	60m	Krzysztof Wardecki	NSW	7.53s	92.6%	10-3-14
W35	60m	Wendy Seegers	WA	7.92s	88.4%	10-3-14
M30	110m Hurdles	Greg Eyears	NSW	14.76s	86.7%	10-3-14
M65	10k Road Walk	Andrew Jamieson	Vic	53:44	92.4%	10-3-14
M35	Pole Vault	Geoff Gibbons	Tas	4.10m	71.1%	10-3-14
M50	Shot Put	Stuart Gyngell	NSW	17.97m	69.1%	10-3-14
M90	Shot Put	Max McKay	NSW	4.85m	51.5%	10-3-14

Victorian Records:

W60	Discus	Chris Schultz	28.30m	61.4%	19-10-13	Brazil
W60	Shot Put	Chris Schultz	10.56m	81.7%	24-10-13	Brazil
W45	3000m	Julie Norney	10:13	90.2%	19-12-13	Melb Uni
W50	High Jump	Michele Hossack	1.36m	84.5%	5-1-14	Bendigo
M50	Triple Jump	Nick Hodgson	12.47m	82.8%	19-1-14	Knox
M45	400m	Andrew Wilcox	52.16s	91.8%	28-2-14	Albert Park
M45	400m	Andrew Wilcox	51.92s	92.2%	9-3-14	Hobart
W40	2k Steeple	Sharon Pedersen	7:24.87	92.1%	15-3-14	Burwood East

Clyde Riddoch

VMA Records Officer

14 Joan Street, Sunshine West Vic 3020

Telephone 03 9363 2515 (H), Mobile 0439 902 907, Email: clyderiddoch@msn.com



ONLINE REGISTRATION

VMA Registration Fees (from 1/10/2013)

Note: Fees will now become due for 2014 from 1/10/14. Cover will be until Dec 31 2014.

The new fees will begin with the start of on-line registration

Renewing:

2013 VMA member	\$35	_
2013 VMA members – two at same address	\$55	
2013 VMA member (80+) – member for immed. 5 years	\$0	
Life member (competing)	\$0	
Associate Member (under age <30)	\$20	TEV S
Venue Volunteer (non competing)	\$0	
New (and Lapsed) Members:		
New member – includes joining fee	\$45	ICTORIAN MASTERS ATHLETICS
New members – two at same address	\$75	PIASTERS ATTLETTES
New Member registered with AV club	\$35	

On-line registration will be available from 1 October 2013. A link from the VMA web-site will lead to On-line registration. A direct web address will also be established.

VMA is also investigating making payment of uniforms available through the on-line registration link although one would still need to collect from Graham Philpott or have them sent through him.

All registrants will receive a confirmation of payment. Payment is via credit card. Either Visa or Master Card.



Victorian Masters Athletics Inc. - Venue Managers

Venue	Manager	Address	Phone
Aberfeldie	John Dean	3 Pearl Street Essendon West 3040 jkdeano@hotmail.com	9337 7179
Casey	Paul Olsson	olssonpf@bigpond.net.au	0408 340 151
Coburg	Neville Wilson	11 Prospect Road, Rosanna 3084 nlw@melbpc.org.au	9459 7827
Collingwood	Helen Brown Heather Johnstone John Pocock	helenrbrown@bigpond.com johnno88@tpg.com.au pocockjr@bigpond.com	0419 363 905 0412 353 696 0412 077 223
Croydon	Pam Tindal	9 Yallambee Way, Croydon martynti@bigpond.net.au	9723 3271 0416 006583
	Karen Archer	quinarcher@aapt.net.au	0414 701 772
Doncaster	Graham Walter	99 Birmingham Road, Mt. Evelyn 3796 nicolerwalter@bigpond.com	9736 4433
East Burwood	Peter Dodgshun	18 Cresswell Cres, Mitcham 3132	0419 872130
	Gerald Burke	peterdodgshun@optusnet.com.au 1 Sartre Ct, Glen Waverley 3150 geraldburke@optushome.com.au	0408 315471
	Jack Fredrickson	38 Romoly Drive Forest Hill 3131	9802 6926
Frankston	John Hallo Graham Kilfoyle	thehallos@optusnet.com.au	5975 6866 0421 707788
Geelong	Alan Jenkins	171 Hope Street, Geelong West ajenkins@dow.com	5221 7468 0419 314 568
Glen Eira	Andrew Edwards	33 Chapel Road Moorabbin Vic 3189 Leedsfan2@optusnet.com	9555 4226
17	Judy Wines	judywines@bigpond.com	9885 4904
Knox	Lavinia Petrie	12 Jeannette Maree Court, Kilsyth 3137 ljpetrie@alphalink.com.au	9728 3929
	Tracey Carpenter	traceycarpenter@y7mail.com	0407 093 132
Mentone	Ted McCoy Ashley Page	24 Blackwood Avenue, Mentone 3194 14/102B Country Club Drive, Safety Beach Vic 3936 apa16161@bigpond.net.au	9583 3280 0448 866025
Southern	Meredith Radford	31 Muirfield Avenue Fingal 3939	5988 6221
Peninsula	Alan Radford John Sutton	radfordguns@sctelco.net.au 15 Roblyn Crescent, Tootgarook 3941 jsutton2@optusnet.com.au	5985 9017
	Greg Lovejoy		5982 0449
Springvale/	Alan Bennie	75 Bertrand Avenue, Mulgrave 3170	9547 2978
Noble Park	Anthony Doran	alanbennie@optushome.com.au anthonyjdoran@y7mail.com	9547 7320
Throwers	Graeme Rose	71 Union Road, Surrey Hills 3127 grarose@yahoo.com	9836 2350
	Ken Priestley	knjoy@bigpond.net.au	0417 134 601



Victorian Masters Athletics Inc.

Venues

ABERFELDIE Athletic Track Aberfeldie Park, Corio Street, Melway 28 D6

Moonee Ponds

Wednesday nights, 7 - 9pm

160 Berwick - Cranbourne Rd, Cranbourne East Melway134 E8 **CASEY**

Monday nights, 7-9pm

COBURG Athletic Track Harold Stevens Athletic Field, Melway 18 A9

> Outlook Road, Coburg Thursday nights, 7 - 9pm

PLEASE NOTE

Coburg Track now upgraded. Reverts to Thursday Nights as usual

COLLINGWOOD Athletic Track	George Knott Reserve, Heidelberg Road,	Melway 30 F12
	Clifferen 11:11	

Clifton Hill

Tuesday nights, 7 - 9pm

CROYDON Athletic Track Behind Arndale Shopping Centre, Melway 50 K5

> Mt.Dandenong Road, Croydon Tuesday nights, 7 - 9pm

Rieschieks Reserve, George Street, **DONCASTER** Athletic Track Melway 33 J11

East Doncaster

Monday nights, 7.30pm

EAST BURWOOD Athletic Track Burwood Road, opp. Mahoneys Road, Melway 62 C7

> behind basketball stadium Thursday nights, 7 - 9pm

FRANKSTON Athletic Track Ballam Park, Bananee Terrace, Frankston Melway 103 B4

Thursday nights, 7 - 9pm

GEELONG Athletic Track Landy Field, off Barwon Terrace, Geelong Melway 228 C7

Wednesday nights, 6 - 8pm

GLEN EIRA Athletic Track Duncan McKinnon Reserve, Melway 68 K9

> cnr North Road & Murrumbeena Road Tuesday nights, track events, 7 - 9pm.

Sunday, field events

KNOX Athletic Track Bunjil Way, off Ferntree Gully Road, Melway 73 D7

Scoresby

Wednesday nights, 7 - 9pm

Dolamore Reserve, **MENTONE** Athletic Track Melway 87 B6

cnr First Street & Queen Street, Mentone

Wednesday nights, 7 - 9pm

Ross Reserve, Memorial Drive, SPRINGVALE/NOBLE PARK Melway 80 E12

off Corrigan Road, Springvale Wednesday nights, 7 - 9pm

Truemans Road, Tootgarook (off Nepean Hwy), **SOUTHERN PENINSULA** Melway 169 E6

Wednesday nights, from 6 pm in daylight saving, Athletic Track

Sunday in winter - 9am



Victorian Masters Athletics Inc.

President	Russ Oakley	9720 8835	12 Danielle Crescent, Heathmont 3135 oakanru@bigpond.com			
Vice President	Tony Bradford	9749-2248	6 Merrett Ave., Hoppers Crossing 3029 anthonybradford@bigpond.com			
Secretary	Phil Urquhart	9572-0805 0419357823	21 Holywood Grove, Carnegie runphil@bigpond.com			
Asst Secretary	Chris Murphy	9547 6324	32 Hilton Avenue, Springvale 3171 czm@stbedes.catholic edu.au			
Treasurer	Al Willey	9870 7616	42 Sonia Street, Ringwood 3134 alpen.willey@bigpond.com			
Club Captain	Lavinia Petrie	9728 3929	12 Jeanette Marie Court Kilsyth 3137 ljpetrie@alphalink.com.au			
Committee	Graeme Rose	9836 2350	71 Union Road, Surrey Hills 3127 grarose@yahoo.com			
	Don Chambers	0408 654209	19 High St., Rutherglen 3685 dmchambers@bigpond.com			
	David Sheehan	97587512	3/39 Mountview Road, U. F. Gully 3156 david.sheehan@parmalat.com.au			
	Andrew Edwards	95554226	33 Chapel Road Moorabbin Vic 3189 Leedsfan2@optusnet.com			
	Shane Draper		c/o Aberfeldie Venue			
Past President	Rob Waters	9318 3802	5 Bellevue Court, Maribyrnong 3032			
Hon. Auditor	Peter Le Get has resigned. Position Vacant					
Webmaster	Ralph Bennett		vicvets@yahoo.com.au			
Uniforms	Graham Philpott	9568 0495	4/8 Hyslop Parade, East Malvern 3145			
Subscriptions	Astrid Rose	9836-2350	grarose@yahoo.com			
Records Officer	Clyde Riddoch	9363 2515	14 Joan Street, Sunshine West 3020 clyderiddoch@msn.com			
Footprints Editor	Russ Dickenson	9870-8103	4 Braewood Ave., Ringwood East 3135			
Around The Grounds Judy & Ken Walters		0418333569	dicko@iinet.net.au			
Around The Ground			·			
Around The Ground Throwers' Group		0418333569	dicko@iinet.net.au 7 Waters Ave. U. F. Gully 3156			