WWW.VICMASTERSATHS.ORG.AU

R

NTS

WHO'S GOT SHORT

CROPPED SILVER

HAIR AND CAN

RUN A BIT ?

ALL THE RESULTS FROM THE VIC CHAMPS

NOW LAVINIA SETS NEW WORLD BEST FOR THE MARATHON

SHOULD WE BE ANTI ANTI INFLAMMATORIES ?

mildance




Editorial

The Vic Champs were very interesting. Lots of good athletes missing but still some wonderful performances. There seemed to be a lot of 90% age graded performances and a swag of records. Scanning through Clyde's report (and thanks again Clyde for the work you do) I was super impressed with Paul Turners M60 60m record 97.1%, a couple of jumps records by Nick Hodgson, Val Worrel's 2 Australian and 5 Victorian records and, of course, everybody's favorite nonagenarian Jim Sinclair's 3 Vic records.

Let me remind you that entries to our main events are now online only. The 3k and the 10k Track are already open for entries - see "What's On". If you have a problem with this, see someone at your Venue or contact me 0418333569.

I don't exactly have writers block, just a combination of other things on my plate, so let me put it this way :





Looking forward to the Nationals in Syd-un-ey,

Russ Dickenson

CONTENTS

- P.3 Masterpieces. What's On
- P.4 Advert VMA 3k Championship
- P.5 Advert Peter Colthup Self Handicap
- P.6 Results Andy Salter
- P.7 Results VMA 5k Walk Champs
- P.8-9 Results Neighbours Night
- P.10 Results Manningham Mile Article - Jim Crawford
- P.11 VMA in AV
- P.12-34 Results VMA T&F Championships
- P.35 Letter to the Editor
- P.36 Results AMA Decathlon & Heptathlon
- P.37-38 Results VMA Throws Pentathlon
- P.39 Article Should we be Anti Anti -Inflams ?
- P.40 Notice AGM
- P.41 Nomination of Candidates
- P.42-43 Clyde's New Record Report
- P.44 Pit Lane
- P.45-47 Venues, Officials etc.

OUR COVER Answer : Stacey Van Dueren and Lavinia Petrie. Stacey is presented with the Mike O'Neill Trophy, by Lavinia, for the best age graded performance in the 1500m by Men or Women.

• RAG FI	
Athletes Moving	into
a New Age Gro	oup
EARL COOK	into M85
GEORGE SIMONS	into M80
BARRY BROOKS	into M75
TONY JOHNSON	into M75
TREVOR JUPP	into M75
BARRIE WICKS	into M75
TONY GUTTMANN	into M70
CLARRIE JACK	into M70
MICHAEL DAVIN	into M65
IAN TREGEAR	into M65
KEN FUHRMEISTER	into M60
LYNNE O'DEA	into M60 🛛 🔍
CHERIE ARMOUR	into W55
CARYL GINDERS	into M55
NORMAN MAGUIRE	into M55
PETER MCDONALD	into M50
HELEN BRYAN	into W45
STEPHEN DAY	into M45
STEWART DOBRZYNSKI	into M45
GAELYNE KENSHOLE	into W45
	into W45
ALISTAIR BLOOM	into M35

FeetPRINTS

Masterpieces

LAVINIA BREAKS WORLD W70 BEST

At the Wangaratta Marathon on 22 February, Lavinia Petrie extended her assault on the W70 World Records. She now has broken every record from 1500m to the Marathon. Her mile best may not have been ratified due to insufficient stopwatches.

"I was pretty excited, I was actually aiming for the Australian record, which was a 4:03:00," Petrie said, hailing from Kilsyth in Melbourne.

"I've run 23 marathons since 1977, the best time I did was a 2:55:42 in 1978 but I hadn't run a marathon in five years coming into Wangaratta.

"I had no idea whatsoever what time I was running, I had turned on my stop watch but after about one kilometre I went to look at it and my eyes couldn't focus, being older I need to wear glasses. "Until half way when we run under the gantry, I had been expecting a 1:55 but instead I saw 1:48 so I thought 'I'm running well here' and kept calm until the end.

"I had a twinge in my leg after about 10km, but I worked out each kilometre and I'm really pleased with my time."



Lavinia (left) with Wangaratta Marathon Director Sharon Scholz

From John Sutton Southern Peninsula Venue - Our Truemans Rd. track is being repaired from late March and we will not be using it till the next daylight saving period commences. In the meantime we will be having cross country runs approx. each fortnight. If other members are interested please contact the Venue Managers for details. That's Meredith and Alan Radford 5988 6221 or John Sutton 5985 9017

What's On

Browne Shield Events

any queries on VMA running races can be directed to Club Captain Lavinia Petrie 9728 3929 or ljpetrie@alphalink.com.au

2015	
April 3-6	2015 Australia Masters Athletics Championships
-	The Crest Athletics Track, McClean St, Bass Hill, Bankstown, NSW. Entries Closed.
April 19	VMA 3k Track - Duncan McKinnon - 11.30 am - Entries now open - see VMA website.
April 28	VMA 10k Track - Collingwood - Entries now open - see VMA website. #
April 29	Peter Colthup 5 Miles Self Handicap - Dolamore Reserve, Mentone (Melway 87 B6).
May 17	VMA 8k Cross Country - Yarra Bend Park #
July 19	VMA 10k Road - Braeside Park #
August 4-16	World Masters Athletics T&F Championships - Lyon, France - www.lyon2015.com
August 23	VMA 10 Mile Road - Princes Park #
September 6	VMA Half Marathon - Kevin Bartlett Reserve. #
October 5-10	Oceania Masters Athletics - Rarotonga Cook Islands
October 3-10	2015 Australia Masters Games - Adelaide
2016	
Oct 26-Nov 6	World Masters Athletics T&F Championships - Perth, Australia - www.perth2016.com
2017	
March 18-25	World Masters Athletics Indoor Championships - Daegu South Korea
April 21-30	World Masters Games - Auckland New Zealand



VMA 3 KM CHAMPIONSHIP 2015

Duncan Mackinnon Athletic Track

Sunday 19th April

The VMA 3 km Championship for Men and Women will be held on Sunday 19th April prior to the VMA Annual General Meeting.

> Entry is online only through the VMA website www.vicmastersaths.org.au

> > Entry fee: \$10

If you need help to enter speak to your Venue Manager or contact Lavinia Petrie 12 Jeanette Maree Court Kilsyth 3137 Ijpetrie@alphalink.com.au Ph. 9728 3929

Program

11.30 am

3 km Victorian Championship

 if numbers are large separate divisions will be run.

12.30 pm

Lunch - Packer Park Pavilion, 120 Leila Road Carnegie.

1.00 pm AGM

PETER COLTHUP 5 MILES SELF HANDICAP

An invitation is extended by the Mentone Venue to all Masters to take part in the 21st Annual PETER COLTHUP 5 Miles (8.045km) Road Self Handicap to be held on *Wednesday April 29th 2015 at Dolamore Reserve, Mentone (Melway 87 B6)*.

You will have the opportunity to add your name to the illustrious past winners of the most handsome trophy in Masters Athletics - a magnificently crafted perpetual trophy carved by Louis Waser.

Medals will also be awarded to placegetters and there will also be fastest time medals for M40+ and W35+.

You will also be helping to remember Peter Colthup and the tremendous contribution that he made to Victorian Masters.

The 5 Miles Self Handicap will be held as part of the regular Mentone Wednesday night competition. The program will be as follows :-


- 6.40 600m Walk
- 6.50 300m E.T.
- 7.00 1000m Self Handicap
- 7.15 Road Peter Colthup 5 Miles Self Handicap
- 7.20 70m E.T.
- 7.30 5 Lap Spiral E.T. Walk on track
- 8.30 Supper and Presentations

Entry fee of \$3.00 to be paid on the night.

To facilitate handicapping the event will be conducted on a Self Handicap basis whereby you provide the starter with your estimated time for 5 miles and you will be started on the basis of your estimate but to deter an athlete seeking an advantage by submitting a slow time placegetters must not run more than 40 seconds faster than their estimate otherwise they will not be eligible for prizes.

Marge Colthup, Luke (Peter's grandson) and the Mentone members look forward to your participation in this special Masters event.

RESULTS - ANDY SALTER RELAY 2015



The 32rd running of the Andy Salter relay was held at Springvale/Noble Park on February 4th. By far the longest running inter venue event on the Masters calendar (with no rule changes since its inception) it continues to be popular with competitors from 8 venues attending. A very pleasant evening which actually turned quite cool for the officials greeted the runners and walkers. With a total of 19 run teams and 8 walk teams there were 100 competitors which is better than the last couple of years. Such a good crowd made for an enjoyable evening with the usual post mortems over supper.

It was no great surprise that Knox came to maintain their current fairly long streak of wins and like last year they did it easily and trounced the opposition. They now have the honour of won the trophy the most number of times with 11 wins. The only very small consolation for other venues is that their winning time was 7 seconds slower than last year.

Results were

1st Knox	(Julie Norney, Mike Rennie, Pa	ul Connor and Mike Bieleny) -	43.13
2nd Knox No.2	(Helen Stanley, Graeme Leticq	, Brad Eade, John Graham) -	48.55
3rd Croydon	(Pam Tindal, Graeme Murfett,	Rob Stagg, Andrew Egginton)	50.03
Fastest female -	Julie Norney - 11.16	Fastest male - Mike Bieleny - 10.	13

In the estimated time category the Southern Peninsula team of Barry Jeffs, Nonie Chan, Barry Fry and Russell Dow were only 7 seconds out. Their walkers team of Heather Carr, Greg Lovejoy and Penny Hall did even better being only 4 seconds out. Southern Peninsula are good supporters of our events and it was fitting they should collect some trophies.

After the event a sumptuous supper was enjoyed and the usual convivial conversation took place. Many thanks to the Springvale crew for organising the supper (particularly Celia Johnson as chief co-ordinator) and the officials for recording etc. As usual our members do a great job and make life easy for the venue manager.

Alan Bennie

Venue Manager, Springvale/Noble Park





Above.

The winning Knox team - Paul Connor, Julie Norney, Mike Rennie and Mike Bieleny

Left.

The 2nd. placed Knox team - Graeme Leticq, Brad Eade, Helen Stanley and John Graham



RESULTS - VMA 5000M RACEWALK CHAMPIONSHIPS

DOLOMORE OVAL, MENTONE, SUNDAY 8 FEB 2015

Officials: Tim Erickson, Ralph Bennett, Mark Donahoo, Damien Elms, Tony Doran, Bill Carr, Colin Thompson, Bob Gardiner Judges: Peter Vysma (chief), Gordon Loughnan, Lloyd Nichols, Stuart Cooper

VMA 5000M CHAMPIONSHIPS - WOMEN W35	TIME	AG%
1 Sandra Geisler W50	0:27:48	72.50
1 Donna Elms 2 Carolyn Rosenbrock 3 Sandra Howorth W55	0:32:05 0:32:11 0:37:46	71.53 71.31 60.19
1 Pam Tindal W60	0:26:42	87.68
1 Alison Thompson W65	0:31:29	79.42
1 Heather Carr W70	0:30:07	87.26
1 Gwen Steed W75	0:34:20	84.63
1 Margaret Beaumont W80	0:43:45	72.26
1 Pam Mews	0:56:45	58.97
VMA 5000M CHAMPIONSHIPS - MEN M40	TIME	AG%
1 Rupert Van Dongen M45	0:34:22	55.03
 Stuart Kollmorgen James Christmass David Smyth M50 	0:24:16 0:26:00 0:28:28	81.08 77.55 69.12
1 Simon Evans	0:26:48	79.18
2 Bernie Keirl M55	0:27:59	73.90
1 Mark Donahoo M60	0:25:33	84.54
1 Clyde Riddoch 2 John Graham M65	0:30:41 0:32:09	73.84 72.71
1 Des Middleton M70	0:36:47	66.48
1 Ralph Bennett DQ Barrie Wicks M75	0:29:28 DQ	88.31
M75 1 Bob Gardiner 2 John Morrison DQ Ian Beaumont	0:32:17 0:37:52 DQ	86.44 70.60

Featprints

NEIGHBOURS NIGHT 2015 THE BARB DALGLEISH 4 X 200M RELAY

Held on Tuesday 3/03/15

For the past 10 years a 'track meet' with a difference has been held at the Coburg venue.

Neighbours Night is when the Aberfeldie, Coburg, Collingwood and Doncaster venues have a 4x200Metre relay challenge. The criteria is that each gender be represented in teams and that runners ages add to a minimum of 180 years.

The trophy is called the Barb Dalgleish Neighbours Trophy, remembering the Coburg runner of years past. This year the event was held on 3rd March at the Collingwood track (because the Coburg track was under repair).

Twelve teams entered making 3 heats x 4 teams in each. The fastest six teams made the final and the final resulted in Collingwood winning from Doncaster and Aberfeldie.

During supper in the clubrooms Neville Wilson presented the trophy to the winning team.

There was a sombre note when Neville asked for a minutes silence following the death of Peter Dalgleish, (son of the late Barbara Dalgleish) who died the day before. This was the first time the trophy was presented by someone other than a member of the Dalgleish family.

Over 100 people were in attendance for the evening - a most successful event.

FII	NAL RESULTS		Time				
1	Collingwood Cougars		1:47.8	4	Collingwood Comets		1:56.7
	HOWDEN Keith	69			CORNEY Anna	47	
	KOKKINOS Alex	39			DELL Tony	52	
	VAN DEN BULK Jeanet	te 37			GAUNT Peter	55	
	VIRTUE Peter	54			LOVELL Scott	49	
2	Doncaster Dynamos		1:50.4	5	Coburg BlueStones		1:57.1
	FANNING Sheila	40			ELY Fiona	45	
	LUCK Greg	52			MAGUIRE NORMAN	54	
	McCONNELL David	62			O'NEILL Paul	49	
	MILANO Mark	43			WHITEHALL Geoff	66	
3	Aberfeldie Arrows		1:52.7	6	Doncaster Duds		2:05.6
	KASAPIS Anna	37			CHAMPION Greg	60	
	PAPWORTH John	46			ROSEVEAR Philip	65	
	SHORTT Richard	43			SMITH Donna	43	
	SIMMONS Mark	53			WRIGHT SHAUN	45	

First Heat 1 Aberfeldie Arrows	Time 1:52.7	Second Heat Time 1 Collingwood Cougars 1:50.6	,	Time 1:53.7
KASAPIS Anna 37 PAPWORTH John 46		HOWDEN Keith 69 KOKKINOS Alex 39	FANNING Sheila 40 LUCK Greg 52	
SHORTT Richard 43 SIMMONS Mark 53		Vanden.BULK Jean. 37 VIRTUE Peter 54	McCONNELL David 62 MILANO Mark 43	
2 Coburg BlueStones	1:53.7	2 Doncaster Duds 2:03.5	5 2 Collingwood Comets	1:58.5
CHISHOLM David 46 ELY Fiona 45		CHAMPION Greg 60 ROSEVEAR Philip 65	CORNEY Anna 47 DELL Tony 52	
MAGUIRE NORMAN 54		SMITH Donna 43	LOVELL Scott 49	
O'NEILL Paul 49 3 Collingwood Cheetahs	2:19.7	WRIGHT SHAUN 45 3 Collingwood Chestnuts 2:15.7	STUART Will 35 7 3 Coburg Lakers	2:15.5
ADRIEN Gerard 54		GARGANIS Clare 44 GAUNT Peter 55	MEANEY Michael 59 O'NEILL Anne 45	
BLOOM Alistair 34 HERTZ Julie 57		HERBSTREIT Herbie 62	PORTER Gordon 53	
LEWIS Rob 67 4 Collingwood Cobblers	2:22.6	NICHOLSON David 48 4 Coburg All-comers 2:35.2	WHITEHALL Geoff 66 4 Collingwood Comedians	2:31.0
4 Collingwood Cobblers DOYLE Kylie 44 HALLETT Len 65 HAYWARD Chris 60 HOPKINS Jim 65	2.22.0	BLAKE Gary 58 CARTER Kenneth 62 O'NEILL Ethan 45 O'NEILL Jackson 45	FABRE Sofie 45 JOHNSTONE Peter 78 LEDDIN Bernie 67 WINNEN Ian 53	2.31.0



FeetPRINTS





Above : The winning team Jeannette Van Den Bulk, Peter Virtue, Keith Howden and Alex Kokkinos.

Right : John Papworth takes the baton from Anna Kasapis while Jim Hopkins, Alistair Bloom and Paul O'Neill wait their turn.

Below : Keith Howden passes to Peter Virtue.

Below Right : The mighty Collingwood contingent en masse.







F®®TPRINTS

RESULTS - MANNINGHAM MILE Held 23 March 2015

Those of you who used to attend the Landy Trophy will remember the Manningham Mile as an elite event for junior and open age athletes. Well it has now "morphed" into an age graded handicap for Masters Athletes.

The runners set off at a time according to their age and with Lavinia Petrie going first there was little doubt who would be home first. Second placegetter Rob Schwerkolt, himself a World Champion from Sacramento, did run beautifully to get within about 120 metres of Lavinia.

1st	Lavinia Petrie
2nd	Robert Schwerkolt
3rd	Colin Page
4th	Annette Pelgrim
5th	Matt Scholes
6th	Graham Walter
7th	Colin Williams

Age	H'cap Ad	tual time
71	1.13	6.38.6
45	3.22	4.46.1
60	2.47	5.52.1
60	2.03	6.42.8
45	3.22	5.42.1
57	3.00	6.14.7
65	2.32	6.42.9

6.38.6 8t 4.46.1 9t 5.52.1 1(6.42.8 1 5.42.1 12 6.14.7 13 6.42.9

th	Elizabeth Grover	51	2.36	7.03.8
th	Christopher Worsnop	55	3.00	7.04.2
0th	Angela Champion	47	2.49	7.16.7
1th	Shaun Wright	45	3.22	7.03.4
2th	Katrina Philip	51	2.36	7.59.1
3th	Robert Davey	75	1.49	10.43.8
	John Aughey	77	DNF	

ATHLETICS

Runner has plenty of miles left in his legs

Paul Amy

HE did it for old time's sake. On the day he turned 80, Jim Crawford ran four laps of Port Melbourne's North Port Oval and memories of his youth came rushing at him.

It was at the historic ground in 1950 that Crawford won his first mile race, as a schoolboy from St Joseph's Technical College in Park St, South Melbourne.

He repeated the feat a year later.

Crawford had fancied himself as a 100m runner, but a teacher suggested he give the mile a go.

He did, and knew he was on to something when he defeated all the senior boys.

"Good thing the teacher told me to try the mile. I'd have been lucky to make the 100m relay team," he reflected.

But he went on to run thousands of miles: from 1957 to 1990 he completed 133 marathons, including two for the Victorian team at the Australian championships,

in 1958 and '62.


The 1962 race was also a trial for the Commonwealth Games team and he had a top-10 finish. He considers running for his state the highlight of his long athletics career.

In 1951 Crawford linked with South Melbourne Athletic Club, getting his name in the paper for doing nothing but join as a new member. His brother Colin was so impressed he joined the club too. At various times Crawford held the South Melbourne record for the 5000m, 10 mile, one-hour run, twohour run, 15-mile road run and 20-mile run.

Colin Crawford said his brother often trained under the cover of darkness.

"His coach used to say, 'Don't run any further, Jim, you'll burn yourself'. So he'd come home and run around St Vincent's Gardens at night so he wouldn't be seen!"

Despite his advancing years Crawford still competes in veterans athletics on Tuesday nights and with



Jim Crawford back at North Port Oval where he won a foot race in 1950. Picture: Paul Loughnan

his old pal Gordon Cumming does a lap of Albert Park lake every Thursday.

Just a sentimental trip. Most enjoyable," Crawford said of his return to North

Port Oval. "I ran a lot slower than I did all those years ago! A bit of a shuffle really.

He has no plans to stop running, figuring there are a few miles in the old legs yet.



FeetPRINTS

VMA IN AV SHIELD

VMA entered 2 Teams W40+ & M40+ in the Athletics Victoria T&F Competition. The Men's 40+ team once again had a successful season coming 2nd in Blue Zone and going onto the Finals. We have not missed the finals since forming the team 5 years ago.

Once again at finals time the stronger, the bigger clubs are a hurdle we need to overcome. We require more depth, especially Throwers, Hurdlers even a Pole Vaulter would be very handy.

The Women's 40+ team won Blue Zone, competing in the Finals for the 5th straight year. The women also had to battle against the stronger clubs whose teams are a lot younger than they are . The spirit and commitment of the team was evident throughout the year, it really stood out during the Final. When the heavens opened late in the program VMA was in 3rd position well behind 1st & 2nd teams . The ladies were determined to hold onto 3rd place , so fronting up for the relay in such trying conditions to retain 3rd position was typical of their spirit. Well done ladies you're a special group. Great Result.

WOMEN

- Linda Black Jeanne Bryan 70+ Vicki Charles 50+ Marlene Gourlay 60+ Janet Holmes 60+ Lynn Kisler 50+ Leeanne Monk 55+ Judy Pfanner 45 +Helen Stanley 55+ Gwen Steed 70+
- 50+Aberfeldie70+Mentone50+Glen Eira60+Glen Eira60+Glen Eira50+Aberfeldie55+Glen Eira45+Throwers55+Knox70+Mentone

MEN		
Ralph Bennett	70+	Mentone
Peter Black	60+	Aberfeldie
Sam Defanis	65+	E Burwood
Stewart Dobrzynsk	40+	Knox
Shane Draper	40+	Aberfeldie
Rob Italia	45+	Casey
Steven Quirk	55+	Country
Sean Riordan	45+	E Burwood
Richard Shortt	40+	Aberfeldie
Ewen Wilson	60+	Glen Eira
Russ Dickenson	65+	Croydon

Our Teams are made up of Members from 8 Venue`s, varying in ages (40+ - 70+)the majority are over 50. We are always on the lookout for members to join us. If you are interested please contact me or one of our members from your Venue.







FeetPRINTS



RESULTS VMA & AV

TRACK & FIELD CHAMPIONSHIPS HELD 14/03/2015 TO 15/03/2015 TOM KELLY ATHLETICS COMPLEX - DONCASTER



Women 60 Metre Sprint

M70-74 - Wind: -1.3

2 Ross Kent

Myer Vorchheimer

1

women 60 metre Spr	int			
W35-39				
1 Lisa Ryan	W36	WOD	9.18	75.38%
W40-44				
1 Sherry Gathercole	W44	CORIO	8.74	85.8 1%
2 Julie Aylward	W42	MEN	8.95	82.01%
W45-49 - Wind: -1.4				
1 Rachel Little	W47	BORD	8.86	87.47%
2 Jodi Chandler	W46	VMA	9.48	80.91%
3 Shobana Chetty	W48	VMA	10.28	76.17%
4 Tracey Howse	W49	WOD	10.59	74.79%
W50-54 - Wind: -1.3				
1 Linda Buttigieg	W51	WAV	9.28	87.07%
2 Vicki Charles	W52	VMA	9.70	84.23%
3 Cherie Armour	W54	GLG	10.24	81.35%
4 Maggie Armstrong	W52	VMA	10.41	78.48%
W55-59	1132	1100	10.11	70.10/0
1 Christine Bridle	W57	WAV	9.67	88.73%
W60-64				00.7 5/0
1 Donna Clarke	W61	VMA	10.57	84.30%
W65-69 - Wind: -1.3		1100	10.37	01.50%
1 Helen Steadman	W66	VMA	13.01	71.71%
W70-74		1100	13.01	7 1 . 7 1 / 0
1 Kathy Skultety	W73	VMA	11.39	88.15%
W75-79 - Wind: -1.1		1100	11.57	00.15/0
1 Shirley Coppock	W78	VMA	12.49	85.75%
i bintey copport		1100	12.17	00.10/0
Men 60 Metre Sprint				
M90+ - Wind: -0.8				
1 James Sinclair	M91	VMA	12.18	97.04%
M85-89 - Wind: NWI	////71	V/MA	12.10	77.04/0
1 Leo Coffey	M86	VMA	10.78V	91.65%
M80-84 - Wind: -0.8	1100	V/MA	10.760	71.0J/0
1 Brian Greaves	M81	VMA	10.20	89.31%
	M81 M80	VMA VMA	13.03	69.07%
2 Douglas Ramm M75-79 - Wind: -1.1	100	V/MA	13.03	09.07/0
1 Graeme Noden	M77	VMA	9.50	91.79%
			9.50 9.57	
2 Ron Arthur	M76			90.28%
3 Michael Hall	M76	CASEY C	9.81	88.07%
3 Colin Burnett	M75	VMA	9.81	87.16%
5 Russell Oakley	M75	VMA	10.11	84.57%
6 Anthony Bradford	M75	BEL	10.69	79.98%
7 Maxwell Brook	M78	VMA	10.85	81.20%
8 Allan Wood	M77	VMA	10.91	79.93%
9 Donald Chambers	M77	WOD	10.91	79.93%

M71

M72

MAC

VMA

9.71

9.96

85.48%

83.94%

The start of the M75 60 Metre Sprint From bottom : Don Chambers, Russell Oakley, Mike Hall and Ron Arthur.



1.65% - Victorian Record



M65-69	
--------	--

M65-69				
1 Dennis Aspinall	M67	VMA	8.64	93.63%
2 Philip Rosevear	M65	VMA	8.81	90.69%
3 Geoffrey Whitehall	M66	EAG	8.90	90.34%
4 William Carr	M66	VMA	9.09	88.45%
5 Graham Ford M60-64 - Wind: NWI	M65	DIV	9.14	87.42%
1 Paul Turner	M61	CORIO	8.02V	97.01% - Victorian Record
2 Ken Bruce	M61 M63	DIV	8.39	93.92%
3 John Neale	M63	PRES	12.54	62.84%
M55-59 - Wind: -1.1	14103	PRES	12.04	02.04/0
	M57	WEST	0 01	95 75%
	M57	WEST	8.84	85.75%
	M57	VMA	9.13	83.02%
	M59	GLG	9.40	81.70%
4 Christopher Worsnop M50-54	M57	OLX	10.47	72.40%
1 Norman Maguire	M54	ESS	8.30	89.52%
2 Michael Howse	M54	WOD	8.54	87.00%
3 Ken Taylor	M52	YRA	8.57	85.41%
-	M52	COBURG	8.62	84.92%
4 Gary Hennessy M45-49	MOZ	CODURG	0.02	04.72/0
1 Andrew Wilcox	M46	BOH	7.76V	90.46% - Victorian Record
2 Rob Italia	M49	VMA	8.24	87.01%
3 Kelvin Gray	M49 M47	CORIO	8.58	87.01%
M40-44 - Wind: -0.9	/\\ \4 /	CORIO	0.00	02.40%
1 Stewart Dobrzynski	M44	VMA	7.78	88.95%
2 Lalith Udugampala	M44 M43	DIV	7.85	87.52%
3 Gavin White	M43 M41	VMA	7.95	85.03%
4 David Trudgian	M41 M44	VMA	8.17	83.03% 84.70%
M35-39 - Wind: NWI	/ \\44	V/MA	0.17	04.70%
1 Duett Meximum	1120	1/14 4	7 401/	00 0 40/ M' (
1 Brett Maurer	M39	VMA	7.48V	89.04% - Victorian Record
2 Jacques Butcher	M39 M38	VMA KNOX	7.48V 8.01	89.04% - Victorian Recora 82.52%
	M38			
2 Jacques Butcher Women 100 Metre Sp	M38			
 Jacques Butcher Women 100 Metre Sp W75-79 - NWI Shirley Coppock W70-74 - NWI Kathy Skultety 	M38 Drint	KNOX	8.01	82.52%
 Jacques Butcher Women 100 Metre Sp W75-79 - NWI Shirley Coppock W70-74 - NWI Kathy Skultety W65-69 - NWI Helen Steadman 	M38 Drint W78	KNOX VMA	8.01 20.17	82.52% 81.36%
 2 Jacques Butcher Women 100 Metre Sp W75-79 - NWI 1 Shirley Coppock W70-74 - NWI 1 Kathy Skultety W65-69 - NWI 1 Helen Steadman W60-64 - NWI 1 Donna Clarke 	M38 Drint W78 W73	KNOX VMA VMA	8.01 20.17 18.03	82.52% 81.36% 85.58%
 2 Jacques Butcher Women 100 Metre Sp W75-79 - NWI 1 Shirley Coppock W70-74 - NWI 1 Kathy Skultety W65-69 - NWI 1 Helen Steadman W60-64 - NWI 1 Donna Clarke W55-59 - NWI 	M38 Drint W78 W73 W66 W61	KNOX VMA VMA VMA	8.01 20.17 18.03 20.08 16.73	82.52% 81.36% 85.58% 71.26% 81.71%
 2 Jacques Butcher Women 100 Metre Sp W75-79 - NWI 1 Shirley Coppock W70-74 - NWI 1 Kathy Skultety W65-69 - NWI 1 Helen Steadman W60-64 - NWI 1 Donna Clarke 	M38 Drint W78 W73 W66	KNOX VMA VMA VMA	8.01 20.17 18.03 20.08	82.52% 81.36% 85.58% 71.26%
 2 Jacques Butcher Women 100 Metre Sp W75-79 - NWI 1 Shirley Coppock W70-74 - NWI 1 Kathy Skultety W65-69 - NWI 1 Helen Steadman W60-64 - NWI 1 Donna Clarke W55-59 - NWI 1 Christine Bridle 	M38 Drint W78 W73 W66 W61	KNOX VMA VMA VMA	8.01 20.17 18.03 20.08 16.73	82.52% 81.36% 85.58% 71.26% 81.71%
 2 Jacques Butcher Women 100 Metre Sp W75-79 - NWI 1 Shirley Coppock W70-74 - NWI 1 Kathy Skultety W65-69 - NWI 1 Helen Steadman W60-64 - NWI 1 Donna Clarke W55-59 - NWI 1 Christine Bridle W50-54 - Wind: 0.8 	M38 Drint W78 W73 W66 W61 W57	KNOX VMA VMA VMA VMA WAV	 8.01 20.17 18.03 20.08 16.73 15.30 	82.52% 81.36% 85.58% 71.26% 81.71% 86.01%
 2 Jacques Butcher Women 100 Metre Sp W75-79 - NWI 1 Shirley Coppock W70-74 - NWI 1 Kathy Skultety W65-69 - NWI 1 Helen Steadman W60-64 - NWI 1 Donna Clarke W55-59 - NWI 1 Christine Bridle W50-54 - Wind: 0.8 1 Donna Burgess 	M38 Drint W78 W73 W66 W61 W57 W52	KNOX VMA VMA VMA VMA WAV BORDER	 8.01 20.17 18.03 20.08 16.73 15.30 14.21 	 82.52% 81.36% 85.58% 71.26% 81.71% 86.01% 88.11%
 2 Jacques Butcher Women 100 Metre Sp W75-79 - NWI 1 Shirley Coppock W70-74 - NWI 1 Kathy Skultety W65-69 - NWI 1 Helen Steadman W60-64 - NWI 1 Donna Clarke W55-59 - NWI 1 Christine Bridle W50-54 - Wind: 0.8 1 Donna Burgess 2 Linda Buttigieg 	M38 Drint W78 W73 W66 W61 W57 W52 W52 W51	KNOX VMA VMA VMA VMA WAV BORDER WAV	 8.01 20.17 18.03 20.08 16.73 15.30 14.21 14.64 	 82.52% 81.36% 85.58% 71.26% 81.71% 86.01% 88.11% 84.63%
 2 Jacques Butcher Women 100 Metre Sp W75-79 - NWI 1 Shirley Coppock W70-74 - NWI 1 Kathy Skultety W65-69 - NWI 1 Helen Steadman W60-64 - NWI 1 Donna Clarke W55-59 - NWI 1 Christine Bridle W50-54 - Wind: 0.8 1 Donna Burgess 2 Linda Buttigieg 3 Vicki Charles 	M38 Drint W78 W73 W66 W61 W57 W52 W51 W52 W51 W52	KNOX VMA VMA VMA VMA WAV BORDER WAV VMA	 8.01 20.17 18.03 20.08 16.73 15.30 14.21 14.64 15.41 	 82.52% 81.36% 85.58% 71.26% 81.71% 86.01% 88.11% 84.63% 81.25%
 2 Jacques Butcher Women 100 Metre Sp W75-79 - NWI 1 Shirley Coppock W70-74 - NWI 1 Kathy Skultety W65-69 - NWI 1 Helen Steadman W60-64 - NWI 1 Donna Clarke W55-59 - NWI 1 Christine Bridle W50-54 - Wind: 0.8 1 Donna Burgess 2 Linda Buttigieg 3 Vicki Charles 4 Cathy Orelli 	M38 Drint W78 W73 W66 W61 W57 W52 W51 W52 W53	KNOX VMA VMA VMA VMA WAV BORDER WAV VMA CHIL	 8.01 20.17 18.03 20.08 16.73 15.30 14.21 14.64 15.41 15.60 	 82.52% 81.36% 85.58% 71.26% 81.71% 86.01% 88.11% 84.63% 81.25% 81.03%
 2 Jacques Butcher Women 100 Metre Sp W75-79 - NWI 1 Shirley Coppock W70-74 - NWI 1 Kathy Skultety W65-69 - NWI 1 Helen Steadman W60-64 - NWI 1 Donna Clarke W55-59 - NWI 1 Christine Bridle W50-54 - Wind: 0.8 1 Donna Burgess 2 Linda Buttigieg 3 Vicki Charles 4 Cathy Orelli 5 Cherie Armour 	M38 Drint W78 W73 W66 W61 W57 W52 W51 W52 W53 W54	KNOX VMA VMA VMA VMA WAV BORDER WAV VMA CHIL GLG	 8.01 20.17 18.03 20.08 16.73 15.30 14.21 14.64 15.41 15.60 16.60 	82.52% 81.36% 85.58% 71.26% 81.71% 86.01% 88.11% 84.63% 81.25% 81.03% 76.93%
 2 Jacques Butcher Women 100 Metre Sp W75-79 - NWI 1 Shirley Coppock W70-74 - NWI 1 Kathy Skultety W65-69 - NWI 1 Helen Steadman W60-64 - NWI 1 Donna Clarke W55-59 - NWI 1 Christine Bridle W50-54 - Wind: 0.8 1 Donna Burgess 2 Linda Buttigieg 3 Vicki Charles 4 Cathy Orelli 5 Cherie Armour 6 Maggie Armstrong 	M38 Drint W78 W73 W66 W61 W57 W52 W51 W52 W53 W54	KNOX VMA VMA VMA VMA WAV BORDER WAV VMA CHIL GLG	 8.01 20.17 18.03 20.08 16.73 15.30 14.21 14.64 15.41 15.60 16.60 	82.52% 81.36% 85.58% 71.26% 81.71% 86.01% 88.11% 84.63% 81.25% 81.03% 76.93%
 2 Jacques Butcher Women 100 Metre Sp W75-79 - NWI 1 Shirley Coppock W70-74 - NWI 1 Kathy Skultety W65-69 - NWI 1 Helen Steadman W60-64 - NWI 1 Donna Clarke W55-59 - NWI 1 Christine Bridle W50-54 - Wind: 0.8 1 Donna Burgess 2 Linda Buttigieg 3 Vicki Charles 4 Cathy Orelli 5 Cherie Armour 6 Maggie Armstrong W45-49 	M38 Drint W78 W73 W66 W61 W57 W52 W51 W52 W53 W54 W52	KNOX VMA VMA VMA VMA WAV BORDER WAV VMA CHIL GLG VMA	 8.01 20.17 18.03 20.08 16.73 15.30 14.21 14.64 15.41 15.60 16.60 16.77 	82.52% 81.36% 85.58% 71.26% 81.71% 86.01% 88.11% 84.63% 81.25% 81.03% 76.93% 74.66%
 2 Jacques Butcher Women 100 Metre Sp W75-79 - NWI 1 Shirley Coppock W70-74 - NWI 1 Kathy Skultety W65-69 - NWI 1 Helen Steadman W60-64 - NWI 1 Donna Clarke W55-59 - NWI 1 Christine Bridle W50-54 - Wind: 0.8 1 Donna Burgess 2 Linda Buttigieg 3 Vicki Charles 4 Cathy Orelli 5 Cherie Armour 6 Maggie Armstrong W45-49 1 Rachel Little 	M38 Drint W78 W73 W66 W61 W57 W52 W51 W52 W51 W52 W53 W54 W52 W54 W52	KNOX VMA VMA VMA VMA WAV BORDER WAV VMA CHIL GLG VMA BORDER	 8.01 20.17 18.03 20.08 16.73 15.30 14.21 14.64 15.41 15.60 16.60 16.77 13.19 	82.52% 81.36% 85.58% 71.26% 81.71% 86.01% 88.11% 84.63% 81.25% 81.03% 76.93% 74.66% 90.07%
 2 Jacques Butcher Women 100 Metre Sp W75-79 - NWI 1 Shirley Coppock W70-74 - NWI 1 Kathy Skultety W65-69 - NWI 1 Helen Steadman W60-64 - NWI 1 Donna Clarke W55-59 - NWI 1 Christine Bridle W50-54 - Wind: 0.8 1 Donna Burgess 2 Linda Buttigieg 3 Vicki Charles 4 Cathy Orelli 5 Cherie Armour 6 Maggie Armstrong W45-49 1 Rachel Little 2 Heather Marasco 	M38 Drint W78 W73 W66 W61 W57 W52 W51 W52 W51 W52 W53 W54 W52 W54 W52 W47 W46	KNOX VMA VMA VMA VMA WAV BORDER WAV VMA CHIL GLG VMA BORDER VMA	8.01 20.17 18.03 20.08 16.73 15.30 14.21 14.64 15.41 15.60 16.60 16.77 13.19 15.43	82.52% 81.36% 85.58% 71.26% 81.71% 86.01% 88.11% 84.63% 81.25% 81.03% 76.93% 74.66% 90.07% 76.15%
 2 Jacques Butcher Women 100 Metre Sp W75-79 - NWI 1 Shirley Coppock W70-74 - NWI 1 Kathy Skultety W65-69 - NWI 1 Helen Steadman W60-64 - NWI 1 Donna Clarke W55-59 - NWI 1 Christine Bridle W50-54 - Wind: 0.8 1 Donna Burgess 2 Linda Buttigieg 3 Vicki Charles 4 Cathy Orelli 5 Cherie Armour 6 Maggie Armstrong W45-49 1 Rachel Little 2 Heather Marasco 3 Shobana Chetty 	M38 Drint W78 W73 W66 W61 W57 W52 W51 W52 W51 W52 W53 W54 W52 W53 W54 W52 W53 W54 W52 W53 W54 W52	KNOX VMA VMA VMA VMA WAV BORDER WAV VMA CHIL GLG VMA BORDER VMA	8.01 20.17 18.03 20.08 16.73 15.30 14.21 14.64 15.41 15.60 16.60 16.77 13.19 15.43 16.43	82.52% 81.36% 85.58% 71.26% 81.71% 86.01% 88.11% 84.63% 81.25% 81.03% 76.93% 74.66% 90.07% 76.15% 73.04%
 2 Jacques Butcher Women 100 Metre Sp W75-79 - NWI 1 Shirley Coppock W70-74 - NWI 1 Kathy Skultety W65-69 - NWI 1 Helen Steadman W60-64 - NWI 1 Donna Clarke W55-59 - NWI 1 Christine Bridle W50-54 - Wind: 0.8 1 Donna Burgess 2 Linda Buttigieg 3 Vicki Charles 4 Cathy Orelli 5 Cherie Armour 6 Maggie Armstrong W45-49 1 Rachel Little 2 Heather Marasco 3 Shobana Chetty 4 Tracey Howse 	M38 Drint W78 W73 W66 W61 W57 W52 W51 W52 W51 W52 W53 W54 W52 W53 W54 W52 W53 W54 W52 W53 W54 W52	KNOX VMA VMA VMA VMA WAV BORDER WAV VMA CHIL GLG VMA BORDER VMA	8.01 20.17 18.03 20.08 16.73 15.30 14.21 14.64 15.41 15.60 16.60 16.77 13.19 15.43 16.43	82.52% 81.36% 85.58% 71.26% 81.71% 86.01% 88.11% 84.63% 81.25% 81.03% 76.93% 74.66% 90.07% 76.15% 73.04%
 2 Jacques Butcher Women 100 Metre Sp W75-79 - NWI 1 Shirley Coppock W70-74 - NWI 1 Kathy Skultety W65-69 - NWI 1 Helen Steadman W60-64 - NWI 1 Donna Clarke W55-59 - NWI 1 Christine Bridle W50-54 - Wind: 0.8 1 Donna Burgess 2 Linda Buttigieg 3 Vicki Charles 4 Cathy Orelli 5 Cherie Armour 6 Maggie Armstrong W45-49 1 Rachel Little 2 Heather Marasco 3 Shobana Chetty 4 Tracey Howse W40-44 - Wind: 1.5 	M38 Drint W78 W73 W66 W61 W57 W52 W51 W52 W53 W54 W52 W47 W46 W48 W49	KNOX VMA VMA VMA VMA WAV BORDER WAV VMA CHIL GLG VMA BORDER VMA VMA WOD	8.01 20.17 18.03 20.08 16.73 15.30 14.21 14.64 15.41 15.60 16.60 16.77 13.19 15.43 16.43 17.28	82.52% 81.36% 85.58% 71.26% 81.71% 86.01% 88.11% 84.63% 81.25% 81.03% 76.93% 74.66% 90.07% 76.15% 73.04% 70.20%
 2 Jacques Butcher Women 100 Metre Sp W75-79 - NWI 1 Shirley Coppock W70-74 - NWI 1 Kathy Skultety W65-69 - NWI 1 Helen Steadman W60-64 - NWI 1 Donna Clarke W55-59 - NWI 1 Christine Bridle W50-54 - Wind: 0.8 1 Donna Burgess 2 Linda Buttigieg 3 Vicki Charles 4 Cathy Orelli 5 Cherie Armour 6 Maggie Armstrong W45-49 1 Rachel Little 2 Heather Marasco 3 Shobana Chetty 4 Tracey Howse W40-44 - Wind: 1.5 1 Sherry Gathercole 	M38 Drint W78 W73 W66 W61 W57 W52 W51 W52 W53 W54 W52 W47 W46 W48 W49 W44	KNOX VMA VMA VMA VMA WAV BORDER WAV VMA CHIL GLG VMA CHIL GLG VMA CHIL GLG VMA CHIL GLG VMA CHIL GLG VMA	8.01 20.17 18.03 20.08 16.73 15.30 14.21 14.64 15.41 15.60 16.60 16.77 13.19 15.43 16.43 17.28 13.71	82.52% 81.36% 85.58% 71.26% 81.71% 86.01% 88.11% 84.63% 81.25% 81.03% 76.93% 74.66% 90.07% 76.15% 73.04% 70.20% 83.88%



RESU	LTS	- VMA	& AV	TRACK & FIELD CHAMPIONSHIPS
W35-39				
1 Lisa Ryan	W36	WTN	14.28	73.46%
2 Suzanne Cockerill	W39	VMA	14.88	72.98%
W30-34				
1 Emma Knight	W30	SAN	12.53	83.72%
Men 100 Metre Spri	nt			
M90+ - Wind: -0.2				
1 James Sinclair M80-84	M91	VMA	19.63V	89.20% - Victorian Record
1 Brian Greaves	M81	VMA	18.04	80.04%
2 Don McLean	M81	VMA	19.04	75.84%
3 Douglas Ramm	M80	VMA	21.49	66.08%
M85-89	1107		47.00	04 740
1 Leo Coffey M70-74	M86	VMA	17.20	91.74%
1 Myer Vorchheimer	M71	MAC	15.48	81.20%
2 Ross Kent	M72	VMA	15.75	80.76%
M75-79 - Wind: 1.6	1176		45.27	07 7F0/
1 Ron Arthur 2 Michael Hall	M76		15.26	87.75% 85.07%
2 Michael Hall 3 Graeme Noden	M76 M77	CASEY VMA	15.74 15.80	85.95%
4 Colin Burnett	M77 M75	VMA VMA	15.88	83.12%
5 Russell Oakley	M75	VMA	16.29	81.03%
6 Anthony Bradford	M75	BEL	17.12	77.10%
7 Donald Chambers	M77	WOD	19.23	70.62%
M65-69				
1 Philip Rosevear	M65	VMA	13.31	90.61%
2 Dennis Aspinall	M67	VMA	13.50	90.37%
3 Keith Howden	M69	VMA	13.86	89.11%
4 Geoffrey Whitehall	M66	EAG	13.97	86.83%
5 Graham Ford	M65	DIV	14.05	85.84%
6 William Carr M60-64	M66	VMA	14.38	84.35%
1 Paul Turner	M61	CORIO	12.73	92.46%
2 David McConnell	M62	VMA	15.21	77.84%
M55-59 - Wind: 1.5				
1 Robert Mayston	M58	SAN	12.45	92.77%
2 Graham Shaw	M57	WEST	13.71	83.73%
3 Trevor O'Brien	M57	VMA	14.56	78.85%
4 Martin Armour	M59	GLG	15.53	74.89%
5 Christopher Worsnop M50-54	M57	OLX	15.99	71.79%
1 Norman Maguire	M54	ESS	12.90	87.36%
2 Michael Howse	M54	WOD	12.97	86.89%
3 Francois Fabre	M53	VMA	12.97	86.28%
4 John Schuijers	M54	COL	13.12	85.90%
5 Gary Hennessy M45-49 - Wind: +0.0	M52	COBURG	13.27	83.80%
1 Andrew Wilcox	M46	BOH	11.98	89.23%
2 Kurt Golonka	M45	GHY	12.40	85.65%
3 Rob Italia	M49	VMA	12.86	84.76%
4 Shaun Wright M40-44 - Wind: 0.2	M48	VMA	14.68	73.77%
1 Geoffrey Pittman	M41	GHY	11.70	88.29%
2 Stewart Dobrzynski	M44	VMA	12.13	86.89%
3 Lalith Udugampala	M43	DIV	12.22	85.68%
4 Gavin White	M41		12.40	83.31%
5 Alexander Newman	M41	GHY	12.61	81.92%



RESU	LTS	- VMA	& AV	TRACK &	FIELD	CHAMPIONSHIPS
Men 100 Metre Sprint - M	۸40-44 Co	ontinued				
6 David Trudgian	M44	VMA	12.68	83.12%		
7 Craig Hewitson	M43	YRA	12.86	81.42%		
M35-39 - Wind: -0.8						
1 Brett Maurer	M39	VMA	11.70	87.01%		
2 Braden Fraser	M37	IVANHOE	11.81	85.01%		
3 Jacques Butcher	M38	KNOX	12.38	81.66%		
Women 200 Metre 9 W65-69 - Wind: -0.8	Sprint					
1 Helen Steadman W70-74	W66	VMA	45.64	65.73%		
1 Kathy Skultety W75-79	W73	VMA	42.00	76.14%		
1 Shirley Coppock W60-64	W78	VMA	45.80	75.41%		
1 Donna Clarke W50-54 - Wind: 0.8	W61	VMA	35.12	81.38%		
1 Helen Anderson	W52	VMA	32.71	79.52%		
2 Cherie Armour	W54	GLG	35.32	75.25%		
W55-59 - Wind: -0.8						
1 Christine Bridle W45-49 - Wind: -0.1	W57	WAV	32.96	83.22%		
1 Rachel Little	W47	BORDER	28.13	87.42%		
2 Jodi Chandler	W46	VMA	31.95	76.09%		
3 Heather Marasco	W46	VMA	33.15	73.33%		
4 Tracey Howse W40-44 - Wind: NWI	W49	WOD	38.46	65.42%		
1 Julie Aylward	W42	MEN	28.67	80.82%		
2 Sophie Todorov W35-39 - Wind: -1.7	W40	YRA	31.18	72.55%		
1 Jean. Van Den Bulk	W38	VMA	28.07	78.48%		
2 Suzanne Cockerill	W39	VMA	31.27	71.38%		
Men 200 Metre Spri M80-84 - Wind: -2.7	int					
1 Don McLean	M81	VMA	39.93	77.79%		
2 Douglas Ramm M90+	M80	VMA	46.70	65.10%		
1 James Sinclair M75-79 - Wind: -2.1	M91	VMA	43.12V	98.98% - V	'ictorian R	Record
1 Ron Arthur	M76	VMA	33.52	84.64%		
2 Michael Hall	M76	CASEY C	33.68	84.23%		
3 Russell Oakley	M75	VMA	34.12	81.77%		
4 Graeme Noden	M77	VMA	35.66	80.90%		
5 Anthony Bradford M70-74 - Wind: 1.6	M75	BEL	36.83	75.75%		
1 Myer Vorchheimer	M71	MAC	33.11	79.13%		
2 Ross Kent	M72	VMA	33.91	78.44%		
3 Robert Newton	M72	VMA	34.32	77.51%		
4 Michael Orelli M65-69 - Wind: -1.8	M70	CHIL	39.89	64.68%		
1 Dennis Aspinall	M67	VMA	28.34	88.88%		
2 Keith Howden	M69	VMA	28.62	89.4 1%		
 Philip Rosevear Geoffrey Whitehall 	M65 M66	VMA EAG	28.86 29.27	85.90% 85.38%		
5 William Carr	M66	VMA	30.89	80.90%		
5 million Carr	1100	111/-1	50.07	00.70/0		



	RESU	LTS	- VMA	& AV	TRACK &	FIELD	CHAMPIONSHIPS
M6	0-64 - Wind: 0.5						
1	Paul Turner	M61	CORIO	27.12	89.05%		
2	Ken Bruce	M63	DIV	27.31	89.60%		
3	Gregory Champion	M61	DIV	32.31	74.74%		
4	Kenneth Carter	M62	COB	63.88	38.06%		
M5	5-59 - Wind: -1.0						
1	Robert Mayston	M58	SAN	25.46	93.01%		
2	William McCombie	M55	DAC	27.02	85.90%		
3	Martin Armour	M59	GLG	32.19	74.06%		
4	Christopher Worsnop	M57	OLX	35.27	66.69 %		
M5	0-54 - Wind: 0.5						
1	Norman Maguire	M54	ESS	26.83	85.87%		
2	Michael Howse	M54	WOD	27.26	84.52%		
3	Francois Fabre	M53	VMA	27.33	83.72%		
4	Ken Taylor	M52	YRA	29.19	77.87%		
5	Chris Lang	M53	WEN	29.75	76.91%		
M4	15-49 - Wind: -1.8						
1	Andrew Wilcox	M46	BOH	24.71	88.14%		
2	Kurt Golonka	M45	GHY	25.72	84.06%		
3	Rob Italia	M49	VMA	26.86	82.84%		
M4	10-44 - Wind: 0.6						
1	Geoffrey Pittman	M41	GHY	24.17	86.84%		
2	Stewart Dobrzynski	M44	VMA	25.14	85.36%		
3	Lalith Udugampala	M43	DIV	25.33	84.09%		
4	David Trudgian	M44	VMA	26.34	81.47%		
5	Gavin White	M41	VMA	28.44	73.80%		
	35-39						
1	Brett Maurer	M39	VMA	23.55	87.77%		
W	omen 400 Metre R	un					
	75-79						
1	Shirley Coppock	W78	VMA	2:00.92	71.26%		
	70-74						
1	Jeanne Bryan	W72	VMA	1:34.50	79.74%		
We	65-69						
1	Rhonda Trengrove	W67	VMA	1:47.63	63.82%		
2	Helen Steadman	W66	VMA	1:50.94	60.97 %		
3	Vicki Thompson	W69	VMA	2:14.59	52.65%		
We	60-64						
1	Kathryn Heagney	W64	EAG	76.05	86.86%		
2	Janet Holmes	W61	VMA	79.18	81.27%		
3	Donna Clarke	W61	VMA	1:22.26	78.23%		
WS	55-59						
1	Christine Bridle	W57	WAV	76.00	81.68%		
W	45-49						
1	Rachel Little	W47	BORDER	61.11	92.34%		
WS	50-54						
1	Donna Burgess	W52	BORDER	66.27	89.42%		
2	Linda Buttigieg	W51	WAV	73.84	79.51%		
3	Helen Anderson	W52	VMA	76.00	77.97%		
4	Cathy Orelli	W53	CHIL	76.71	77.98%		
W2	40-44						
1	Talitha Crawford	W43	BOH	61.42	88.20%		
2	Julie Aylward	W42	MEN	63.38	84.57%		
W3	35-39						
1	Jean. Van Den Bulk	W38	VMA	60.17	85.32%		
2	Lisa Ryan	W36	WOD	64.74	77.59%		

FeetpRints

RESULTS - VMA & AV TRACK & FIELD CHAMPIONSHIPS

Men 400 Metre Run

Sandra Middleton

Pam Tindal

1

1

W55-59

W66

W55

VMA

ANW

3:46.79

2:58.03

Men 400 Metre Run M90+				
1 James Sinclair	M91	VMA	1:56.71V	89.65%
M80-84			1.50.711	07.03/0
1 Don McLean	M81	VMA	1:36.69	75.45%
M75-79	11101	1101	1.50.07	75.15/0
1 Russell Oakley	M75	VMA	77.68	83.68%
2 Michael Hall	M76	CASEY	1:20.43	82.21%
3 Maxwell Brook	M78	VMA	1:22.26	83.24%
4 John Aughey	M70	VMA	1:27.58	76.81%
5 Anthony Bradford	M75	BEL	1:31.23	71.25%
M70-74	111/ 5	DEE	1.51.25	11.23/0
1 Richard Trembath	M73	VMA	78.29	79.78%
2 Bob Smith	M73	ESS	79.44	78.63%
M65-69	111/ 5	LJJ	//.	70.03/0
1 Peter Lamb	M65	BEL	63.69	85.65%
2 Dennis Aspinall	M67	VMA	63.98	87.92%
3 Geoffrey Whitehall	M67	EAG	66.43	83.37%
4 Philip Rosevear	M65	VMA	71.21	76.60%
5 William Carr	M66	VMA	73.11	75.75%
M60-64				
1 Murray Lawrence	M61	RICH	62.13	85.63%
2 Gregory Moore	M62	KEILOR	75.22	71.16%
3 Kenneth Carter	M62	COB	2:12.89	40.28%
M55-59				
1 Robert Mayston	M58	SAN	56.31	92.68 %
2 William McCombie	M55	DAC	60.15	85.12%
3 Colm Rothery	M56	ESS	63.20	81.53%
4 Christopher Worsnop	M57	OLX	1:25.78	60.46%
M50-54				
1 Allan Cook	M52	WEST	55.27	90.8 1%
2 Francois Fabre	M53	VMA	61.31	82.40%
3 David Ayers	M51	BOH	62.54	79.72%
4 Chris Lang	M53	WEN	68.45	73.81%
M45-49				
1 Andrew Wilcox	M46	BOH	52.98V	90.94%
2 Kurt Golonka	M45	GHY	57.46	83.29%
3 Gregory Hilson	M45	SBE	58.76	81.45%
4 David Mellings	M47	ANW	61.64	78.70%
5 Rob Italia	M47 M49	VMA	62.43	78.79%
M40-44	///-	V /WA	02.45	10.17/0
1 Geoffrey Pittman	M41	GHY	53.84	86.39%
2 Campbell Mclennan	M41 M42	DAC	55.79	83.96%
•	M42 M44			
2		WEST	57.20	83.06%
4 Craig Hewitson	M43	YRA	59.06	79.87%
M35-39			F2 42	04 200/
1 Brett Maurer	M39	VMA	53.13	86.28%
2 Jacques Butcher	M38	KNOX	61.02	74.57%
Women 800 Metre R	un			
W70-74				
1 Jeanne Bryan	W72	VMA	3:38.21	85.75%
W60-64				
1 Kathryn Heagney	W64	EAG	3:02.46	86.52%
2 Janet Holmes	W61	VMA	3:04.38	80.62%
W65-69				
	11100		2 44 70	70 4404

9.65% - Victorian Record



.94% - Victorian Record

72.46%

76.15%

FeatPRINTS

RESULTS - VMA & AV TRACK & FIELD CHAMPIONSHIPS

W45-49	- Alexandre	12072302074	ne felé estaminita - 112	
1 Carolyn Huell	W48	WEST	2:42.35	76.91%
2 Heather Marasco	W46	VMA	2:49.33	72.51%
3 Jodi Chandler	W46	VMA	2:50.45	72.03%
W50-54				
1 Donna Burgess	W52	BORDER	2:31.79	85.85%
2 Mechelle Lane	W53	WEST	2:52.95	76.33%
3 Cassandra Miller	W53	VMA	3:14.79	67.77%
W40-44		C UN/	2 2 4 22	70 700/
1 Kellie Macknamara	W40	GHY	2:26.03	79.79%
 Julie Aylward Helen Bryan 	W42 W44	MEN MEN	2:28.97 2:38.69	79.59% 76.05%
 Helen Bryan Melissa Gillick 	W44 W40	VMA	3:30.13	76.05% 55.45%
W35-39	11-0	VINA	5.50.15	JJ. 1 J/0
1 Lisa Ryan	W36	WOD	2:29.83	75.61%
Men 800 Metre Run				
M80-84				
1 Don McLean	M81	VMA	3:59.88	69.8 1%
M70-74				
1 Richard Trembath	M73	VMA	3:05.52	78.17 %
2 Bob Smith	M73	ESS	3:14.40	74.60%
3 Elwyn Egan	M72	VMA	3:26.72	69.06 %
4 Michael Orelli	M70	CHIL	3:38.49	63.39%
5 Neville Gardner	M71	BOH	4:04.77	57.45%
M75-79			2.40.00	
1 Russell Oakley 2 Maxwell Brook	M75 M78	VMA VMA	3:18.88	75.27% 78.31%
 Maxwell Brook John Aughey 	M78 M77	VMA VMA	3:21.03 3:32.71	70.31%
M65-69	14/7 7	V/WA	3.32.71	12.13/0
2 Terence Phelan	M66	WTN	3:51.07	57.39%
1 Colin Williams	M65	VMA	X2:57.77	73.82%
M60-64				
1 Colin Page	M61	VMA	2:28.47	85.69%
2 Murray Lawrence	M61	RICH	2:29.79	84.94%
3 Kenneth Carter	M62	COBURG	5:14.56	40.76%
M55-59			2.24.26	04 470/
 Rob Wendel Christopher Worsnop 	M57 M57	DIV OLX	2:31.36 3:12.76	81.42% 63.93%
M50-54	14/27	ULA	5.12.70	03.73/0
1 Allan Cook	M52	WEST	2:04.74	94.81%
2 David Ayers	M51	BOH	2:19.98	83.78%
3 Gerard Skene	M51	BALL	2:24.56	81.12%
4 Tony Dell	M52	RICH	2:30.92	78.36%
M45-49				
1 Robert Schwerkolt	M49	BOH	2:06.70	90.99 %
2 Gregory Hilson	M45	SBE	2:14.50	82.78%
3 Craig Rayner	M47	ESS	2:15.58	83.55%
4 David Mellings	M47	ANW	2:16.38	83.06%
M40-44	11 17		2.02 72	00 7E0/
 Campbell Mclennan Cameron Simon 	M42 M40	DAC DIV	2:02.73 2:06.49	88.25% 84.10%
3 Mickael Soussan	M40 M44	VMA	2:06.49	84.10% 79.22%
4 Michael Thomas	M44 M43	VMA	2:30.04	72.85%
i michaet montus		1110	2.30.0 T	, 2.00/0
Woman 1500 Matra	Dun			

Women 1500 Metre Run

VV /	0-74				
1	Jeanne Bryan	W72	VMA	7:10.85	89.12%



Double Doncaster wins in the 800m. Top Don McLean (M80) and Richard Trembath (M70)



FeetPRINTS

RESULTS - VMA & AV TRACK & FIELD CHAMPIONSHIPS

W	50-54				
1	Laura Campbell	W53	DIV	5:41.04	84.33%
2	Mechelle Lane	W53	WEST	5:47.82	82.69 %
3	Cassandra Miller	W53	VMA	6:31.39	73.48%
W	55-59				
1	Stacey Van Dueren	W57	COBURG	5:25.85	93.18%
2	Helen Stanley	W59	VMA	6:02.16	86.25%
W	60-64				
1	Annette Pelgrim	W60	KNOX	6:11.98	85.20%
2	Marlene Gourlay	W63	VMA	6:33.62	84.19%
W	65-69				
1	Rhonda Trengrove	W67	VMA	8:25.40	69.82 %
2	Vicki Thompson	W69	VMA	9:55.	61.29%
W	40-44				
1	Melissa Gillick	W40	VMA	4:58.98	82.20%
2	Julie Aylward	W42	MEN	5:24.61	77.35%
3	Helen Bryan	W44	MEN	5:25.98	78.85%
4	Kellie Macknamara	W40	GHY	6:53.18	59.48%
W	45-49				
1	Susanne Wilson	W48	KNOX	5:12.19	86.42%
2	Anne Buckley	W47	BGO	5:18.35	83.70%
3	Carolyn Huell	W48	WEST	5:25.63	82.85%
4	Pia Hunter	W48	BOH	5:38.09	79.80%
W	35-39				
1	Anna Kasapis	W37	ESS	4:42.63	84.79%
2	Caitlin Harrison	W37	BOH	6:04.99	65.66%

Men 1500 Metre Run

M	80-84				
1	Colin Silcock-Delaney	M82	VMA	10:37.34	54.46%
MZ	' 5-79				
1	Maxwell Brook	M78	VMA	7:05.32	75.49 %
MZ	70-74				
1	Norman Franzi	M71	COL	6:08.66	78.47%
2	Michael Orelli	M70	CHIL	7:11.09	66.09 %
3	Neville Gardner	M71	BOH	8:32.62	56.43%
Me	5-69				
1	Jim Hopkins	M65	COL	6:01.17	75.68%
2	Colin Williams	M65	VMA	6:05.70	74.75%
3	Terence Phelan	M66	WTN	7:24.42	62.01%
Me	60-64				
1	John Graham	M64	VMA	5:21.87	84.23%
2	Alan Hammond	M61	WEST	5:23.04	81.93%
3	Gregory Moore	M62	KEILOR	5:26.82	81.64%
4	Ron Scholes	M61	VMA	5:30.55	80.07%
5	Kenneth Carter	M62	COBURG	11:12.46	39.68 %
	55-59				
1	Colm Rothery	M56	ESS	5:05.06	83.22%
2	Paul Thomas	M57	WTN	5:06.33	83.57%
3	Rob Wendel	M57	DIV	5:08.60	82.96 %
4	Ross Carter	M56	GHY	5:10.99	81.64%
5	Doug Sandiford	M57	RICH	5:24.51	78.89 %
6	Christopher Worsnop	M57	OLX	6:30.64	65.53%
	50-54				
1	Allan Cook	M52	WEST	4:27.34	91.72%
2	Mike Bieleny	M52	BEN	4:29.24	91.07%
3	David Lawson	M50	RICH	4:43.43	85.04%
4	Gerard Skene	M51	BALL	5:14.06	77.41%
5	Eric Baker	M53	BGO	5:23.70	76.43%



Caitlin Harrison and Anna Kasapis

FeatPRINTS

RESULTS - VMA & AV TRACK & FIELD CHAMPIONSHIPS

M40-44				
1 Cameron Simon	M40	DIV	4:21.61	83.88%
2 Campbell Mclennan	M42	DAC	4:23.56	84.86%
3 Matthew Vernal	M42	ANW	4:30.08	82.81%
4 Michael Bishop	M43	MPA	4:43.69	79.59%
5 Michael Thomas	M43	VMA	5:11.44	72.50%
M45-49	1113	1100	5.11.11	12.30/0
1 Robert Schwerkolt	M49	BOH	4:18.79	92.27%
2 Grant Simpson	M45	BEL	4:35.80	83.48%
3 Gregory Hilson	M45	SBE	4:40.01	82.23%
4 Matthew Scholes	M46	VMA	5:02.55	76.79%
5 Rob Italia	M49	VMA	5:10.84	76.82%
Women 5000 Metre	Run			
W35-39				
1 Rebecca Xuereb	W38	RICH	22:52.56	64.70%
W40-44				
1 Melissa Gillick	W40	VMA	26:35.92	56.39%
W45-49				
1 Julie Norney	W46	BOH	18:13.60	87.24%
2 Anne Buckley	W47	BGO	19:48.91	81.23%
3 Carolyn Huell	W48	WEST	19:52.87	81.97%
4 Amanda Harper	W46	BOH	20:39.12	77.00%
5 Kuniko Bowden	W49	MEN	21:14.29	77.70%
W50-54				
1 Mechelle Lane	W53	WEST	21:57.71	79.14%
2 Elizabeth Grover	W51	VMA	22:53.27	73.97%
3 Cassandra Miller	W53	VMA	24:11.92	71.82%
W55-59				
1 Stacey Van Dueren	W57	COBURG	19:37.80	93.51% - Mike O'Neill Trophy Winner
	· · ·	D 4 C	O 4 I I 4 I	
2 Colleen Murphy	W57	DAC	21:47.46	84.24%
 Colleen Murphy Helen Stanley 	W57 W59	DAC VMA	21:47.46 22:16.95	84.24% 84.75%
3 Helen Stanley 4 Jay Wright W65-69	W59 W55	VMA MAL	22:16.95 26:27.77	84.75% 67.47%
3 Helen Stanley 4 Jay Wright W65-69 1 Rhonda Trengrove	W59 W55 W67	VMA MAL VMA	22:16.95 26:27.77 29:06.42	84.75% 67.47% 73.36%
 3 Helen Stanley 4 Jay Wright W65-69 1 Rhonda Trengrove 2 Vicki Thompson 	W59 W55	VMA MAL	22:16.95 26:27.77	84.75% 67.47%
 3 Helen Stanley 4 Jay Wright W65-69 1 Rhonda Trengrove 2 Vicki Thompson W70-74 	W59 W55 W67 W69	VMA MAL VMA VMA	22:16.95 26:27.77 29:06.42 35:45.74	84.75% 67.47% 73.36% 61.72%
 3 Helen Stanley 4 Jay Wright W65-69 1 Rhonda Trengrove 2 Vicki Thompson W70-74 1 Jeanne Bryan 	W59 W55 W67	VMA MAL VMA	22:16.95 26:27.77 29:06.42	84.75% 67.47% 73.36%
 3 Helen Stanley 4 Jay Wright W65-69 1 Rhonda Trengrove 2 Vicki Thompson W70-74 1 Jeanne Bryan W75-79 	W59 W55 W67 W69 W72	VMA MAL VMA VMA VMA	22:16.95 26:27.77 29:06.42 35:45.74 26:40.97	84.75% 67.47% 73.36% 61.72% 87.14%
 3 Helen Stanley 4 Jay Wright W65-69 1 Rhonda Trengrove 2 Vicki Thompson W70-74 1 Jeanne Bryan 	W59 W55 W67 W69	VMA MAL VMA VMA	22:16.95 26:27.77 29:06.42 35:45.74	84.75% 67.47% 73.36% 61.72%
 3 Helen Stanley 4 Jay Wright W65-69 1 Rhonda Trengrove 2 Vicki Thompson W70-74 1 Jeanne Bryan W75-79 1 Judy Wines 	W59 W55 W67 W69 W72 W77	VMA MAL VMA VMA VMA	22:16.95 26:27.77 29:06.42 35:45.74 26:40.97	84.75% 67.47% 73.36% 61.72% 87.14%
 3 Helen Stanley 4 Jay Wright W65-69 1 Rhonda Trengrove 2 Vicki Thompson W70-74 1 Jeanne Bryan W75-79 1 Judy Wines Men 5000 Metre Run	W59 W55 W67 W69 W72 W77	VMA MAL VMA VMA VMA	22:16.95 26:27.77 29:06.42 35:45.74 26:40.97	84.75% 67.47% 73.36% 61.72% 87.14%
 3 Helen Stanley 4 Jay Wright W65-69 1 Rhonda Trengrove 2 Vicki Thompson W70-74 1 Jeanne Bryan W75-79 1 Judy Wines Men 5000 Metre Run M70-74	W59 W55 W67 W69 W72 W77	VMA MAL VMA VMA VMA	22:16.95 26:27.77 29:06.42 35:45.74 26:40.97 33:52.97	84.75% 67.47% 73.36% 61.72% 87.14% 75.32%
 3 Helen Stanley 4 Jay Wright W65-69 1 Rhonda Trengrove 2 Vicki Thompson W70-74 1 Jeanne Bryan W75-79 1 Judy Wines Men 5000 Metre Run M70-74 1 Norman Franzi	W59 W55 W67 W69 W72 W77	VMA MAL VMA VMA VMA COL	22:16.95 26:27.77 29:06.42 35:45.74 26:40.97 33:52.97 25:30.78	84.75% 67.47% 73.36% 61.72% 87.14% 75.32% 68.40%
 3 Helen Stanley 4 Jay Wright W65-69 1 Rhonda Trengrove 2 Vicki Thompson W70-74 1 Jeanne Bryan W75-79 1 Judy Wines Men 5000 Metre Run M70-74 1 Norman Franzi 2 Michael Orelli 	W59 W55 W67 W69 W72 W77	VMA MAL VMA VMA VMA	22:16.95 26:27.77 29:06.42 35:45.74 26:40.97 33:52.97	84.75% 67.47% 73.36% 61.72% 87.14% 75.32%
 3 Helen Stanley 4 Jay Wright W65-69 1 Rhonda Trengrove 2 Vicki Thompson W70-74 1 Jeanne Bryan W75-79 1 Judy Wines Men 5000 Metre Run M70-74 Norman Franzi Michael Orelli M65-69 	W59 W55 W67 W69 W72 W77 M71 M70	VMA MAL VMA VMA VMA COL CHIL	22:16.95 26:27.77 29:06.42 35:45.74 26:40.97 33:52.97 25:30.78 26:38.03	84.75% 67.47% 73.36% 61.72% 87.14% 75.32% 68.40% 64.72%
 3 Helen Stanley 4 Jay Wright W65-69 1 Rhonda Trengrove 2 Vicki Thompson W70-74 1 Jeanne Bryan W75-79 1 Judy Wines Men 5000 Metre Run M70-74 Norman Franzi Michael Orelli M65-69 Kevin Solomon 	W59 W55 W67 W69 W72 W77 M71 M70 M67	VMA MAL VMA VMA VMA COL CHIL RICH	22:16.95 26:27.77 29:06.42 35:45.74 26:40.97 33:52.97 25:30.78 26:38.03 19:28.62	84.75% 67.47% 73.36% 61.72% 87.14% 75.32% 68.40% 64.72% 85.80%
 3 Helen Stanley 4 Jay Wright W65-69 1 Rhonda Trengrove 2 Vicki Thompson W70-74 1 Jeanne Bryan W75-79 1 Judy Wines Men 5000 Metre Run M70-74 1 Norman Franzi 2 Michael Orelli M65-69 1 Kevin Solomon 2 Peter Bence 	W59 W55 W67 W69 W72 W77 M77 M70 M67 M65	VMA MAL VMA VMA VMA VMA COL CHIL RICH OAK	22:16.95 26:27.77 29:06.42 35:45.74 26:40.97 33:52.97 25:30.78 26:38.03 19:28.62 20:33.73	 84.75% 67.47% 73.36% 61.72% 87.14% 75.32% 68.40% 64.72% 85.80% 79.78%
 3 Helen Stanley 4 Jay Wright W65-69 1 Rhonda Trengrove 2 Vicki Thompson W70-74 1 Jeanne Bryan W75-79 1 Judy Wines Men 5000 Metre Run M70-74 1 Norman Franzi 2 Michael Orelli M65-69 1 Kevin Solomon 2 Peter Bence 4 Jim Hopkins 	W59 W55 W67 W69 W72 W77 W77 M71 M70 M67 M65 M65	VMA MAL VMA VMA VMA VMA COL CHIL RICH OAK COL	22:16.95 26:27.77 29:06.42 35:45.74 26:40.97 33:52.97 25:30.78 26:38.03 19:28.62 20:33.73 23:03.46	84.75% 67.47% 73.36% 61.72% 87.14% 75.32% 68.40% 64.72% 85.80% 79.78% 71.15%
 3 Helen Stanley 4 Jay Wright W65-69 1 Rhonda Trengrove 2 Vicki Thompson W70-74 1 Jeanne Bryan W75-79 1 Judy Wines Men 5000 Metre Run M70-74 1 Norman Franzi 2 Michael Orelli M65-69 1 Kevin Solomon 2 Peter Bence 4 Jim Hopkins 5 Jim Mclure 	W59 W55 W67 W69 W72 W77 W77 M71 M70 M67 M65 M65 M65 M69	VMA MAL VMA VMA VMA VMA COL CHIL RICH OAK COL VMA	22:16.95 26:27.77 29:06.42 35:45.74 26:40.97 33:52.97 25:30.78 26:38.03 19:28.62 20:33.73 23:03.46 27:28.58	84.75% 67.47% 73.36% 61.72% 87.14% 75.32% 68.40% 64.72% 85.80% 79.78% 71.15% 62.04%
 3 Helen Stanley 4 Jay Wright W65-69 1 Rhonda Trengrove 2 Vicki Thompson W70-74 1 Jeanne Bryan W75-79 1 Judy Wines Men 5000 Metre Run M70-74 Norman Franzi Michael Orelli M65-69 Kevin Solomon Peter Bence Jim Hopkins Jim Mclure Anthony Guttmann 	W59 W55 W67 W69 W72 W77 W77 M71 M70 M67 M65 M65	VMA MAL VMA VMA VMA VMA COL CHIL RICH OAK COL	22:16.95 26:27.77 29:06.42 35:45.74 26:40.97 33:52.97 25:30.78 26:38.03 19:28.62 20:33.73 23:03.46	84.75% 67.47% 73.36% 61.72% 87.14% 75.32% 68.40% 64.72% 85.80% 79.78% 71.15%
 3 Helen Stanley 4 Jay Wright W65-69 1 Rhonda Trengrove 2 Vicki Thompson W70-74 1 Jeanne Bryan W75-79 1 Judy Wines Men 5000 Metre Run M70-74 Norman Franzi Michael Orelli M65-69 Kevin Solomon Peter Bence Jim Hopkins Jim Mclure Anthony Guttmann M60-64 	W59 W55 W67 W69 W72 W77 W77 M71 M70 M67 M65 M65 M69 M69	VMA MAL VMA VMA VMA VMA COL CHIL RICH OAK COL VMA VMA	22:16.95 26:27.77 29:06.42 35:45.74 26:40.97 33:52.97 25:30.78 26:38.03 19:28.62 20:33.73 23:03.46 27:28.58 X22:21.51	84.75% 67.47% 73.36% 61.72% 87.14% 75.32% 68.40% 64.72% 85.80% 79.78% 71.15% 62.04% 76.23%
 3 Helen Stanley 4 Jay Wright W65-69 1 Rhonda Trengrove 2 Vicki Thompson W70-74 1 Jeanne Bryan W75-79 1 Judy Wines Men 5000 Metre Run M70-74 Norman Franzi Michael Orelli M65-69 Kevin Solomon Peter Bence Jim Hopkins Jim Mclure Anthony Guttmann M60-64 Peter Gaffney 	W59 W55 W67 W69 W72 W77 W77 M71 M70 M67 M65 M65 M69 M69 M69 M60	VMA MAL VMA VMA VMA VMA COL CHIL RICH OAK COL VMA VMA KEILOR	22:16.95 26:27.77 29:06.42 35:45.74 26:40.97 33:52.97 25:30.78 26:38.03 19:28.62 20:33.73 23:03.46 27:28.58 X22:21.51 19:05.48	84.75% 67.47% 73.36% 61.72% 87.14% 75.32% 68.40% 64.72% 85.80% 79.78% 71.15% 62.04% 76.23%
 3 Helen Stanley 4 Jay Wright W65-69 1 Rhonda Trengrove 2 Vicki Thompson W70-74 1 Jeanne Bryan W75-79 1 Judy Wines Men 5000 Metre Run M70-74 Norman Franzi Michael Orelli M65-69 Kevin Solomon Peter Bence Jim Hopkins Jim Mclure Anthony Guttmann M60-64 Peter Gaffney Ron Scholes 	W59 W55 W67 W69 W72 W77 W77 M71 M70 M67 M65 M65 M69 M69 M60 M61	VMA MAL VMA VMA VMA VMA COL CHIL RICH OAK COL VMA VMA KEILOR VMA	22:16.95 26:27.77 29:06.42 35:45.74 26:40.97 33:52.97 25:30.78 26:38.03 19:28.62 20:33.73 23:03.46 27:28.58 X22:21.51 19:05.48 19:43.05	84.75% 67.47% 73.36% 61.72% 87.14% 75.32% 68.40% 64.72% 85.80% 79.78% 71.15% 62.04% 76.23% 82.17% 80.26%
 3 Helen Stanley 4 Jay Wright W65-69 1 Rhonda Trengrove 2 Vicki Thompson W70-74 1 Jeanne Bryan W75-79 1 Judy Wines Men 5000 Metre Run M70-74 Norman Franzi Michael Orelli M65-69 Kevin Solomon Peter Bence Jim Hopkins Jim Mclure Anthony Guttmann M60-64 Peter Gaffney Ron Scholes Graeme Leticq 	W59 W55 W67 W69 W72 W77 W77 M71 M70 M67 M65 M65 M69 M69 M60 M61 M60	VMA MAL VMA VMA VMA VMA COL CHIL RICH OAK COL VMA VMA KEILOR VMA VMA	22:16.95 26:27.77 29:06.42 35:45.74 26:40.97 33:52.97 25:30.78 26:38.03 19:28.62 20:33.73 23:03.46 27:28.58 X22:21.51 19:05.48 19:43.05 20:06.79	84.75% 67.47% 73.36% 61.72% 87.14% 75.32% 68.40% 64.72% 85.80% 79.78% 71.15% 62.04% 76.23% 82.17% 80.26% 77.99%
 3 Helen Stanley 4 Jay Wright W65-69 1 Rhonda Trengrove 2 Vicki Thompson W70-74 1 Jeanne Bryan W75-79 1 Judy Wines Men 5000 Metre Run M70-74 Norman Franzi Michael Orelli M65-69 Kevin Solomon Peter Bence Jim Hopkins Jim Mclure Anthony Guttmann M60-64 Peter Gaffney Ron Scholes Graeme Leticq Alan Hammond 	W59 W55 W67 W69 W72 W77 W77 M71 M70 M67 M65 M65 M69 M69 M60 M61	VMA MAL VMA VMA VMA VMA COL CHIL RICH OAK COL VMA VMA KEILOR VMA	22:16.95 26:27.77 29:06.42 35:45.74 26:40.97 33:52.97 25:30.78 26:38.03 19:28.62 20:33.73 23:03.46 27:28.58 X22:21.51 19:05.48 19:43.05	84.75% 67.47% 73.36% 61.72% 87.14% 75.32% 68.40% 64.72% 85.80% 79.78% 71.15% 62.04% 76.23% 82.17% 80.26%
 3 Helen Stanley 4 Jay Wright W65-69 1 Rhonda Trengrove 2 Vicki Thompson W70-74 1 Jeanne Bryan W75-79 1 Judy Wines Men 5000 Metre Run M70-74 Norman Franzi Michael Orelli M65-69 Kevin Solomon Peter Bence Jim Hopkins Jim Mclure Anthony Guttmann M60-64 Peter Gaffney Ron Scholes Graeme Leticq Alan Hammond M55-59 	W59 W55 W67 W69 W72 W77 W77 M71 M70 M67 M65 M65 M69 M69 M69 M60 M61 M60 M61 M60 M61	VMA MAL VMA VMA VMA VMA COL CHIL RICH OAK COL VMA VMA VMA VMA VMA VMA VMA	22:16.95 26:27.77 29:06.42 35:45.74 26:40.97 33:52.97 25:30.78 26:38.03 19:28.62 20:33.73 23:03.46 27:28.58 X22:21.51 19:05.48 19:43.05 20:06.79 20:17.32	84.75% 67.47% 73.36% 61.72% 87.14% 75.32% 68.40% 64.72% 85.80% 79.78% 71.15% 62.04% 76.23% 82.17% 80.26% 77.99% 78.00%
 3 Helen Stanley 4 Jay Wright W65-69 1 Rhonda Trengrove 2 Vicki Thompson W70-74 1 Jeanne Bryan W75-79 1 Judy Wines Men 5000 Metre Run M70-74 Norman Franzi Michael Orelli M65-69 Kevin Solomon Peter Bence Jim Hopkins Jim Mclure Anthony Guttmann M60-64 Peter Gaffney Ron Scholes Graeme Leticq Alan Hammond M55-59 	W59 W55 W67 W69 W72 W77 W77 M71 M70 M67 M65 M65 M69 M69 M60 M61 M60	VMA MAL VMA VMA VMA VMA COL CHIL RICH OAK COL VMA VMA KEILOR VMA VMA	22:16.95 26:27.77 29:06.42 35:45.74 26:40.97 33:52.97 25:30.78 26:38.03 19:28.62 20:33.73 23:03.46 27:28.58 X22:21.51 19:05.48 19:43.05 20:06.79	84.75% 67.47% 73.36% 61.72% 87.14% 75.32% 68.40% 64.72% 85.80% 79.78% 71.15% 62.04% 76.23% 82.17% 80.26% 77.99%



	- 19 March 19	1000000000	THE RECEIPTING T	A CONTRACTOR OF A CONTRACT OF	(1) 日本の日本の日本の日本の日本の日本の日本の大学の学校は特別を見たる。
Men 5000 Metre Run- M55	-59 Con	ntinued			
3 Joseph Campisi	M57	STK	20:36.90	74.15%	
4 Andrew Tunne	M56	BOH	22:31.83	67.27%	
5 Christopher Worsnop	M57	OLX	23:32.57	64.93%	
M50-54					
1 Mike Bieleny	M52	BEND	16:37.16	88.21%	
2 Peter Cowell	M51	BGO	17:25.47	83.46%	
3 David Lawson	M50	RICH	17:41.63	81.52%	
4 Michael Ryan	M53	GHY	19:31.60	75.69%	
5 Simon St Hill	M51	BOH	21:42.77	66.97 %	
M45-49					
1 Tony Langelaan	M48	BOH	17:18.08	82.05%	
2 Domenic Michienzi	M45	KEILOR	17:40.43	78.45%	
3 Steve Brennan	M48	WTN	18:24.41	77.12%	The second second
4 Glenn Sullivan	M48	VMA	18:26.76	76.96%	
5 Angelo Portelli	M45	GHY	20:40.60	67.06%	
M40-44					
1 Grant Morgan	M40	DIV	15:53.89	83.97%	
2 Shaun Green	M41	MAL	16:29.98	81.52%	5
3 Michael Bishop	M43	MPA	17:10.49	79.50%	
4 Shane Draper	M41	VMA	17:17.18	77.81%	
5 Michael Camilleri	M41	VMA	19:03.25	70.59%	
5 michael cumiteri	/////	1111-1	17.05.25	10.37/0	
Women 80 Short Hur	rdles 7	76 2cm			
W40-44	ales /	U, Lein			
1 Gaelyne Kenshole	W44	DIV	13.30V	87.44%	
Men 110 Short Hurd M35-39 - Wind: 1.3	les 99.	.1cm			
1 Brad Krawczyk	M39	KNOX	16.59	80.65%	
M40-44	11/27	KINOA	10.37	80.0J%	
1 David Featherston	M40	BOH	18.19	74.22%	
Men 100 Short Hurd			10.17	/ 4.22/0	한 것은 아이는 것이 같은 것이 같은 것이 없다.
	185 91	.4011			Mike Bieleny glides around to win the
M50-54 - Wind: 3.2	M53	WEN	19.74	60.06%	Mike bleteny grides dround to win the M50 5000m
1 Chris Lang			19.74	69.96%	M50 500011
Men 100 Short Hurd	les 840	cm			
M60-64 - Wind: 1.2				-	
1 Gregory Champion	M61	DIV	20.37	71.38%	
M65-69		B 11 /	aa		
1 Graham Ford	M65	DIV	20.52	75.58%	M65-69 100m Short Hurdles
Men 80 Short Hurdle	es 76.2	2cm			Graham Ford
M75-79 - Wind: 1.3					
1 Maxwell Brook	M78	VMA	26.54	55.05%	M60-64 100m Short Hurdles
Men 80 Short Hurdle	es 68.6	Scm			Greg Champion
M80-84					the second se
1 Brian Greaves	M81	VMA	21.79V	70.86%	and the second s
			Victorian F		A CONTRACTOR OF A CONTRACTOR O
Women 400 Long Hu	Indles	76.2cm	3 •		
W35-39		, V. LUIII			100 Constantinenter (100 proverse)
1 Jean. Van Den Bulk	W38	VMA	66.87	81.74%	
	,,50		00.07	J 1 . r 1/0	
Men 400 Long Hurdle	es 91.	4cm			Al
M40-44					
1 David Featherston	M40	BOH	61.11	83.55%	
2 Paul Schofield	M41	DIV	65.79	78.40%	
M45-49					A second
1 Gregory Hilson	M45	SBE	65.57	81.79%	



RESULTS - VMA & AV TRACK & FIELD CHAMPIONSHIPS

	Men 400 Long Hurdles 84cm M50-54									
1	Tony Dell	M52	RICH	74.58	78.26%					
2	Chris Lang	M53	WEN	75.83	77.16%					
Μ	Men 300 Long Hurdles 76.2cm									
Me	50-64									
1	Gregory Champion	M61	DIV	58.18	73.24%					
Me	55-69									
1	Graham Ford	M65	DIV	55.18	81.24%					
Μ	Men 300 Long Hurdles 68.6cm									
M	75-79									
1	Maxwell Brook	M78	VMA	77.26	71.95%					

Women 2000 Metre Steeplechase 76.2cm

ecord

Men 2000 Metre Steeplechase 76.2cm

M60-64	•									
1 Gregory Moore	M62	KEILOR	8:57.16	76.02%						
M65-69										
1 Jeffrey Walker	M67	VMA	9:37.53	78.55%						
M70-74										
1 Elwyn Egan	M72	VMA	11:52.60	70.02%						
M75-79										
1 Maxwell Brook	M78	VMA	11:19.89	81.38%						
M80-84										
1 Colin Silcock-Delaney	/ M82	VMA	15:40.27	64.12%						
Men 3000 Metre Ste	eplech	nase 91.4	cm							
M40-44	-									
1 Peter Macknamara	M42	GHY	10:30.29	83.63%						
M45-49										
1 Grant Simpson	M45	BEL	10:57.56	82.37%						
2 Angelo Portelli	M45	GHY	13:17.01	67.96%						
3 Fabrizio Romeo	M47	VMA	17:40.38	52.00%						
DNF Paul FitzGerald	M49	MPA								
M50-54										
1 Graeme Sayer	M53	VMA	13:03.35	74.10%						
2 Tony Dell	M52	RICH	13:55.09	68.93 %						
M55-59										
1 Chris Brown	M59	OAK	15:48.15	64.30%						
2 Christopher Worsnop	M57	OLX	16:26.42	60.82%						
Women 1500 Metre	Walk									

Women 1500 Metre Walk W/40 44

W40-44									
1	Clare Garganis	W44	COL	9:59.21	60.31%				

M65-69 1500m Walk Des Middleton, Russell Dickenson and Gerald Sofianos



NEW MEMBERSHIP CATEGORY AT AV

For the 2015/16 season Athletics Victoria will introduce a new Recreational Running membership type, "Recreational Runner" and change the current "Associate" category to "Social" to better align the membership type and grow the current membership base pass 6,000.

The Recreational Running membership type will open Athletics Victoria, affiliated clubs and specialist groups to the growing recreational running market.

The Recreational Running membership in its first year will be available only to specialist groups in a bid to invite recreational runners to come and try some of the services AV offers.

In the 2016/17 season the recreational running member type will be open to Clubs to start developing a new membership pathway and revenue opportunities.

During the 2015/16 season Athletics Victoria will work with those clubs interested in developing a recreational running platform, clubs are welcome to contact Recreational Running Coordinator Tim Crosbie at any time.

This is about starting a conversation with over one million recreational runners who are currently not a member of a Club.

Recreational runners that join can upgrade and get access to a full Athletics Victoria membership by becoming a member of an affiliated club.

How it looks:

Cost: \$60 Connect with the Victorian Running Network Access Athletics Victoria member benefits Personal insurance 2 x free event entries (valued at \$80 - non AV member) Albert Park 10km Run - Sunday 28 June Brimbank Park Cross Country Course - Saturday 1 August Take advantage of member rates for Victorian Running Network events Member discounted event entry to XCR'15 races All new "Recreational Running" members will receive two (2) free edition vouchers from Runners World (valued at \$21)

To better capture the non-competing club member Athletics Victoria has changed the membership type from "Associate" to "Social"; who will still take advantage of the base membership benefits including AV member offers, insurance and member event entry rates.

If you have any questions about the changes don't hesitate to contact me.

Phone: 03 8646 4506 Email: glenn@athsvic.org.au

Kind regards,

Glenn Turnor Athletics Victoria CEO

FeatPRINTS

RESU	LTS	- VMA	& AV	TRACK &	FIELD CHAMPIONSHIPS
W50-54					
1 Donna-Marie Elms	W53	PREST	8:37.33	75.31%	
2 Robyn Shaw	W53	WEST	8:50.43	73.45%	
3 Carolyn Rosenbrock W55-59	W53	ANW	9:01.44	71.96	
1 Pam Tindal	W55	ANW	7:15.90	90.95%	
2 Julie Challen W60-64	W57	VMA	9:50.30	68.40%	
1 Alison Thompson W65-69	W62	VMA	8:40.02	81.62%	
1 Heather Carr W70-74	W65	EAG	7:56.01	92.16%	
1 Gwen Steed W80-84	W72	VMA	9:27.69	84.38%	
1 Pam Mews	W80	VMA	15:57.42	56.57%	
Men 1500 Metre Wal ^{M70-74}	k				
1 Barrie Wicks	M74	VMA	11:30.77	65.95%	
DQ Ralph Bennett M75-79	M73	VMA	IAAF RULE	230.6A	
1 John Morrison M85-89	M75	SAN	10:17.96	74.71%	
1 Robert Lewis M50-54	M87	VMA	13:19.40	69.55%	
1 Gerard Feain	M52	KEILOR	7:24.64	81.11%	
2 Bernie Keirl M55-59	M51	VMA	7:33.42	78.86%	
1 Paul Moritz	M55	VMA	9:13.46	66.90%	
2 Christopher Worsnop M60-64	M57	OLX	11:00.32	57.12%	
1 Clyde Riddoch	M61	WAV	8:23.33	77.90%	
2 Frank Prowse M65-69	M63	DAC	10:05.01	66.16%	
1 Russell Dickenson	M69	SCA	8:19.79	85.63%	
2 Des Middleton	M68	VMA	9:06.97	77.32%	
3 Gerald Sofianos	M65	STK	10:25.08	65.41%	
Women 3000 Metre V W35-39	Walk				
1 Sandra Geisler W45-49	W37	RING	15:38.46	75.45%	
1 Pia Hunter W50-54	W48	BOH	17:43.61	72.40%	
1 Donna-Marie Elms	W53	PRESTON	18:11.38	73.68%	
2 Carolyn Rosenbrock	W53	ANW	18:31.31	72.36%	
3 Robyn Shaw W55-59	W53	WEST	19:26.29	68.95%	
1 Pam Tindal W60-64	W55	ANW	15:42.84	86.91%	
1 Marlene Gourlay	W63	VMA	18:02.02	82.45%	
2 Alison Thompson W65-69	W62	VMA	18:40.02	78.74%	
1 Heather Carr W70-74	W65	EAG	17:18.44	88.02%	
1 Gwen Steed W80-84	W72	VMA	19:49.24	84.51%	
1 Pam Mews	W80	VMA	32:25.80	59.00%	



Men 3000 Metre Walk

	70-74	ĸ			
		M73	VMA	16.22 12	92.41%
	Ralph Bennett John Hallo	M73 M72	VMA VMA	16:32.42 23:13.46	64.97%
	Barrie Wicks	M72 M74	VMA VMA	23:28.38	65.98%
	75-79	///4	V/MA	23.20.30	05.98%
1	Robert Gardiner	M78	COL	19:29.37	84.03%
2		M75	SAN	23:03.74	68.07%
_	40-44	1417 5	JAN	23.03.74	00.07%
	Aaron Mcdonough	M42	PRES	14:12.16	79.44%
	50-54	/// IZ	T NES	11112110	, , , , , , , , , , , , , , , , , , , ,
1		M54	COBURG	16:11.74	77.00%
2		M52	KEILOR	16:14.96	75.42%
M	55-59				
1	Mark Donahoo	M56	ESS	15:52.53	79.97%
2	Christopher Worsnop	M57	OLX	23:26.65	54.66%
Me	50-64				
1	Clyde Riddoch	M61	WAV	17:54.36	74.38%
	John Graham	M64	VMA	20:00.62	68.67%
Me	55-69				
1		M68	OSC	14:41.96	97.78%
	Russell Dickenson	M69	SCA	17:29.52	83.14%
	Gerald Sofianos	M65	STK	20:51.75	66.59%
	35-89				
1	Robert Lewis	M87	VMA	27:14.65	69.60%
		_			
	omen Hammer Thr	ow 2k	g		
	80-84				
1	Valerie Worrell	W81	VMA	25.39mV	93.48% - Victorian Record
	Tina Baarslag-Leb	W81	VMA	12.60m	46.39%
W	omen Hammer Thr				46.39%
W W	omen Hammer Thr 65-69			12.60m	
W W 1	Omen Hammer Thr 65-69 Lorraine Mussett				46.39% 42.11%
W 1 W	Comen Hammer Thr 65-69 Lorraine Mussett 70-74	ow 3k W66	g Vma	12.60m 18.45m	42.11%
W 1 W 1	Omen Hammer Thr 65-69 Lorraine Mussett 70-74 Rhonda Dundas	ow 3k	g	12.60m	
W 1 W 1 W	Omen Hammer Thr 65-69 Lorraine Mussett 70-74 Rhonda Dundas 60-64	ow 3kg W66 W70	g VMA EAG	12.60m 18.45m 29.72mV	42.11% 75.49% - Victorian Record
W 1 W 1 W 1	Tomen Hammer Thr 65-69 Lorraine Mussett 70-74 Rhonda Dundas 60-64 Christine Schultz	ow 3kg W66 W70 W64	g VMA EAG VMA	12.60m 18.45m 29.72mV 28.33m	42.11% 75.49% - <i>Victorian Record</i> 61.55%
W 1 W 1 W 1 2	Tomen Hammer Thr 65-69 Lorraine Mussett 70-74 Rhonda Dundas 60-64 Christine Schultz Jane McIntosh	ow 3kg W66 W70	g VMA EAG VMA	12.60m 18.45m 29.72mV	42.11% 75.49% - Victorian Record
W 1 W 1 W 1 2 W	Tomen Hammer Thr 65-69 Lorraine Mussett 70-74 Rhonda Dundas 60-64 Christine Schultz Jane McIntosh 55-59	ow 3kg W66 W70 W64 W60	g VMA EAG VMA VMA	12.60m 18.45m 29.72mV 28.33m 19.21m	42.11% 75.49% - <i>Victorian Record</i> 61.55% 38.06%
W 1 W 1 W 1 2 W 1	Tomen Hammer Thr 65-69 Lorraine Mussett 70-74 Rhonda Dundas 60-64 Christine Schultz Jane McIntosh 55-59 Dorn Jenkins	ow 3k W66 W70 W64 W60 W59	g VMA EAG VMA VMA VMA	12.60m 18.45m 29.72mV 28.33m 19.21m 41.70m	42.11% 75.49% - Victorian Record 61.55% 38.06% 80.85%
W 1 W 1 W 1 2 W 1 2	Tomen Hammer Thr 65-69 Lorraine Mussett 70-74 Rhonda Dundas 60-64 Christine Schultz Jane McIntosh 55-59 Dorn Jenkins Christine Bridle	ow 3kg W66 W70 W64 W60	g VMA EAG VMA VMA	12.60m 18.45m 29.72mV 28.33m 19.21m	42.11% 75.49% - <i>Victorian Record</i> 61.55% 38.06%
W 1 W 1 W 1 2 W 1 2 W	omen Hammer Thr 65-69 Lorraine Mussett 70-74 Rhonda Dundas 60-64 Christine Schultz Jane McIntosh 55-59 Dorn Jenkins Christine Bridle 50-54	ow 3k W66 W70 W64 W60 W59 W57	g VMA EAG VMA VMA VMA WAV	12.60m 18.45m 29.72mV 28.33m 19.21m 41.70m 29.89m	42.11% 75.49% - Victorian Record 61.55% 38.06% 80.85% 55.56%
W W 1 W 1 W 1 2 W 1 2 W 1 2 W	Tomen Hammer Thr 65-69 Lorraine Mussett 70-74 Rhonda Dundas 60-64 Christine Schultz Jane McIntosh 55-59 Dorn Jenkins Christine Bridle 50-54 Linda Buttigieg	ow 3k W66 W70 W64 W60 W59 W57 W51	g VMA EAG VMA VMA VMA WAV	12.60m 18.45m 29.72mV 28.33m 19.21m 41.70m 29.89m 43.23m	42.11% 75.49% - Victorian Record 61.55% 38.06% 80.85% 55.56% 71.50%
W W 1 W 1 W 1 2 W 1 2 W 1 2 U	Tomen Hammer Thr 65-69 Lorraine Mussett 70-74 Rhonda Dundas 60-64 Christine Schultz Jane McIntosh 55-59 Dorn Jenkins Christine Bridle 50-54 Linda Buttigieg Vicki Charles	ow 3k W66 W70 W64 W60 W59 W57 W51 W51	g VMA EAG VMA VMA VMA WAV WAV	12.60m 18.45m 29.72mV 28.33m 19.21m 41.70m 29.89m 43.23m 24.63m	42.11% 75.49% - Victorian Record 61.55% 38.06% 80.85% 55.56% 71.50% 41.50%
W 1 W 1 2 W 1 2 W 1 2 W 1 2 3	Tomen Hammer Thr 65-69 Lorraine Mussett 70-74 Rhonda Dundas 60-64 Christine Schultz Jane McIntosh 55-59 Dorn Jenkins Christine Bridle 50-54 Linda Buttigieg Vicki Charles Jo Molnar	ow 3k W66 W70 W64 W60 W59 W57 W51 W51 W52 W53	g VMA EAG VMA VMA VMA WAV WAV WAV	12.60m 18.45m 29.72mV 28.33m 19.21m 41.70m 29.89m 43.23m 24.63m 23.85m	42.11% 75.49% - Victorian Record 61.55% 38.06% 80.85% 55.56% 71.50% 41.50% 40.95%
W 1 W 1 W 1 2 W 1 2 W 1 2 W 1 2 3 4	Tomen Hammer Thr 65-69 Lorraine Mussett 70-74 Rhonda Dundas 60-64 Christine Schultz Jane McIntosh 55-59 Dorn Jenkins Christine Bridle 50-54 Linda Buttigieg Vicki Charles Jo Molnar Heather Jarvis	ow 3k W66 W70 W64 W60 W59 W57 W51 W52 W53 W51	g VMA EAG VMA VMA VMA WAV WAV VMA WAV COL	12.60m 18.45m 29.72mV 28.33m 19.21m 41.70m 29.89m 43.23m 24.63m 23.85m 21.05m	42.11% 75.49% - Victorian Record 61.55% 38.06% 80.85% 55.56% 71.50% 41.50% 40.95% 34.82%
W 1 W 1 W 1 2 W 1 2 W 1 2 W 1 2 3 4 5	Tomen Hammer Thr 65-69 Lorraine Mussett 70-74 Rhonda Dundas 60-64 Christine Schultz Jane McIntosh 55-59 Dorn Jenkins Christine Bridle 50-54 Linda Buttigieg Vicki Charles Jo Molnar Heather Jarvis Christine Dell	ow 3k W66 W70 W64 W60 W59 W57 W51 W51 W53 W51 W52	g VMA EAG VMA VMA VMA WAV WAV VMA WAV COL RICH	12.60m 18.45m 29.72mV 28.33m 19.21m 41.70m 29.89m 43.23m 24.63m 23.85m 21.05m 18.68m	42.11% 75.49% - Victorian Record 61.55% 38.06% 80.85% 55.56% 71.50% 41.50% 40.95% 34.82% 31.47%
W W 1 W 1 W 1 2 W 1 2 W 1 2 W 1 2 3 4 5 6	Tomen Hammer Three 65-69 Lorraine Mussett 70-74 Rhonda Dundas 60-64 Christine Schultz Jane McIntosh 55-59 Dorn Jenkins Christine Bridle 50-54 Linda Buttigieg Vicki Charles Jo Molnar Heather Jarvis Christine Dell Donna-Marie Elms	ow 3k W66 W70 W64 W60 W59 W57 W51 W52 W53 W51 W52 W53	g VMA EAG VMA VMA VMA WAV WAV VMA WAV COL RICH PRES	12.60m 18.45m 29.72mV 28.33m 19.21m 41.70m 29.89m 43.23m 24.63m 23.85m 21.05m	42.11% 75.49% - Victorian Record 61.55% 38.06% 80.85% 55.56% 71.50% 41.50% 40.95% 34.82%
W W 1 W 1 W 1 2 W 1 2 W 1 2 3 4 5 6 W	Tomen Hammer Thr 65-69 Lorraine Mussett 70-74 Rhonda Dundas 60-64 Christine Schultz Jane McIntosh 55-59 Dorn Jenkins Christine Bridle 50-54 Linda Buttigieg Vicki Charles Jo Molnar Heather Jarvis Christine Dell Donna-Marie Elms Tomen Hammer Thr	ow 3k W66 W70 W64 W60 W59 W57 W51 W52 W53 W51 W52 W53	g VMA EAG VMA VMA VMA WAV WAV VMA WAV COL RICH PRES	12.60m 18.45m 29.72mV 28.33m 19.21m 41.70m 29.89m 43.23m 24.63m 23.85m 21.05m 18.68m	42.11% 75.49% - Victorian Record 61.55% 38.06% 80.85% 55.56% 71.50% 41.50% 40.95% 34.82% 31.47%
W 1 1 2 1 2 1 2 1 2 3 4 5 6 W 1 2 3 4 5 6 W	Tomen Hammer Thr 65-69 Lorraine Mussett 70-74 Rhonda Dundas 60-64 Christine Schultz Jane McIntosh 55-59 Dorn Jenkins Christine Bridle 50-54 Linda Buttigieg Vicki Charles Jo Molnar Heather Jarvis Christine Dell Donna-Marie Elms Tomen Hammer Thr 45-49	ow 3k W66 W70 W64 W60 W59 W57 W51 W52 W53 W51 W52 W53 W51 W52 W53 Ow 4k	g VMA EAG VMA VMA VMA WAV VMA WAV COL RICH PRES g	12.60m 18.45m 29.72mV 28.33m 19.21m 41.70m 29.89m 43.23m 24.63m 23.85m 21.05m 18.68m 15.16m	42.11% 75.49% - Victorian Record 61.55% 38.06% 80.85% 55.56% 71.50% 41.50% 40.95% 34.82% 31.47% 26.03%
W 1 1 1 1 1 2 1 2 1 2 2 1 2 3 4 5 6 W 1 1 2 3 4 5 6 W 1 1 1 2 1 2 1 2 1 1 2 1 2 1 1 2 1 2 1	Tomen Hammer Thr 65-69 Lorraine Mussett 70-74 Rhonda Dundas 60-64 Christine Schultz Jane McIntosh 55-59 Dorn Jenkins Christine Bridle 50-54 Linda Buttigieg Vicki Charles Jo Molnar Heather Jarvis Christine Dell Donna-Marie Elms Tomen Hammer Thr 45-49 Judy Pfanner	ow 3k W66 W70 W64 W60 W59 W57 W51 W52 W53 W51 W52 W53	g VMA EAG VMA VMA VMA WAV WAV VMA WAV COL RICH PRES	12.60m 18.45m 29.72mV 28.33m 19.21m 41.70m 29.89m 43.23m 24.63m 23.85m 21.05m 18.68m	42.11% 75.49% - Victorian Record 61.55% 38.06% 80.85% 55.56% 71.50% 41.50% 40.95% 34.82% 31.47%
W 1 1 1 1 1 2 1 2 1 2 2 1 2 3 4 5 6 W 1 1 2 3 4 5 6 W 1 1 1 2 1 2 1 2 1 1 2 1 2 1 1 2 1 2 1	Tomen Hammer Thr 65-69 Lorraine Mussett 70-74 Rhonda Dundas 60-64 Christine Schultz Jane McIntosh 55-59 Dorn Jenkins Christine Bridle 50-54 Linda Buttigieg Vicki Charles Jo Molnar Heather Jarvis Christine Dell Donna-Marie Elms Tomen Hammer Thr 45-49	ow 3k W66 W70 W64 W60 W59 W57 W51 W52 W53 W51 W52 W53 W51 W52 W53 Ow 4k	g VMA EAG VMA VMA VMA WAV VMA WAV COL RICH PRES g	12.60m 18.45m 29.72mV 28.33m 19.21m 41.70m 29.89m 43.23m 24.63m 23.85m 21.05m 18.68m 15.16m	42.11% 75.49% - Victorian Record 61.55% 38.06% 80.85% 55.56% 71.50% 41.50% 40.95% 34.82% 31.47% 26.03%
W 1 1 2 1 2 1 2 3 4 5 6 W 1 1 2 3 4 5 6 W 1 1 1 2 1 2 3 4 5 6 W 1 1 1 2 1 2 1 1 2 1 2 1 2 1 1 2 1 2 1 1 2 1 1 2 1 2 1 1 2 1 2 1 1 2 1 1 2 1 1 2 1 1 2 1 2 1 1 2 1 1 2 1 1 2 1 1 2 1 1 2 1 1 2 1 1 2 1 1 2 1 2 1 1 2 1 1 2 1 1 2 1 1 2 1 1 2 1 1 1 1 2 1 1 2 1 1 2 1 1 2 1 1 2 1 1 1 2 1 1 1 2 1 1 1 2 1 1 2 1 1 1 1 2 1	Tomen Hammer Thr 65-69 Lorraine Mussett 70-74 Rhonda Dundas 60-64 Christine Schultz Jane McIntosh 55-59 Dorn Jenkins Christine Bridle 50-54 Linda Buttigieg Vicki Charles Jo Molnar Heather Jarvis Christine Dell Donna-Marie Elms Tomen Hammer Thr 45-49 Judy Pfanner 40-44	ow 3k W66 W70 W64 W60 W59 W57 W51 W52 W53 W51 W52 W53 W51 W52 W53 W51 W52 W53 W51 W52 W53 W51 W52 W53	g VMA EAG VMA VMA VMA WAV VMA WAV COL RICH PRES g VMA	12.60m 18.45m 29.72mV 28.33m 19.21m 41.70m 29.89m 43.23m 24.63m 23.85m 21.05m 18.68m 15.16m 27.42m	42.11% 75.49% - Victorian Record 61.55% 38.06% 80.85% 55.56% 71.50% 41.50% 40.95% 34.82% 31.47% 26.03%
W 1 1 2 1 2 1 2 3 4 5 6 W 1 1 2 3 4 5 6 W 1 1 1 2 1 2 3 4 5 6 W 1 1 1 2 1 2 1 1 2 1 2 1 2 1 1 2 1 2 1 1 2 1 1 2 1 2 1 1 2 1 2 1 1 2 1 1 2 1 1 2 1 1 2 1 2 1 1 2 1 1 2 1 1 2 1 1 2 1 1 2 1 1 2 1 1 2 1 1 2 1 2 1 1 2 1 1 2 1 1 2 1 1 2 1 1 2 1 1 1 1 2 1 1 2 1 1 2 1 1 2 1 1 2 1 1 1 2 1 1 1 2 1 1 1 2 1 1 2 1 1 1 1 2 1	Tomen Hammer Thr 65-69 Lorraine Mussett 70-74 Rhonda Dundas 60-64 Christine Schultz Jane McIntosh 55-59 Dorn Jenkins Christine Bridle 50-54 Linda Buttigieg Vicki Charles Jo Molnar Heather Jarvis Christine Dell Donna-Marie Elms Tomen Hammer Thr 45-49 Judy Pfanner 40-44 Melissa Gillick	ow 3k W66 W70 W64 W60 W59 W57 W51 W52 W53 W51 W52 W53 W51 W52 W53 W51 W52 W53 W51 W52 W53 W51 W52 W53	g VMA EAG VMA VMA VMA WAV VMA WAV COL RICH PRES g VMA	12.60m 18.45m 29.72mV 28.33m 19.21m 41.70m 29.89m 43.23m 24.63m 23.85m 21.05m 18.68m 15.16m 27.42m	42.11% 75.49% - Victorian Record 61.55% 38.06% 80.85% 55.56% 71.50% 41.50% 40.95% 34.82% 31.47% 26.03%
W 1 1 1 2 1 2 1 2 1 2 3 4 5 6 W 1 1 1 1 1 1 1 1 1 1 1 1 1 1 1 1 1 1	Tomen Hammer Three65-69Lorraine Mussett70-74Rhonda Dundas60-64Christine SchultzJane McIntosh55-59Dorn JenkinsChristine Bridle50-54Linda ButtigiegVicki CharlesJo MolnarHeather JarvisChristine DellDonna-Marie ElmsTomen Hammer Three45-49Judy Pfanner40-44Melissa Gillick35-39	ow 3k W66 W70 W64 W60 W59 W57 W51 W52 W53 W51 W52 W53 W51 W52 W53 Ow 4k W49 W40	g VMA EAG VMA VMA VMA WAV VMA WAV COL RICH PRES g VMA VMA	12.60m 18.45m 29.72mV 28.33m 19.21m 41.70m 29.89m 43.23m 24.63m 23.85m 21.05m 18.68m 15.16m 27.42m 15.86m	42.11% 75.49% - Victorian Record 61.55% 38.06% 80.85% 55.56% 71.50% 41.50% 40.95% 34.82% 31.47% 26.03% 62.28% 26.79%
W 1 1 1 2 1 2 1 2 1 2 3 4 5 6 W 1 1 1 1 1 1 1 1 1 1 1 1 1 1 1 1 1 1	Tomen Hammer Thr 65-69 Lorraine Mussett 70-74 Rhonda Dundas 60-64 Christine Schultz Jane McIntosh 55-59 Dorn Jenkins Christine Bridle 50-54 Linda Buttigieg Vicki Charles Jo Molnar Heather Jarvis Christine Dell Donna-Marie Elms Tomen Hammer Thr 45-49 Judy Pfanner 40-44 Melissa Gillick 35-39 Laura McLennan	ow 3k W66 W70 W64 W60 W59 W57 W51 W52 W53 W51 W52 W53 W51 W52 W53 Ow 4k W49 W40	g VMA EAG VMA VMA VMA WAV VMA WAV COL RICH PRES g VMA VMA	12.60m 18.45m 29.72mV 28.33m 19.21m 41.70m 29.89m 43.23m 24.63m 23.85m 21.05m 18.68m 15.16m 27.42m 15.86m	42.11% 75.49% - Victorian Record 61.55% 38.06% 80.85% 55.56% 71.50% 41.50% 40.95% 34.82% 31.47% 26.03% 62.28% 26.79%



	NESOE			GE AT II	ACK OF FIELD CHA
	n Hammer Throw	3kg			
	Jim Davy	M86	OAK	16.60m	49.36%
	Russell Ćlark	M86	VMA	16.59m	49.33%
Me	n Hammer Throw	4kg			
)-74	-			
	Didimo Tonelli	M71	KEILOR	25.70m	49.12%
	David Wookey	M71	VMA	24.38m	46.60%
	Myer Vorchheimer Errol Amerasekera	M71 M71	MAC WAV	24.34m 19.14m	46.52%
	5-79	////	VVAV	19.14111	36.58%
	Ken Priestley	M76	VMA	33.15m	74.08%
	Donald Chambers	M77	WOD	23.04m	53.30%
3	George Christodoulou	M76	VMA	20.66m	46.17%
4	Allan Wood	M77	VMA	16.88m	39.05%
Me	n Hammer Throw	5kg			
	5-69				
	Robert Holzer	M66	GLG	38.41m	72.04%
	Peter Young	M68	DAC	27.39m	54.22%
)-64 John Neale	M63	PREST	25.66m	44.62%
	Clyde Riddoch	M61	WAV	25.40m	42.12%
	Kenneth Carter	M62	COBURG	18.63m	31.62%
	n Hammer Throw				
	5-59	01.5			
	Paul Olsson	M58	CASEY	35.51m	57.12%
	Philip Robinson	M55	KEILOR	33.65m	50.40%
	Stan Peska	M58	WEST	26.68m	42.91%
	Mark Cauchi	M57	OAK	25.01m	39.26%
)-54 Datas W/server and b			22.42	
	Peter Wrzuszczak	M54	GLG	32.13m	47.05%
	n Hammer Throw	/.ΖΟΚξ			
	David de Vries	M45	KEILOR	31.81m	43.44%
	Fabrizio Romeo	M47	VMA	19.12m	27.17%
)-34				
1	Brett Nuske	M33	BOH	42.32m	48.79%
2	Colin Newman	M31	VMA	29.24m	33.71%
	omen Shot Put 2kg				
	0-84 Valaria Warrall	\\/01		7.00m1/	92.72% - Victorian Record
	Valerie Worrell Tina Baarslag-Leb	W81 W81	VMA VMA	7.00mV 6.07m	80.40%
	men Shot Put 3kg	**01	V /VVA	0.0711	00.40%
	0-54				
	Linda Buttigieg	W51	WAV	9.12m	56.89%
2	Heather Jarvis	W51	COL	9.02m	56.27%
	Heather Lamb	W51	BRUNS	7.00m	43.67%
	Jo Molnar	W53	WAV	5.74m	37.13%
	5-59 Darn Jonking	\//EO		9 40	61.00%
	Dorn Jenkins Christine Bridle	W59 W57		8.40m	61.00% 56.18%
	Leanne Monk	W57 W58	WAV VMA	8.05m 6.37m	56.18% 45.34%
	Pam Tindal	W55	ANW	6.17m	41.41%
	0-64	,,	2.0.11		
	Christine Schultz	W64	VMA	8.95m	72.41%
2	Jane McIntosh	W60	VMA	7.13m	52.89%



	Part of the	Alter Medical	State of the state of the state	CONTRACTOR OF A	
W65-69					
1 Sandra Middleton	W66	VMA	5.80m	49.19%	
2 Lorraine Mussett	W66	VMA	5.53m	46.90%	
3 Helen Steadman	W66	VMA	5.36m	45.46%	
W70-74					
1 Rhonda Dundas	W70	EAG	8.15mV	76.45% -	Victorian Record
Women Shot Put 4kg					
W35-39					
1 Laura McLennan	W38	VMA	6.82m	33.85%	
W30-34	1150	1110	0.02111	33.03/0	
1 Kylie Smith	W31	WES	7.89m	34.87%	
W40-44	10.01	VVLJ	7.0711	J 4 .07/0	
1 Sophie Todorov	W40	YRA	8.46m	43.81%	
2 Sherry Gathercole	W40 W44	CORIO	7.05m	40.06%	
3 Melissa Gillick	W40	VMA	5.89m	40.00% 30.50%	
W45-49	W40	VIMA	5.6911	30.30%	
	W/40		8.79m	54 7 0 %	
1 Judy Pfanner	W49	VMA		56.78%	
2 Jodi Chandler	W46	VMA	5.81m	34.69%	
Men Shot Put 3kg					
M85-89					
1 Russell Clark	M86	VMA	5.86m	50.96%	
M80-84					
1 Robert Soulsby	M81	VMA	4.83m	33.82%	
Men Shot Put 4kg					
M75-79					
1 Donald Chambers	M77	WOD	7.87m	54.61%	
2 Anthony Bradford	M75	BEL	7.02m	45.67%	
3 George Christodoulou	M76	VMA	6.46m	43.38%	
4 George Simons	M79	VMA	6.24m	46.36%	M60
M70-74					Clyde Ridd
1 Didimo Tonelli	M71	KEILOR	9.14m	52.89%	and
2 Myer Vorchheimer	M71	MAC	8.55m	49.48%	
3 John Jupp	M74	VMA	8.30m	52.37%	the state
4 Errol Amerasekera	M71	WAV	8.02m	46.41%	ente de alte
Men Shot Put 5kg	//// 1	11.51	0.02111	10.11/0	
Men Shot Fut Jkg M65-69					66
	M68	DAC	10.97m	77.20%	LAS POAL
1 Peter Young M60-64	1100	DAC	10.9711	11.20%	
		COBURG	0.(0	ED 040/	
	M60		9.69m	53.24%	
2 Clyde Riddoch	M61	WAV	8.62m	48.70%	
 John Neale Kenneth Carter 	M63 M62	PRES COBURG	7.67m 7.55m	45.93%	F L AU
	MOZ	CODURG	7.550	43.90%	A M
Men Shot Put 6kg					
M55-59					712
1 Stan Peska	M58	WES	11.77m	69.44%	
2 Philip Robinson	M55	KEILOR	10.17m	56.03%	
3 Paul Olsson	M58	CASEY	9.93m	58.58%	
4 Michael Seton	M56	BOH	9.00m	50.70%	
5 Mark Cauchi	M57	OAK	8.04m	46.34%	
M50-54		D 4 <i>C</i>	10.72	F7 0 F ²	
1 Peter Coumaros	M54	DAC	10.62m	57.25%	
2 Peter Wrzuszczak	M54	GLG	9.47m	51.05%	
Men Shot Put 7.26kg					
M45-49					
1 Patrick Carroll	M46	RING	11.27m	55.38%	
2 David de Vries	M45	KEILOR	9.03m	43.48%	
3 Fabrizio Romeo	M47	VMA	8.59m	43.10%	

M60-64 Shot Put lyde Riddoch, Phil Curtain and John Neale





RESUL	.TS	- VMA	& AV	TRACK &	FIELD	CHAMPIONSHIP
M40-44						
1 Marco Tonelli	M42	KEILOR	14.37m	65.89 %		
2 Alexander Newman	M41	GHY	10.65m	48.06%		
M35-39						
1 Shane Benbow	M39	VMA	10.84m	47.90%		
M30-34			10 (1			
1 Colin Newman	M31	VMA	10.61m	45.89%		
Women Javelin Thro W60-64	w 400	gm				
1 Jane McIntosh	W60	VMA	19.28m	46.11%		
2 Christine Schultz	W64	VMA	18.16m	47.51%		
W65-69						
1 Sandra Middleton	W66	VMA	14.66m	40.24%		
W70-74						
1 Rhonda Dundas W75-79	W70	EAG	16.30m	49.63%		
1 Jennifer Deravin	W75	VMA	17.14mV	60.46% -	/ictorian F	Record
W80-84 1 Valerie Worrell	14/04		12 0/1/	(0 77 0/ •	liatani 1	Decord
	W81	VMA	13.96mV	00.77% -	/ictorian F	lecol u
Women Javelin Thro W55-59	w 500	•				
1 Christine Bridle	W57	WAV	20.35m	45.47%		
2 Pam Tindal	W55	ANW	18.46m	39.07%		
Men Javelin Throw 4	00gm					
1 Robert Soulsby	M81	VMA	9.31m	20.35%		
M85-89						
1 Russell Clark	M86	VMA	10.74m	30.16%		
Men Javelin Throw 6	00gm					
M60-64	-					
1 Phil Curtain	M60	COBURG	33.71m	50.68%		
2 Clyde Riddoch	M61	WAV	32.37m	49.68%		
3 John Neale	M63	PRES	20.91m	33.49%		
4 Kenneth Carter M65-69	M62	COBURG	16.61m	26.04%		
1 Andrew Farr	M65	MEN	39.92m	66.87%		
2 Robert Holzer	M66	GLG	30.85m	52.88%		
3 Peter Young	M68	DAC	30.04m	54.02%		
4 Graham Ford	M65	DIV	24.42m	40.90%		
5 Alan Bryant	M68	BEL	23.11m	41.56%		
M70-74			07.00	10 74%		
1 Didimo Tonelli	M71	KEILOR	27.30m	49.71%		
2 David Wookey	M71	VMA	25.46m	46.36%		
3 Errol Amerasekera M75-79	M71	WAV	24.73m	45.03%		
1 Allan Wood	M77	VMA	21.40m	46.48%		
2 Anthony Bradford	M75	BEL	20.95m	42.76%		
3 Graeme Noden	M77	VMA	19.60m	42.57%		
4 Donald Chambers	M77	WOD	18.47m	40.12%		
5 George Christodoulou	M76	VMA	16.51m	34.74%		
Men Javelin Throw 7	00gm					
1 Alan Hawkins	M51	CHIL	44.29m	58.58%		
2 Cameron Morris	M53	VMA	37.73m	51.81%		
3 Peter Wrzuszczak	M54	GLG	29.04m	40.65%		
4 Michael Howse	M54	WOD	26.15m	36.60%		



	RESUL		VITA	CAV II	KACK & FIELD CHA
	Men Javelin Throw 700gm	- M50-5	54 - Continu	ied	
	5 Tony Dell	M52	RICH	23.87m	32.16%
	M55-59				
	1 Stan Peska	M58	WEST	38.63m	58.64%
	2 Mark Cauchi	M57	OAK	38.29m	56.92 %
	3 Paul Olsson	M58	CASEY	31.53m	47.86%
l	Men Javelin Throw 8	00gm			
1	M30-34				
	1 Colin Newman	M31	VMA	29.69m	30.40%
	M40-44		CUN	24 40 -	42 40%
	1 Alexander Newman M45-49	M41	GHY	36.48m	42.49%
	1 Shawn Hennig	M47	VMA	32.72m	42.31%
	2 Matthew Scholes	M46	VMA	30.34m	38.53%
	3 Fabrizio Romeo	M47	VMA	25.00m	32.33%
	Women Discus Throw	0.75	kg		
	W80-84	14/04		47.94	EQ 07% Vistorian Decord
	1 Valerie Worrell	W81	VMA	17.81mV	58.07% - Victorian Record
	2 Tina Baarslag-Leb	W81	VMA	11.77m	38.38%
	Women Discus Throw W70-74	/ 1kg			
	1 Rhonda Dundas	W70	EAG	20.54m	54.50%
١	W65-69				
	1 Sandra Middleton	W66	VMA	16.96m	40.47%
2	2 Helen Steadman	W66	VMA	15.18m	36.22%
	3 Lorraine Mussett	W66	VMA	11.00m	26.25%
	W60-64				
	1 Christine Schultz	W64	VMA	25.14m	57.11%
	2 Jane McIntosh W55-59	W60	VMA	15.81m	32.77%
	1 Dorn Jenkins	W59	VMA	26.05m	52.84%
	2 Christine Bridle W50-54	W57	WAV	18.47m	35.92%
	1 Linda Buttigieg	W51	WAV	25.07m	43.41%
2	2 Heather Jarvis	W51	COL	23.05m	39.91%
	3 Heather Lamb	W51	BRUNS	19.08m	33.04%
4	4 Christine Dell	W52	RICH	15.56m	27.44%
	5 Jo Molnar	W53	WAV	14.95m	26.87%
	W45-49			22.42	E 4 E 4 %
	1 Judy Pfanner W40-44	W49	VMA	32.63m	54.51%
	1 Sophie Todorov W35-39	W40	YRA	27.11m	39.08%
	1 Laura McLennan W30-34	W38	VMA	21.61m	30.23%
	1 Kylie Smith	W31	WEST	21.19m	27.59%
	Men Discus Throw 1k	g			
	1 Russell Clark M80-84	M86	VMA	12.25m	39.76%
	1 Robert Soulsby M70-74	M81	VMA	11.11m	29.57%
	M70-74 1 Didimo Tonelli	M71	KEILOR	24.95m	48.84%
	2 Errol Amerasekera	M71 M71	WAV	24.95m 24.09m	47.15%
	3 Neville Gardner	M71	BOH	22.99m	45.00%
	4 John Jupp	M74	VMA	20.49m	43.56%



RESU	LTS	- VMA	& AV	TRACK &	FIELD	CHAMPIONSHIPS
M75-79	and the second second	CONTRACTOR -	e des el appointes	and a strange of the state of the state of the state	and the second second second	
1 Anthony Bradford	M75	BEL	20.76m	45.45%		
2 George Simons	M79	VMA	17.78m	44.14%		
3 Donald Chambers	M77	WOD	16.39m	38.13%		
DQ George Christodoulou	J M76	VMA				
M65-69						
1 Peter Young	M68	DAC	30.18m	54.72%		
2 Graham Ford	M65	DIV	26.53m	44.81%		
3 Des Middleton	M68 M68	VMA BEL	20.83m 20.09m	37.77%		
4 Alan Bryant 5 Geoffrey Whitehall	M66	EAG	20.09m 18.39m	36.43% 31.79%		
M60-64	11100	LAG	10.3711	51.77/0		
1 Clyde Riddoch	M61	WAV	32.31m	50.02%		
2 Phil Curtain	M60	СОВ	27.57m	41.80%		
3 John Neale	M63	PRES	27.17m	43.89%		
4 Kenneth Carter	M62	COB	23.78m	37.60%		
Men Discus Throw 1 M55-59	.5kg					
1 Stan Peska	M58	WEST	33.41m	53.46%		
2 Paul Olsson	M58	CASEY	29.39m	47.03%		
3 Philip Robinson	M55	KEILOR	29.09m	43.13%		
4 Mark Cauchi	M57	OAK	25.42m	39.63%		
5 Michael Seton M50-54	M56	вон	25.06m	38.09%		
1 Peter Coumaros	M54	DAC	29.70m	43.19%		
2 Peter Wrzuszczak	M54	GLG	28.84m	41.94%		
Men Discus Throw 2 M45-49	2kg					
1 Patrick Carroll	M46	RING	31.40m	45.36%		
2 David de Vries	M45	KEILOR	27.49m	38.96%		
3 Matthew Scholes M40-44	M46	VMA	20.12m	29.06%		
1 Marco Tonelli	M42	KEILOR	40.15m	55.25%		
2 Alexander Newman M35-39	M41	GHY	35.14m	47.89%		
1 Shane Benbow M30-34	M39	VMA	32.68m	44.11%		
1 Colin Newman	M31	VMA	27.88m	37.63%		
Women Weight Thro W80-84	ow 4kg					
1 Valerie Worrell	W81	VMA	9.04mV	90.31% - <i>V</i> i	ictorian R	lecord
2 Tina Baarslag-Leb	W81	VMA	7.23m	72.23%		
Women Weight Thre W60-64	ow 5.4	5kg				
1 Christine Schultz	W64	VMA	10.22m	60.47%		
2 Jane McIntosh W65-69	W60	VMA	7.92m	42.76%		
1 Lorraine Mussett W70-74	W66	VMA	6.78m	42.14%		
1 Rhonda Dundas	W70	EAG	9.81m	67.80%		
Women Weight Thre W50-54	ow 7.2	6kg				
1 Linda Buttigieg	W51	WAV	12.91m	69.11%		
2 Jo Molnar W55-59	W53	WAV	7.10m	39.40%		
1 Dorn Jenkins	W59	VMA	13.92m	86.89%		
2 Christine Bridle	W57	WAV	9.38m	56.24%		



Women Weight Throw 9.08kg										
W40-44		5								
1 Melissa Gillick W45-49	W40	VMA	6.43m	38.18%						
1 Judy Pfanner	W49	VMA	9.37m	67.70%						
Men Weight Throw 5.45kg										
M80-84	M81		9.66m	60.64%						
1 Brian Greaves M85-89		VMA								
1 Russell Clark	M86	VMA	7.74m	57.98%						
2 Jim Davy	M86	OAK	6.80m	50.94%						
Men Weight Throw 7. M70-74	26kg									
1 David Wookey	M71	VMA	10.55m	54.13%						
2 Didimo Tonelli M75-79	M71	KEILOR	10.40m	53.36%						
1 Ken Priestley	M76	VMA	13.40m	78.55%						
2 Donald Chambers	M77	WOD	9.00m	54.28%						
3 George Christodoulou	M76	VMA	7.78m	45.60%						
Men Weight Throw 9. M60-64	08kg									
1 John Neale	M63	PREST	9.61m	44.95%						
2 Clyde Riddoch M65-69	M61	WAV	9.33m	41.91%						
1 Robert Holzer	M66	GLG	12.06m	60.12%						
2 Peter Young	M68	DAC	9.65m	50.31%						
Men Weight Throw 1	1.34kg	Į.								
M50-54	~									
1 Peter Wrzuszczak M55-59	M54	GLG	11.11m	51.10%						
1 Paul Olsson	M58	CASEY	12.39m	61.25%						
2 Philip Robinson	M55	KEILOR	11.84m	55.43%						
3 Stan Peska	M58	WEST	10.74m	53.09 %						
Men Weight Throw 1! M45-49	5.88kg									
1 David de Vries	M45	KEILOR	10.79m	48.96%						
2 Patrick Carroll	M46	RING	9.79m	45.07%						
3 Fabrizio Romeo	M47	VMA	6.53m	30.51%						
M40-44										
1 Marco Tonelli	M42	KEILOR	11.30m	49.15%						
2 Matthew Hall	M43	IVAN	10.46m	46.12%						
M35-39			0.04	10 0 (0/						
1 Shane Benbow W30-34	M39	VMA	9.81m	40.96%						
1 Brett Nuske	M33	BOH	11.98m	47.02%						
2 Colin Newman	M31	VMA	10.32m	40.11%						
Women Long Jump W30-34 - NWI										
1 Kylie Smith	W31	WEST	4.64m	62.20%						
W40-44 - NWI										
1 Gaelyne Kenshole	W44	DIV	4.56m	70.26%						
2 Sherry Gathercole	W44	CORIO	4.04m	62.25%						
3 Sophie Todorov	W40	YRA	3.94m	57.77%						
W45-49 - NWI										
1 Tracey Howse	W49	WOD	3.31m	54.53%						

FeatPRINTS

RESULTS - VMA & A	V TRACK & FIELD CHAMPIONSHIPS
-------------------	-------------------------------

W50-54 - NWI				
1 Linda Buttigieg	W51	WAV	3.67m	62.20%
W55-59 - NWI				
1 Christine Bridle	W57	WAV	3.79m	70.19%
2 Leanne Monk	W58	VMA	3.47m	65.23%
M75-79 - NWI 1 Graeme Noden	M77	VMA	3.98m	85.78%
2 Donald Chambers	M77	WOD	3.05m	65.73%
3 Allan Wood	M77	VMA	2.94m	63.36%
4 Maxwell Brook	M78	VMA	2.93m	64.40%
M80-84 - NWI	11110	1100	2.7511	
1 Brian Greaves	M81	VMA	3.82mV	89.88% - Victorian Record
2 Douglas Ramm	M80	VMA	2.30m	52.75%
3 Robert Soulsby	M81	VMA	1.26m	29.65%
M85-89 - NWI				
1 Leo Coffey	M86	VMA	3.00mV	82.64% - Victorian Record
M50-54 - NWI		<u>.</u>	(00 N/	05 (50)
1 Nick Hodgson	Μ	GLG	6.03mV	85.65%
M40-44 - NWI 1 Paul Schofield	Μ	DIV	5.65m	70.98%
2 Stewart Dobrzynski	M	VMA	3.36m	43.69%
M45-49 - NWI	141	VINA	5.5011	45.07%
1 Gregory Hilson	Μ	SBE	5.43m	71.54%
2 Shawn Hennig	M	VMA	5.09m	68.69%
3 Rob Italia	M	VMA	4.89m	67.73%
4 Matthew Scholes	м	VMA	4.56m	60.80%
5 David de Vries	Μ	KEILOR	3.96m	52.17%
M60-64 - NWI				
1 Gregory Champion	Μ	DIV	3.77m	61.60%
2 Clyde Riddoch	М	WAV	2.77m	45.26%
3 John Neale	Μ	PRESTON	2.36m	39.80%
M65-69			4 27	81 33%
 Keith Howden Dennis Aspinall 	M	VMA VMA	4.37m 4.28m	81.23% 76.98%
 Dennis Aspinall Graham Ford 	M	DIV	4.2011 4.19m	72.87%
4 Alan Bryant	M	BEL	3.55m	64.90%
M70-74		DEE	5.5511	01.70%
1 Jim Poulter	Μ	DAC	3.89m	77.64%
2 Myer Vorchheimer	м	MAC	3.45m	66.47%
M75-79				
1 Graeme Noden	Μ	VMA	3.98m	85.78%
2 Donald Chambers	Μ	WOD	3.05m	65.73%
3 Allan Wood	М	VMA	2.94m	63.36%
4 Maxwell Brook	Μ	VMA	2.93m	64.40%
M80-84			2.02	80.88% Vistorian Record
1 Brian Greaves	M	VMA	3.82mV	89.88% - Victorian Record
2 Douglas Ramm 3 Robert Soulsby	M	VMA VMA	2.30m 1.26m	52.75% 29.65%
3 Robert Soulsby M85-89	Μ	VIMA	1.2011	29.05%
1 Leo Coffey	Μ	VMA	3.00mV	82.64%
Women High Jump				
W55-59				
1 Christine Bridle	W57	WAV	1.27m	83.01%
2 Leanne Monk	W58	VMA	1.07m	71.33%

FeetPRINTS

RESULTS - VMA & AV TRACK & FIELD CHAMPIONSHIPS

W!	50-54					
1	Heather Jarvis	W51	COL	1.22m	73.49	%
2	Linda Buttigieg	W51	WAV	1.17m	70.48	%
	en High Jump					
	80-84					
1	Brian Greaves	M81	VMA	1.07m	80.45	
2	Douglas Ramm	M80	VMA	0.97m	71.85	%
M7	/5-79					
1	Allan Wood	M77	VMA	1.02m	71.83	
1	Anthony Bradford	M75	BEL	1.02m	69.86	
1	Donald Chambers	M77	WOD	1.02m	71.83	%
Me	5-69					
1	Graham Ford	M65	DIV	1.32m	78.57	%
Me	0-64					
1	Gregory Champion	M61	DIV	1.17m	66.48	%
2	John Neale	M63	PRES	0.92m	53.49	%
M∠	15-49					
1	Grant Simpson	M45	BEL	1.57m	74.41	%
1	Gregory Hilson	M45	SBE	1.57m	74.41	%
3	Paul FitzGerald	M49	MPA	1.52m	75.25	%
4	Stuart Mackie	M45	BOH	1.47m	69.67	%
5	Fabrizio Romeo	M47	VMA	0.92m	44.66	%
M∠	0-44					
1	Paul Schofield	M41	DIV	1.82m	83.11	%
MB	5-39					
1	Joe Fishburn	M38	YRA	1.72m	76.11	%
2	Brad Krawczyk	M39	KNOX	1.57m	70.09	%
	omen Triple Jump					
W:	30-34					
1	Emma Knight	W30	SAN	12.04m	2.1	78.74%
2	Kylie Smith	W31	WES	9.20m	-0.2	60.85%
W	40-44					
1	Gaelyne Kenshole	W44	DIV	9.90m	1.4	76.27%

W40

W44

W51

W57

W58

M86

M81

M80

M43

M77

M77

M73

M71

YRA

WAV

WAV

VMA

VMA

VMA

VMA

DIV

WOD

VMA

DAC

MAC

CORIO

8.75m

8.67m

7.27m

8.06m

6.56m

7.00mV

6.63m

4.89m

10.54m

6.34m

6.11m

8.08m

7.24m

Victorian Record

1.0

1.3

+0.0

1.9

NWI

1.7

1.6

0.6

2.1

2.0

+0.0

1.2

0.7

64.15%

66.80%

61.51%

74.42%

61.48%

90.21%

74.92%

54.03%

64.03%

65.70%

63.32%

77.32%

66.73%

2

3

1

1

1

2

1 Lali M75-79

1

2

1

2

W50-54

W55-59

M85-89

M80-84

M40-44

M70-74

Sophie Todorov

1 Linda Buttigieg

2 Leanne Monk

Christine Bridle

Men Triple Jump

Brian Greaves

Douglas Ramm

Lalith Udugampala

Donald Chambers

Myer Vorchheimer

Allan Wood

Jim Poulter

Leo Coffey

Sherry Gathercole



M45 Triple Jump Fab Romeo

78.74%

W50-54 Pole Vault Linda Buttigieg and Heather Lamb



Featprints

RESULTS - VMA & AV TRACK & FIELD CHAMPIONSHIPS

M6	5-0	59	
1	G	ra	h

1110	,,,,,,,,,,,,,,,,,,,,,,,,,,,,,,,,,,,,,,,					
1	Graham Ford	M65	DIV	8.14m	0.4	67.55%
2	Alan Bryant	M68	BEL	7.80m	NWI	68.12%
Me	60-64					
1	Anura Puliyadda	M62	VMA	8.25m	2.1	65.22%
2	Clyde Riddoch	M61	WAV	7.68m	NWI	59.77 %
3	John Neale	M63	PRES	6.45m	0.5	51.81%
M	55-59					
1	Martin Armour	M59	GLG	7.85m	0.9	5 9.2 5%
M	50-54					
1	Michael Howse	M54	WOD	8.64m	1.0	60.59%
2	Ken Taylor	M52	YRA	7.56m	1.5	51.57%
M۷	15-49					
1	Kelvin Gray	M47	CORIO	10.56m	2.6	67.43%
2	Rob Italia	M49	VMA	10.01m	1.7	65.60%
3	David de Vries	M45	KEILOR	9.16m	2.8	57.04%
4	Fabrizio Romeo	M47	VMA	6.03m	2.7	38.51%

Women Pole Vault

W30-34				
NH Katherine Iannello	W31	MUU		
W45-49				
1 Amanda Harper	W46	BOH	1.35m	34.44%
W50-54				
1 Linda Buttigieg	W51	WAV	2.70m	75.63%
2 Vicki Charles	W52	VMA	1.80m	51.43%
3 Heather Lamb	W51	BRUNS	1.65m	46.22%
W55-59	1131	DICOILD	1.05111	10.22/0
1 Leanne Monk	W58	VMA	1.50m	48.54%
	W58	MUU	1.5011	10.5 1/0
NH Dawn Hartigan	VV 30	MUU		

Men Pole Vault

M50-54					
1 Christop	her Boylen	M51	COL	3.75m	78.29 %
2 Tony Del	il	M52	RICH	1.95m	41.31%
M60-64					
1 John Ne	ale	M63	PRES	1.35m	34.26%
M70-74					
1 Jim Poul	lter	M73	DAC	2.40m	74.07%
M75-79					
1 Rob Baro	clay	M76	BOH	2.40m	79.21%
2 Donald (Chambers	M77	WOD	1.65m	55.74%
M35-39					
1 Leon D'	Onofrio	M39	MUU	3.90m	69.27%
M45-49					
1 Stuart M	lackie	M45	BOH	3.00m	57.58%
M40-44					
1 Paul Sch		M41	DIV	3.15m	57.38%
	er Newman	M41	GHY	3.15m	57.38%
M55-59					
1 Mark Bu	rgman	M58	MUU	2.55m	59.44%
M65-69					
1 George S	Schillinger	M69	BOH	3.00m	85.23%



M40-44 Pole Vault Paul Schofield and Alexander Newman



M50-54 Pole Vault Tony Dell and Christopher Boylen

LETTERS/EMAILS

Re: Victorian Championships

I would like to comment on various aspects of the Victorian Masters Championships conducted recently. While I am aware that, since the staging of the Championships has been taken over in recent years by Athletics Victoria, VMA is no longer in charge of its own destiny, I assume we have enough input into the process to be able to put forward suggestions as to how the event can be improved.

My comments relate to three specific areas -- medals, programs and the starting gun.

I suggested verbally to several committee members at this time last year that the cost of provision of programs to competitors and an upgrading of the medals could easily be covered by a minor increase in entry fees or the introduction of a small administration fee. Everyone to whom I mentioned this agreed it would have no effect whatever on entries.

Obviously the decision makers agreed with part of the suggestion as entry fees this year were raised from \$10 to \$15 per event. In addition, competitors were no longer insulted by being asked for an additional \$3 for a program -- because there wasn't one. I gather that the reason given by AV officials for this decision was that they had to throw so many away last year. Perhaps that was because so many competitors felt insulted that their entry fee did not include a program, so refused to buy one. I know that's what I did. Nevertheless, this year's situation of the only program available being the one taped to the wall of the toilet block was not really a good look.

The matter of sub-standard quality medals has been going on for ages and seems to be getting worse. Anyone doubting this needs only to compare a gold medal from 15 years ago to one of today's to see what I mean. Ask anyone who has officiated in the medals presentation area in recent years and they will tell you they have trouble in distinguishing the gold, silver and bronze medals from each other. You can tell the difference if they're sitting side by side but if you look at one in isolation, it is virtually impossible to tell.

In my view, any athlete who has the distinction of winning a Victorian Championship shouldn't have to suffer the indignity of having to explain, upon showing it to his family or friends, that it is, in fact, a gold medal and not a silver (or bronze).

This matter can be fixed relatively easily, but there is a negative -- it would cost money.

Jennifer Baldwin and I had the privilege of being in charge of the production of the medals for the Australian Championships when they were last held in Melbourne, in 2012. In ordering the medals, the first thing we said to the manufacturers' representative was that we wanted the gold medals to look gold, the silver to look silver and the bronze to look bronze. We were told there would be an additional cost of approximately 50-cents per gold medal but that the others would be fine as they were. We got what we wanted and many of the recipients later remarked that they were the best medals they'd ever won.

To win a Victorian Championship should be a matter of some prestige and it should be rewarded with a prestigious medal -- a 'gold medal' ought to look 'gold'. Certainly it might cost an extra 50-cents to produce, which means the additional expenditure for about 300 events in any one year would be in the order of \$150. The last time I checked a VMA financial report we had in excess of \$300,000 in the bank. I reckon we should be able to afford decent medals.

So far as the starting gun is concerned, it seems that again we are being dictated to by AV, whose decision makers apparently have made no allowance for the fact that they are dealing with athletes and spectators who are 'getting on in years'.

That doesn't mean we're all deaf, but some of us are, to varying degrees, and the noise made by the gun which has been in use for the past couple of years wouldn't even disturb a librarian.

There have been several instances of athletes being slow to begin, or missing the start altogether, particularly in 400 metre events, simply because unless the AV gun is right next to them, they can't hear it. It is common, too, for spectators positioned near the finishing line during sprint events to not realise a race is on until the runners pass them. Perhaps there's some issue regarding 'noise pollution' but the Doncaster track is used about three times a week by schools who use starting guns which can clearly be heard from out in the street.

I feel sure the extra \$5 per event that AV charged those who competed this year would quite comfortably cover the production of some decent medals, a program and maybe even a gun people can hear. If it doesn't, then maybe a little of the \$300,000 in the VMA coffers could be used to solve some of the problems. I would like to think so.

Yours sincerely, Richard Trembath

Thanks, Richard.

I too would like the Gold medal to look "golder" but I think the design is fine. Agree absolutely that we **must** have a program, and with the ramp in prices, it should have been included. There is a volume control on the gun and we need to ensure that it is loud enough, next year. It is a superior system much as some may like the "real gun". Next year we need to organise a volunteer photographer. Shouldn't be hard to do. Russ.



RESULTS - AMA DECATHLON CHAMPIONSHIPS 2015

Lakeside Stadium 28 Feb/1 Mar 2015

Place M35-39	Points	100m	LJ	SP	HJ	400m	110m H	DT	PV	JT 1500	m
1. Geoff Gibbons TMA 2. Darrin Norwood	6487	11.62 759 12.27	6.19 670 5.68	11.04 573 14.20	1.71 585 1.71	51.73 817 57.84	16.21 727 20.71	30.72 487 37.20	4.20 693 N H	42.65 488 50.90	4:41.20 688 5:31.33
QMA M40-44	5054	629	556	772	585	565	310	619	0 611	407	5.51.55
1. Chris Timewell VMA M45-49	3680	12.99 565	4.45 354	7.71 401	1.41 367	61.06 516	26.17 66408	24.63 169	2.00 332	29.79 502	5:25.88
1. Shawn Hennig VMA	5539	12.89 655	5.21 589	8.65 509	1.59 585	56.34 768	20.38 464	26.06 492	2.60 352	35.01 457	5:09.04 668
2. Andrew Kolrusch NSWMA	4736	14.98 324	4.75 477	10.98 659	1.44 449	64.35 474	20.08 488	31.89 633	2.80 408	43.61 605	6:47.06 219
	Points	100m	LJ	SP	HJ	400m	100m H	DT	PV	JT 1500	m
M50-54		12.72	4.97	10.47	1.47	59.11	19.01	22.73	2 50	36.03	5:38.40
1. Peter Murray NSWMA	5567	763	4.97	10.47 623	1.47 544	736	499	333	2.50 371	36.03 504	5.38.40 586
2. Tim McGrath	5507	13.14	5.07	10.60	1.35	63.92	21.34	33.14	3.40	36.37	6:33.79
NSWMA	5308	685	635	632	434	561	311	541	665	510	334
3. Tony Dell		14.47	3.97	6.92	1.26	62.64	22.08	19.30	2.10	24.39	5:12.56
VMA	3968	464	358	373	360	605	260	267	257	298	726
4. Andrew Bell		14.94	4.54	8.18	1.50	71.41	21.26	22.81	2.40	24.02	6:39.61
QMA M55-59	3854	394	496	460	577	331	317	334	342	292	311
1. Greg Simpson VMA	2220	17.25 230	3.10 215	6.40 374	1.17 338	1:28.61 5319	28.83 268	17.80 300	2.10 214	17.86 209	7:28.97
M60-64	LLLU	230	215	571	550	5517	200	500	211	207	
1. John Neale VMA	1324	23.53 0	1.89 30	7.38 438	0.90 170	DNF 0 0	DNF 380	24.18 0 306	NH 0	21.57	DNF
M65-69	4000	45.05	4 40	0.70	4 22	00.00	24.40	22.47	2 40	07 57	0.04.44
1. Peter Kennedy	4998	15.25	4.48	9.73	1.32	89.80	21.48	32.47	2.40	27.57	8:31.61 171
QMA 2 Donnis Aspinall	4924	580 13.87	767 3.83	681 6.57	552 1.11	130 64.95	472 DQ	620 26.41	538 2.10	487 25.29	171 6:07.57
2. Dennis Aspinall VMA	4724	806	3.03 546	6.57 422	345	64.95 774	DQ 0 479	416	2.10 435	701	0.07.37
3. Viddy Jermanicans	3743	15.13	3.79	422 7.93	1.17	81.00	DNF	25.14	435	24.09	7:52.69
QMA	, J, J	597	533	533	404	302	0	450	235	408	281

RESULTS - AMA HEPTATHLON CHAMPIONSHIPS Lakeside Stadium 28 Feb/1 Mar 2015

Place W40-44	Points	80m H	HJ	SP	200m	LJ	JT	800m
1. Vicki Cobby MAWA	3610	14.83 536	1.30 544	8.63 502	30.39 600	4.00 413	21.28 371	2:41.41 644
W45-49 1. Karen Carah VMA	4462	14.75 702	1.45 830	7.44 457	28.92 799	4.37 598	21.96 427	2:48.35 649

FeatPRINTS

RESULTS - MEN - VMA Throws Pentathlon Championship 2015

Age Grp Place	Points	НТ	SP	DT	JT	WT
M45 1 Carroll, Pat 2 Romeo, Fabrizio	2608 1181	22.78m 322 16.90m 207	10.67m 656 7.97m 460	32.71m 653 17.17m 285	35.99m 473 21.33m 229	9.35m 504 FOUL 0
M50 1 Coumaros, Peter2 Wrzuszczak, Peter3 Dell, Tony	2700 2433 1283	31.56m 471 31.03m 460 17.02m 195	10.29m 610 9.58m 559 6.50m 343	33.23m 543 31.67m 511 17.72m 237	33.20m 453 25.96m 326 19.52m 215	12.43m 623 11.67m 577 6.79m 293
 M55 1 Olsson, Paul 2 Peska, Stan 3 Robinson, Phil 4 Cauchi, Mark 	2917 2898 2631 2192	38.41m 684 26.78m 434 25.16m 400 23.47m 364	10.16m 661 11.99m 804 10.50m 688 7.70m 472	26.63m 456 31.53m 564 29.25m 513 24.88m 418	29.98m 444 34.32m 528 27.56m 397 33.92m 521	12.38m 672 10.75m 568 11.77m 633 8.36m 417
M60 1 Riddoch, Clyde2 Curtain, Phillip3 Neale, John	2479 2314 2117	26.53m 426 21.78m 326 24.56m 385	8.28m 505 9.51m 599 7.97m 482	32.20m 548 27.87m 457 28.93m 479	30.26m 483 32.56m 530 21.24m 300	10.71m 517 8.73m 402 9.92m 471
M65 1 Young, Peter 2 Connell, Robert	2842 2556	26.82m 501 30.76m 595	10.81m 771 8.20m 555	29.19m 543 24.17m 428	28.56m 509 22.10m 363	10.03m 518 11.56m 615
M70 1 Rose, Graeme2 Wookey, David3 Tonelli, Didimo	3829 2369 2104	41.36m 844 24.59m 442 25.83m 472	11.05m 738 8.13m 510 9.64m 627	30.50m 644 19.31m 361 24.12m 481	34.19m 699 25.38m 480 27.15m 524	15.73m 904 10.70m 576 FOUL 0
M75 1 Christodoulou, George	1923	18.88m 369	6.39m 422	18.40m 394	15.50m 290	8.09m 448
M80 1 Staecker, Harry	2117	20.57m 486	6.97m 515	15.54m 378	15.71m 340	6.93m 398
M85 1 Clark, Russell 2 Davy, Jim	2132 1942	17.00m 476 17.43m 491	5.79m 471 5.12m 404	12.96m 372 13.90m 408	10.79m 247 9.61m 208	8.32m 566 6.66m 431

RESULTS - WOMEN - VMA Throws Pentathlon Championship 2015

Age Grp Place		Points	НТ	SP	DT	JT WT
W40 1 Sangster, Catherine2 Gillick, Melissa	1310 1160	13.09m 184 14.19m 211	6.00m 313 5.37m 269	15.73m 234 9.57m 115	17.53m 291 13.34m 202	5.57m 288 6.63m 363
W45 1 Pfanner, Judy	2947	25.13m 535	9.24m 597	31.68m 619	28.02m 571	9.38m 625
 W50 1 Buttigieg, Linda 2 Scholtz, Jenny 3 Charles, Vicki 	3385 2137 2070	43.08m 1051 26.16m 571 22.54m 470	9.03m 620 7.44m 488 6.60m 420	23.86m 487 15.40m 282 20.68m 409	21.69m 448 16.95m 331 16.12m 311	12.39m 779 8.08m 465 8.01m 460
4 Dell, Christine	1677	19.06m 374	7.13m 463	14.14m 252	12.05m 212	6.83m 376
W55 1 Bridle, Chris	2504	31.34m 795	7.46m 544	18.33m 395	18.96m 428	5.82m 342
W60 1 Schultz, Chris2 McIntosh, Jane	3424 2336	29.75m 836 19.55m 493	9.16m 777 6.90m 553	25.61m 671 17.70m 430	16.93m 425 16.13m 401	11.25m 715 7.81m 459
W65 1 Learmont, Bev2 Mussett, Lorraine	2115 1935	17.71m 497 18.50m 526	5.76m 501 5.66m 490	14.72m 395 13.26m 346	12.90m 353 9.17m 227	6.00m 369 5.71m 346
W70 1 Dundas, Rhondda2 Rose, Astrid	3808 2941	29.31m 1070 25.16m 892	7.98m 848 5.50m 543	19.15m 641 13.19m 408	12.38m 401 13.92m 462	10.74m 848 8.41m 636
W75 1 Hugo, Bev	2576	18.33m 594	5.89m 581	15.25m 516	10.97m 382	7.29m 503
W80 1 Worrell, Val 2 Baarslag-Leb, Tina	3841 2326	25.77m 1060 12.59m 433	7.22m 859 5.98m 688	15.59m 641 9.31m 341	11.12m 480 7.42m 291	9.72m 801 7.34m 573

FSSTPRINTS

SHOULD WE BE ANTI, ANTI INFLAMMATORIES ? AN ARTICLE BY RUSS DICKENSON

Last time I asked my Doctor for a prescription for Voltaren he said "I don't like prescribing them anymore". I was a bit surprised because, while you always expect side affects from any medication, I wasn't aware that, other than the possibility of stomach ulcers with prolonged use, there was much to fear with anti-inflams. In fact, as the cartoon suggests, they are almost a staple for "over 40" athletes. What would the Doc prefer me to use ? **Panadol Osteo** was what he suggested. I told him I had had great results with Voltaren (I use a generic one called Fenac) and that I only take them every now and then. For instance, if I have back or knee pain and have a race the next day.

On the other hand, some people I have spoken to in Masters Athletics do use them more regularly and some can't even get out the door to train without them. The other thing that surprised me was that I have been buying ibuprofen from Aldi thinking they were just an alternative to Panadol without knowing that they were also an anti inflammatory. These work well for me and I had been using them more than Voltaren.

So what is the problem with NSAIDs ?

NSAID's work by blocking an enzyme that creates inflammation When this enzyme is partially blocked, the body creates less inflammation. Hopefully, the body also experiences less pain.

In blocking this enzyme the NSAID's can alter the clotting function of the blood and this *can* result in a stroke or a heart attack. Different studies suggest different outcomes but some say some NSAID's when used regularly can increase the chances of stroke or heart attack by 19%.

It appears that some NSAID's are more likely to do so than others, so if you haven't spoken to your doctor recently about these drugs and are just buying them without prescription it may be worth seeing your GP.



Non-steroidal anti-inflammatory drugs (NSAIDs) are commonly used to manage the pain and inflammation (swelling and redness) associated with some types of arthritis (such as rheumatoid arthritis) and other musculoskeletal disorders. Some commonly used NSAIDs include aspirin (in brands like Disprin), ibuprofen (such as Nurofen), naproxen (such as Naprosyn), diclofenac (such as Voltaren) and celecoxib (such as Celebrex).





VICTORIAN MASTERS ATHLETICS INC.

ANNUAL GENERAL MEETING SUNDAY 19 APRIL 2015 - 1:00 pm



Notice is hereby given that the 43rd Annual General Meeting of Victorian Masters Athletics Inc. will be held at the Packer Park Pavilion, 120 Leila Road, Carnegie, on Sunday 19 April 2015 commencing at 1:00 pm.

Note: Venue is same as last year.

AGENDA

- 1 Confirm minutes of last preceding AGM and of any general meeting held since that meeting.
- 2 Presentation and receipt of the Annual Report and audited financial statement.
- 3 Receive and consider the statement by the Association in accordance with S30(3) of the act.
- 4 Ballot for the election of officers of the Association and the ordinary members of the Committee.
- 5 Declaration of the result of the election ballot of (named) Executive positions of the Committee.
- 6 Declaration of the result of the election ballot of members of the General Committee
- 7 Declaration of the result of the election of other Executive positions of the Committee.
- 8 Election of auditor(s).
- 9 Election of Life Members.
- 10 Presentations of special awards, trophies etc.
- 11 Other general business of which notice has been duly given.

NOMINATION OF CANDIDATES

VICTORIAN MASTERS ATHLETICS INC.

Clause 21 of the Constitution states that nominations of candidates for election as officers of the Association or as ordinary members of the Committee shall be made in writing, signed by two members of the Association and accompanied by the written consent of the candidate and shall be delivered to the Secretary of the association not less than 7 days before the date fixed for the holding of the annual general meeting.



Candidate Name.....

Office (please indicate)

President Vice President Treasurer Secretary Assistant Secretary Club Captain Club Vice Captain Ordinary member of Committee

Any of the above

Proposer: Name.....

Signature.....Date.....

Seconder: Name.....

Signature.....Date.....

Consent of Candidate :	I consent to the above nomination

Name.....

Signature.....Date.....



YOU

can nominate

for the Committee.

We would welcome

some new

Committee Members

Please Note : In accordance with WMA's recent change in world record requirements, AMA now requires photo finish data for track events from 60m to 800m if seeking an Australian record. WMA requires a "Zero Test Image" for all world record claims where photo finish has been used

NEW RECORDS REPORT

Pending World Record:

W70	Marathon	Lavinia Petrie	Vic	3:38:53	100.9%	22-2-15	Wangaratta
Austra	Australian Records:						
W35 M50 M45	56lb Throw Triple Jump Pole Vault	Byrony Glass Nick Hodgson Rob Hill	WA Vic Qld	5.40m 13.11m 4.50m	88.2% 86.4%	20-1-15 24-1-15 24-1-15	Perth Bendigo SAF Nathan
W35 M35	Triple Jump 1500m	Melissa Foster Scott Tamblin	WA WA	11.59m 3:51.01	81.1% 90.3%	30-1-15 30-1-15	Perth Perth
W75	Weight Throw	Helen Searle	Qld	13.23m	106.4%	31-1-15	SAF Nathan
W30	100m Hurdles	Eliana Seymour	Qld	14.07s	86.8%	31-1-15	SAF Nathan
W35	200m	Wendy Seegers	WA	24.79s	88.9%	6-2-15	Perth
M30	200m	Adam Farlow	ACT	21.67s	89.2 %	7-2-15	AIS ACT
W30	100m Hurdles	Eliana Seymour	Qld	14.05s 9.28s	86.9% 99.7%	7-2-15 7-2-15	AIS ACT
W65 W65	60m 100m	Evelyn Peake Evelyn Peake	SA SA	9.28s 14.75s	99.7% 96.2%	7-2-15 7-2-15	Adelaide Adelaide
W65	400m	Evelyn Peake	SA	1:10.23	90.2% 94.9%	11-2-15	Adelaide
W35	4x1500m Relay	•	SA	21:58	- 74.7/0	11-2-15	Adelaide
1135	4x1500m Actuy	Elizabeth Slattery		21.50		11 2 15	Adetaide
		Lisa Davis	SA				
		Sarah Dawson	SA				
W75	Shot Put	Helen Searle	Qld	10.40m	112.5%	12-2-15	SAF Nathan
W75	Throws Pent	Helen Searle	Qld	4637pts	-	12-2-15	SAF Nathan
M35	Mile Run	Scott Tamblin	WA	4:11.78	90.3%	14-2-15	Perth
W35	100m	Wendy Seegers	WA	12.17s	88.1%	14-2-15	Perth
M30	400m	Adam Farlow	ACT	47.63s	90.7 %	21-2-15	AIS ACT
W75	3000m	Lorraine Lopes	WA	14:40.2	98. 1%	24-2-15	Perth
W65	Pentathlon	Evelyn Peake	SA	3415pts	-	25-2-15	Adelaide
W70	Pentathlon	Anne Lang	SA	3089pts	-	25-2-15	Adelaide
W35	60m	Wendy Seegers	WA	7.63s	91.8%	27-2-15	Perth
M35	3000m	Scott Tamblin	WA	8:36.8	87.0%	27-2-15	Perth
M45	Decathlon	Justin Hanrahan	Vic	7216pts	-	1-3-15	Albert Park
W75	10k	Lorraine Lopes	WA	51:31.8	98.8 %	5-3-15	Perth
W65	Triple Jump	Margaret Taylor		8.65m	92.6%	5-3-15	AIS ACT
W70 M90	Throws Pent 100m	Mary Thomas Jim Sinclair	NSW Vic	4405pts 18.63s	- 91.3%	7-3-15 14-3-15	Campbelltown Doncaster
M90 M90	400m	Jim Sinclair	Vic	1:56.71	91.3% 84.8%	14-3-15	Doncaster
M90	200m	Jim Sinclair	Vic	43.12s	95.1%	15-3-15	Doncaster
M85	Triple Jump	Leo Coffey	Vic	7.00m	87.0%	15-3-15	Doncaster
M50	Pole Vault	Chris Boylen	Vic	3.75m	77.2%	15-3-15	Doncaster
W65	100m	Evelyn Peake	SA	14.66s	96.8%	18-3-15	Adelaide
W65	200m	Evelyn Peake	SA	30.87s	96.3%	18-3-15	Adelaide
W80	Hammer	Val Worrell		25.77m	91.2%	22-3-15	Murrumbeena
W80	Heavy Hammer	· Val Worrell	VIC	9.72m	93.4%	22-3-15	Murrumbeena
W60	Throws Pent	Chris Schultz	Vic	3424pts	-	22-3-15	Murrumbeena
Victorian Records:							
M50	Pole Vault	Chris Boylon		3.60m	75.2%	7-2-15	Albert Park
M50 M55	3000m	Chris Boylen Steven Quirk		9:45.41	75.2% 89.5%	17-1-15	Aberfeldie
W70	Hammer	Rhondda Dundas		29.59m	75.2%	22-2-15	Murrumbeena
,,,,	пантнет			£7.37111	I J.L/0		manumbeena

F

CLYDE'S New Record Report

FeatPRINTS

			0.00		00 0 /F	
W70	Shot Put	Rhondda Dundas	8.23m	77.2%	22-2-15	Murrumbeena
W45	High Jump	Karen Carah	1.45m	74.0%	28-2-15	Albert Park
M80	80m Hurdles	Brian Greaves	21.79s	68.8 %	14-3-15	Doncaster
W40	80m Hurdles	Gaelyne Kenshole	13.30s	87.4%	14-3-15	Doncaster
W65	2k Steeple	Heather Carr	11:15.37	79.2 %	14-3-15	Doncaster
M80	Long Jump	Brian Greaves	3.39m	77.7%	14-3-15	Doncaster
M85	Long Jump	Leo Coffey	3.00m	79.0%	14-3-15	Doncaster
M50	Long Jump	Nick Hodgson	6.03m	84.6%	14-3-15	Doncaster
W75	Javelin	Jennifer Deravin	17.14m	60.5%	14-3-15	Doncaster
W80	Javelin	Val Worrell	13.96m	58.5 %	14-3-15	Doncaster
W70	Hammer	Rhondda Dundas	29.72m	75.5%	14-3-15	Doncaster
W80	Hammer	Val Worrell	25.39m	89.8 %	14-3-15	Doncaster
M85	60m	Leo Coffey	10.78s	89.1 %	15-3-15	Doncaster
M75	60m	Graeme Noden	9.50s(=)	90.0%	15-3-15	Doncaster
M60	60m	Paul Turner	8.02s	97.1 %	15-3-15	Doncaster
W80	Discus	Val Worrell	17.81m	55.8 %	15-3-15	Doncaster
W80	Shot Put	Val Worrell	7.00m	89.3%	15-3-15	Doncaster
W80	Heavy Hammer	· Val Worrell	9.04m	90.3%	15-3-15	Doncaster
M75	Pole Vault	Rob Barclay	2.40m	77.4%	15-3-15	Doncaster
W80	Shot Put	Val Worrell	7.22m	92.1 %	22-3-15	Murrumbeena
W70	Throws Pent	Rhondda Dundas	3808pts	-	22-3-15	Murrumbeena
W80	Throws Pent	Val Worrell	3841pts	-	22-3-15	Murrumbeena

Clyde Riddoch

VMA Records Officer

14 Joan Street, Sunshine West Vic 3020

Telephone 03 9363 2515 (H), Mobile 0439 902 907, Email: clyderiddoch@msn.com

Race walking is trialling a new rule which will allow judges to "pull" walkers from the race and serve a time penalty if they are infringing on the rules.

What a wacky suggestion. As if the sport isn't already controversial enough. Anyhow, here's mt take on it.....





Victorian Masters Athletics Inc. - Venue Managers

Venue	Manager	Address	Phone
Aberfeldie	Doug Stokes	stokedw@yahoo.com.au	0447595170
Casey	Paul Olsson	olssonpf@bigpond.net.au	0408 340 151
Coburg	Neville Wilson	11 Prospect Road, Rosanna 3084 nlw@melbpc.org.au	9459 7827
Collingwood	Helen Brown Heather Johnstone John Pocock	helenrbrown@bigpond.com johnno88@tpg.com.au pocockjr@bigpond.com	0419 363 905 0412 353 696 0412 077 223
Croydon	Pam Tindal	9 Yallambee Way, Croydon martynti@bigpond.net.au	9723 3271 0416 006 583
	Karen Archer	quinarcher@aapt.net.au	0414 701 772
Doncaster	Greg Champion Ange Champion	champs@gregchampion.com.au ange.champion@yahoo.com	9439 7460
East Burwood	Peter Dodgshun	18 Cresswell Cres, Mitcham 3132	0419 872 130
	Gerald Burke	peterdodgshun@optusnet.com.au 1 Sartre Ct, Glen Waverley 3150 geraldburke@optushome.com.au	0408 315 471
	Jack Fredrickson	38 Romoly Drive Forest Hill 3131	9802 6926
Frankston	Frances Halton	rfhalton@alphalink.com.au	9786 9628 0405 474 472
	Graham Kilfoyle		0421 707 788
Geelong	Alan Jenkins	171 Hope Street, Geelong West ajenkins@dow.com	5221 7468 0419 314 568
Glen Eira	Andrew Edwards	33 Chapel Road Moorabbin Vic 3189	9555 4226
	Judy Wines	Leedsfan2@optusnet.com judywines@bigpond.com	9885 4904
Knox	Lavinia Petrie	12 Jeannette Maree Court, Kilsyth 3137 ljpetrie@alphalink.com.au	9728 3929
	Tracey Carpenter	traceycarpenter@y7mail.com	0407 093 132
Mentone	Ashley Page	14/102B Country Club Drive, Safety Beach Vic 3936 apa16161@bigpond.net.au	0448 866 025
Southern Peninsula	Meredith Radford Alan Radford	31 Muirfield Avenue Fingal 3939 radfordguns@sctelco.net.au	5988 6221
	John Sutton	15 Roblyn Crescent, Tootgarook 3941 jsutton2@optusnet.com.au	5985 9017
	Greg Lovejoy		5982 0449
Springvale/	Alan Bennie	75 Bertrand Avenue, Mulgrave 3170	9547 2978
Noble Park	Anthony Doran	alanbennie@optushome.com.au anthonyjdoran@y7mail.com	9547 7320
Throwers	Graeme Rose	71 Union Road, Surrey Hills 3127 grarose@yahoo.com	9836 2350
	Ken Priestley	knjoy@bigpond.net.au	0417 134 601

Victorian Masters Athletics Inc.

Venues

ABERFELDIE Athletic Track	Aberfeldie Park, Corio Street, Moonee Ponds Wednesday nights, 7 - 9pm	Melway 28 D6
CASEY	160 Berwick - Cranbourne Rd, Cranbourne East Monday nights, 7-9pm	Melway134 E8
COBURG Athletic Track	Harold Stevens Athletic Field, Outlook Road, Coburg Thursday nights, 7 - 9pm	Melway 18 A9
COLLINGWOOD Athletic Track	George Knott Reserve, Heidelberg Road, Clifton Hill Tuesday nights, 7 - 9pm	Melway 30 F12
CROYDON Athletic Track	Behind Arndale Shopping Centre, Mt.Dandenong Road, Croydon Tuesday nights, 7 - 9pm	Melway 50 K5
DONCASTER Athletic Track	Rieschieks Reserve, George Street, East Doncaster Monday nights, 7.30pm	Melway 33 J11
EAST BURWOOD Athletic Track	Burwood Road, opp. Mahoneys Road, behind basketball stadium Thursday nights, 7 - 9pm	Melway 62 C7
FRANKSTON Athletic Track	Ballam Park, Bananee Terrace, Frankston Thursday nights, 7 - 9pm	Melway 103 B4
GEELONG Athletic Track	Landy Field, off Barwon Terrace, Geelong Wednesday nights, 6 - 8pm	Melway 228 C7
GLEN EIRA Athletic Track	Duncan McKinnon Reserve, cnr North Road & Murrumbeena Road Tuesday nights, track events, 7 - 9pm. Sunday, field events	Melway 68 K9
KNOX Athletic Track	Bunjil Way, off Ferntree Gully Road, Scoresby Wednesday nights, 7 - 9pm	Melway 73 D7
MENTONE Athletic Track	Dolamore Reserve, cnr First Street & Queen Street, Mentone Wednesday nights, 7 - 9pm	Melway 87 B6
SPRINGVALE/NOBLE PARK	Ross Reserve, Memorial Drive, off Corrigan Road, Springvale Wednesday nights, 7 - 9pm	Melway 80 E12
SOUTHERN PENINSULA Athletic Track	Truemans Road, Tootgarook (off Nepean Hwy), Wednesday nights, from 6 pm in daylight saving Fortnightly in winter on Sunday at 9:00	•

F

Victorian Masters Athletics Inc.

President	Russ Oakley	9720 8835	12 Danielle Crescent, Heathmont 3135 oakanru@bigpond.com
Vice President	Tony Bradford	9749 2248	6 Merrett Ave., Hoppers Crossing 3029 anthonybradford@bigpond.com
Secretary	Phil Urquhart	9572-0805 0419357823	21 Holywood Grove, Carnegie runphil@bigpond.com
Asst Secretary	Chris Murphy	9547 6324	32 Hilton Avenue, Springvale 3171 czm@stbedes.catholic edu.au
Treasurer	Andrew Edwards	95554226	33 Chapel Road Moorabbin Vic 3189 Leedsfan2@optusnet.com
Club Captain	Lavinia Petrie	9728 3929	12 Jeanette Marie Court Kilsyth 3137 ljpetrie@alphalink.com.au
Committee	Graeme Rose	9836 2350	71 Union Road, Surrey Hills 3127 grarose@yahoo.com
	Andrew Edwards	95554226	33 Chapel Road Moorabbin Vic 3189 Leedsfan2@optusnet.com
	Shane Draper		c/o Aberfeldie Venue
Past President	Rob Waters	9318 3802	5 Bellevue Court, Maribyrnong 3032
Hon. Auditor	David McConnell	9849 0680	36 Shannon Street, Box Hill North davidmcconnell@optusnet.com.au
VMA Team in AV	David Sheehan	95681061 0448 213200	PO Box 539, Gembrook 3783 midget32@hotmail.com
Webmaster	Ralph Bennett		vicvets@yahoo.com.au
Uniforms	Ewen Wilson	9529 5260	11 Cyril Street, Windsor 3181
		0423 424185	ewen.wilson@optusnet.com.au
Subscriptions	Astrid Rose	9836-2350	grarose@yahoo.com
Records Officer	Clyde Riddoch	9363 2515	14 Joan Street, Sunshine West 3020 clyderiddoch@msn.com
Footprints Editor	Russ Dickenson	9870 8103 0418333569	4 Braewood Ave., Ringwood East 3135 dicko@iinet.net.au
Around The Ground	ls Judy & Ken Walters	9753 5661	7 Waters Ave. U. F. Gully 3156 jandkwalters@bigpond.com
Throwers' Group	Graeme Rose	9836 2350	grarose@yahoo.com
Mailing Officer	Russ Dickenson	9870 8103 0418333569	4 Braewood Ave., Ringwood East 3135 dicko@iinet.net.au